



NA61/SHINE: Status, Results and Plans

(report to the proposal SPSC-P-330: SPSC-SR-145)

(October 2013 – October 2014)

K. Grebieszkow * for the NA61/SHINE Collaboration

Warsaw University of Technology

NA61/SHINE (SPS Heavy Ion and Neutrino Experiment)

NA61/SHINE physics program



Strong interactions program - spectra, fluctuations, correlations

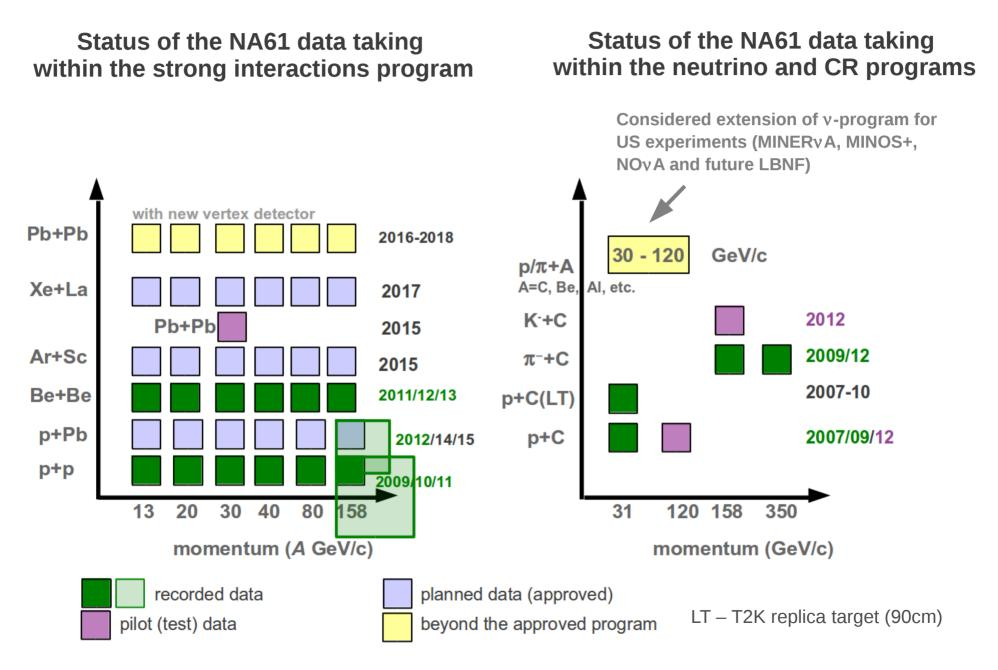
- search for the **critical point** of strongly interacting matter
- study of the properties of the onset of deconfinement
- Study high p_ particles (energy dependence of nuclear modif. factor)
- Neutrino and cosmic-ray physics programs
 - precision data on hadron production (spectra)
 - reference measurements of p+C interactions for the T2K experiment for computing initial neutrino fluxes at J-PARC
 - reference measurements of p+C, p+p, π+C, and K+C interactions for cosmic-ray physics (Pierre-Auger and KASCADE experiments) for improving air shower simulations

Planned extensions beyond the approved program

- measurements of Pb+Pb collisions for the strong interactions program (+ open charm and multi-strange particles, high p_T spectra)
- measurements for the Fermilab neutrino program

Status of data taking

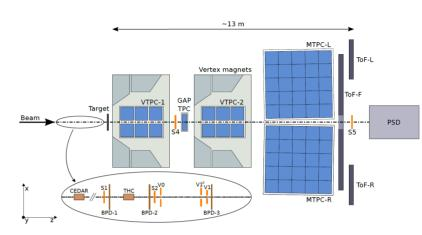




Facility modifications



- Two completed modifications:
 - Projectile Spectator Detector upgrade (monitoring, cooling, slow control systems)
 - ToF-L/R upgrade (ToF-L/R High Voltage distribution system)
- Extension of the TPC drift velocity system will be ready for the 2014 data taking



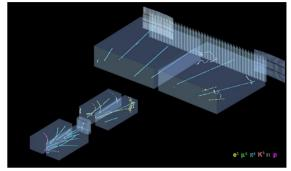
- Following upgrades are planned to be finished in 2015:
 - upgrade and maintenance of the super-conducting magnets
 - DRS-based read-out upgrade
- R&D work on three new detectors has started:
 - new beam detectors for primary ion beams (S1, S2 counters, new BPDs)
 - Forward TPCs (to close gap between MTPCs; motivated by the Fermilab neutrino program)
 - Vertex Detector (dedicated to open charm and multi-strange hyperon measurements)
- Radiation shielding of the H2 beam line is well advanced and will be finished in January 2015 before data taking with primary Ar beams
- Performed upgrade and maintenance of the super-conducting magnets (CERN TE department) should assure their stable operation until the end of data taking with primary Ar beams (after that the exchange of vacuum pumps will take place)

Software and calibration modifications




- Event reconstruction parts of the "legacy" reconstruction chain has been ported into SHINE
- Full validation of the new reconstruction chain within SHINE against "legacy" was demonstrated

 π + C at 158 GeV/c, GEANT4



- Decision was made to start full data production using the new software framework and to phase out "legacy" for production as soon as possible
- Detector description part of the software was fully implemented in the SHINE framework and the important detector parameters in the legacy modules within SHINE are derived from the SHINE Detector
- New calibration framework was introduced in SHINE, for processing of the recorded physics data stream in order to calculate the event data dependent calibration coefficients such as alignment and drift velocity parameters
- Deployment of the "legacy" reconstruction chain under CERNVM and CERN OpenStack infrastructure was finished and validated against LxBatch productions

New results for strong interactions physics

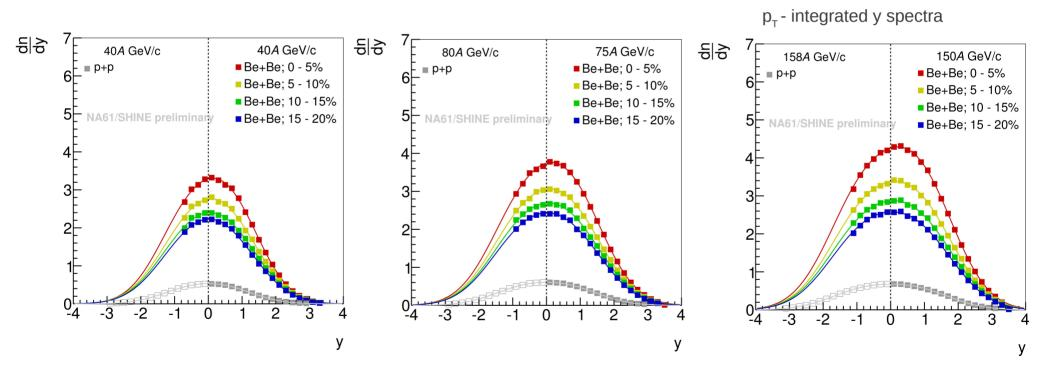


- New results from ⁷Be+⁹Be collisions
 - π^{-} spectra in ⁷Be+⁹Be (from h⁻ method)
 - p_{τ} fluctuations in ⁷Be+⁹Be
- New results from p+p collisions
 - π , K, p spectra in p+p (from tof-dE/dx analysis)
 - A spectra in p+p at 158 GeV/c (see back-up slides)
 - Correlations in $\Delta \eta$, $\Delta \phi$ in p+p
 - Fluctuations of charged pions in p+p (see back-up slides)

π^{-} spectra in ⁷Be+⁹Be



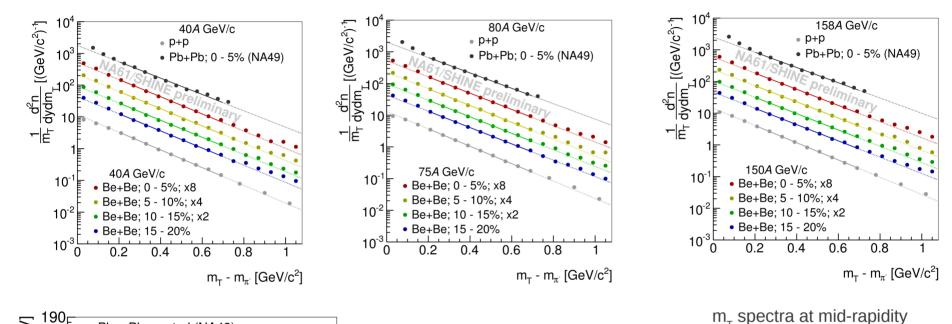
- Since the last Status Report: spectra extended below mid-rapidity
- This allows to establish the asymmetry of the rapidity spectrum (double Gaussian functions fitted with the same widths but different amplitudes) and calculate 4π pion multiplicity
- 4π pion multiplicities can be then used to obtain **kink** plot $\langle \pi \rangle / \langle N_w \rangle$ vs energy (F) (one of the signals of the onset of deconfinement)

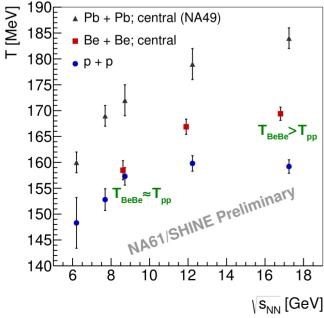


- Asymmetric shapes due to:
 - Asymmetry of colliding system (7Be beam on 9Be target) enhances backward rapidity
 - Centrality selection based on forward energy only enhances forward rapidity

π^- spectra in ⁷Be+⁹Be







$$\frac{d^2 n}{dy \, dm_T} = A \, m_T \exp\left(\frac{-m_T}{T}\right)$$
$$0.2 < m_T - m_\pi < 0.7 \quad \text{GeV/c}^2$$

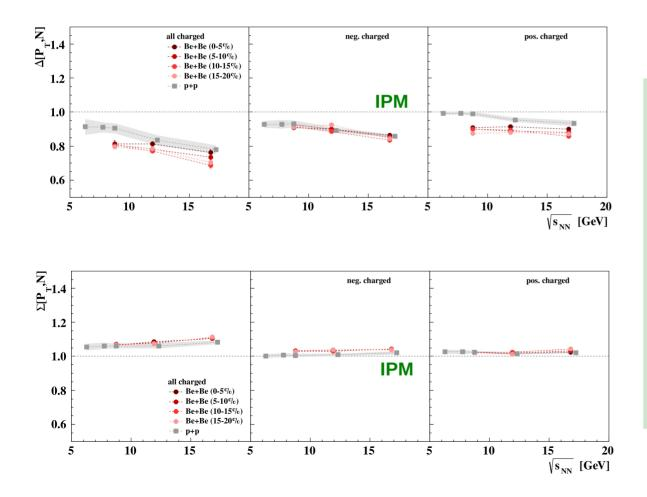
T at 150A GeV/c is significantly larger in Be+Be than in p+p \rightarrow possible evidence of transverse collective flow in Be+Be collisions at higher SPS energies. Beryllium looks "heavy" at 150A GeV/c

p_{T} fluctuations in ⁷Be+⁹Be



Search for the critical point (CP) of strongly interacting matter

- Strongly intensive measures Δ and Σ PRC 88, 024907 (2013); in Grand Canonical Ensemble they do not depend on volume and volume fluctuations
- No fluctuations $\rightarrow \Delta = \Sigma = 0$; Independent Particle Model (IMP) $\rightarrow \Delta = \Sigma = 1$



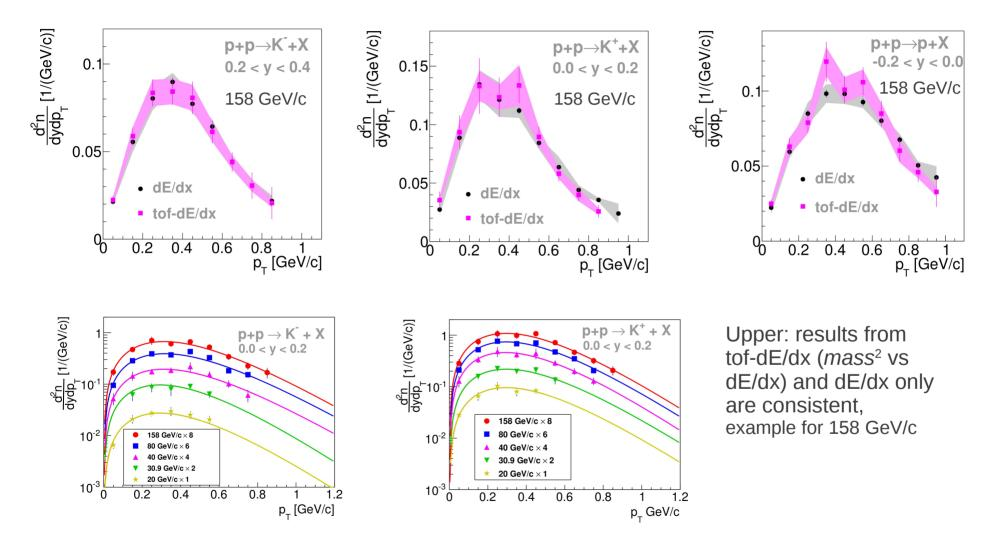
$$P_T = \sum_{i=1}^N p_{T,i}$$

 No sign of any anomaly that can be attributed to CP (both in p+p and Be+Be)

 Σ[P_T, N] shows fluctuations slightly <u>above</u> IPM and Δ[P_T, N] <u>below</u> IPM.
 Possible explanations:
 Bose-Einstein statistics PLB 730, 70 (2014); PRC 88, 024907 (2013); PLB 439, 6 (1998); PLB 465, 8 (1999)
 P_T/N versus N correlation in p+p PRC 89, 034903 (2014)

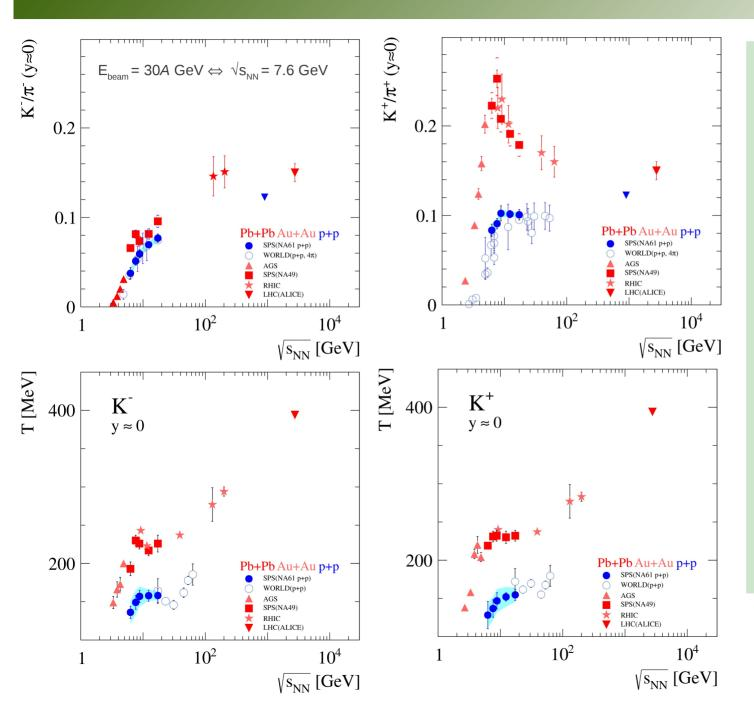
π , K, p spectra in p+p





Results from tof-dE/dx allow to obtain **mid-rapidity spectra of kaons**, which are then used for **horn** and **kink** plots

Properties of the onset of deconfinement



For Pb+Pb sharp peak
 (horn) in K⁺/π⁺ ratio due
 to onset of deconf. (OD)
 (APPB 30, 2705 (1999))

NA61

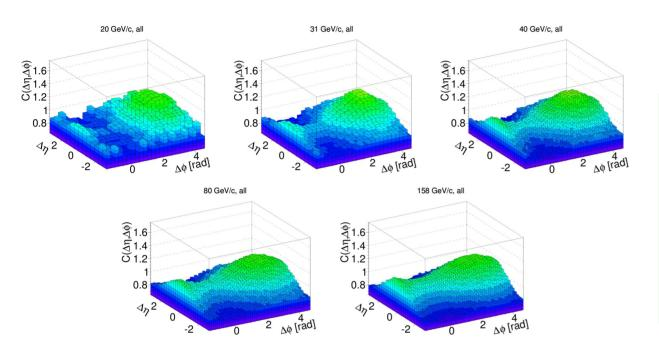
• For Pb+Pb plateau (**step**) in the inverse slope parameter (T) of m_{T} spectra due to OD (constant T and p in mixed phase)

• Even in p+p the energy dependence of K^+/π^+ and T exhibits rapid changes in the SPS energy range, but:

 The structures (horn, step) are significantly reduced / modified when compared to Pb+Pb

Correlations in $\Delta\eta$, $\Delta\phi$ in p+p

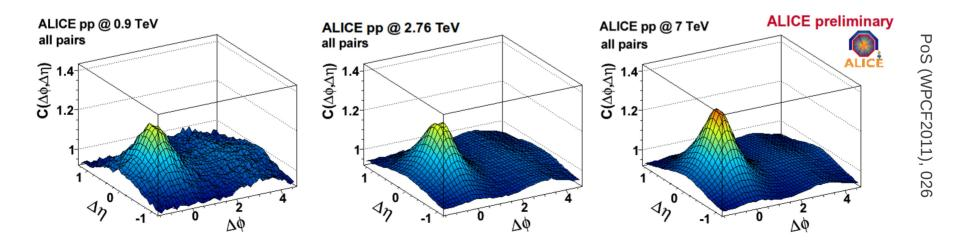





Pairs of **all charged particles** - comparison with ALICE

• NA61: maximum at $(\Delta \eta, \Delta \phi) =$ (0, π) probably due to resonance decays and momentum conservation

• NA61 results show stronger enhancement in $\Delta \phi \approx \pi$ and no "jet peak" at $\Delta \phi \approx 0$



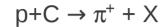
New results for neutrino physics

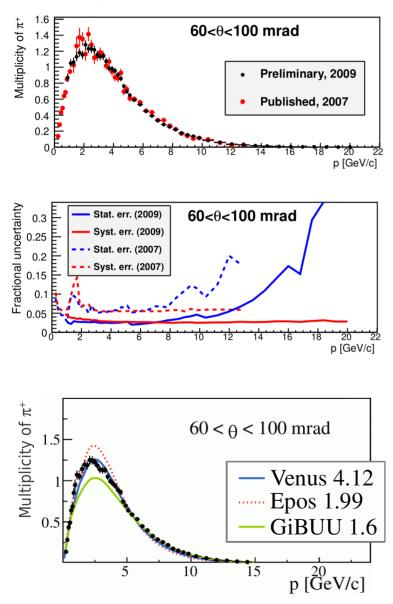


- New results on p+C interactions at 31 GeVc (σ_{inel} , σ_{prod} , π^+ , π^- , K⁺, K⁻, p, K⁰_S, A; some of not shown are in back-up)
- New results on p+(T2K replica target) collisions at 31 GeVc (charged pions)

Results on p+C at 31 GeV/c







Progress on 2009 p+C at 31GeV/c "thin-target" analysis:

- Analysis of statistic and systematic uncertainties has been finished
- Improvement by a factor 2-3 in precision due to
 - Larger statistics (by a factor 10)
 - Larger acceptance (ToF detector)
 - Better understanding of systematics
- Results of tof-dE/dx analysis for charged hadrons have been released (p>1GeV/c); the rest of the phase space will come soon
- Analysis of K_{s}^{0} and Λ is completed (see back-up slides)
- Publication of 2009 results is in preparation
- 2009 results are currently being used for improved prediction of the neutrino beam in the T2K experiment

Results on p+(T2K replica target) at 31 GeV/c



- Preliminary measurements of fully-corrected charged pion yields (2009) from the surface of the T2K replica target ("long target", 90cm)
- Analysis technique based on combined tof-dE/dx approach

$$\xrightarrow{p}$$

$$Z1$$

$$Z2$$

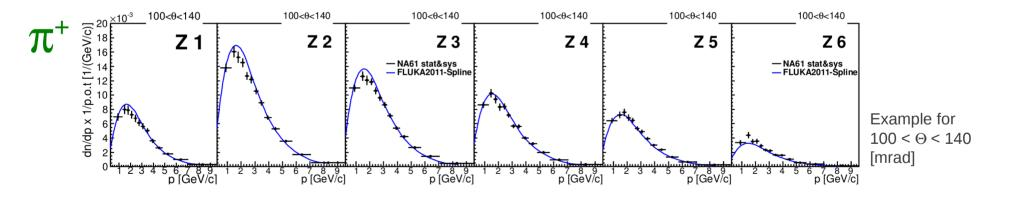
$$Z3$$

$$Z4$$

$$Z5$$

$$Z6$$

Z binning along the target surface, five bins of 18 cm for the target surface plus a sixth bin for the downstream face of the target



- Correction factors due to limited acceptance, decay of particles in flight, re-interaction of particles with detector material were computed bin-by-bin, based on simulations with FLUKA2011 (used by T2K to simulate hadron production in long target)
- Stat. and sys. uncertainties are added in quadrature

New results for cosmic-ray physics



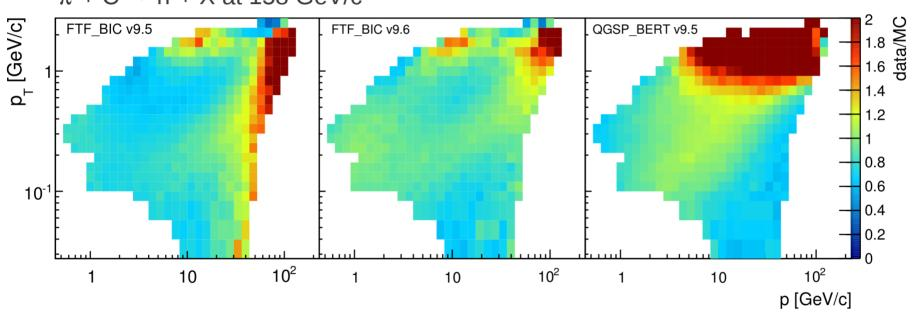
NASA

• Charged and identified hadron spectra in π^-+C at 158 and 350 GeV/c • Resonances in π^-+C at 158 and 350 GeV/c

h[±] spectra in π +C at 158 GeV/c



Release of charged hadron spectra from π^-+C collisions at 158 and 350 GeV/c (2009) was made in 2012. Currently: finalizing these spectra (improving calibration, corrections, etc.)



 π^{-} + C \rightarrow h⁻ + X at 158 GeV/c

Input for validation/tuning of MC generators for simulation of air showers

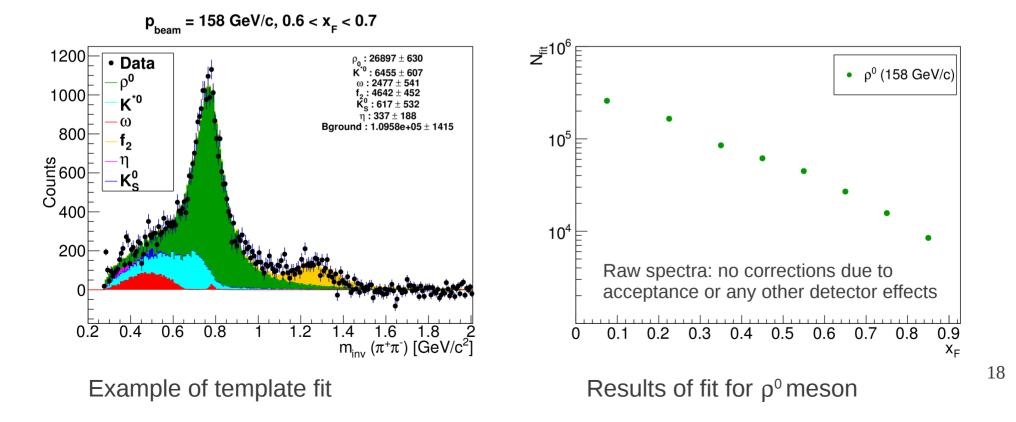
 Now also used to validate physics lists available in GEANT4 (QGSP_BERT physics list does not describe data well; the recent update of FTF_BIC list improved agreement at large p when compared to the previous version)

Resonances in π +C at 158 GeV/c



New method of extracting resonance production by fitting templates

- $m_{inv}(\pi^+\pi^-)$ distributions in x_f bins
- Using complete simulation and rec. chain of NA61, individual templates of $m_{inv}(\pi^+\pi^-)$ distribution of each generated meson resonance (ρ^0 , ω , K^{0*}, f₂) are computed
- These templates are then used to fit $m_{inv}(\pi^+\pi^-)$ distributions
- Charge mixing method used to estimate background



Data-taking schedule within the approved program

Beam	Beam	Target	05	Year	Days	Physics
Primary	Secondary		(A GeV)			
р			400			
	р	Pb	158	2014	30 days	CP, OD
Ar		Sc	13, 19, 30, 40, 75, 150	2015	6×8 days	CP, OD
р			400			
	р	Pb	13, 19, 30, 40, 75	2015	5×8 days	CP, OD
Xe		La	13, 19, 30, 40, 75, 150	2017	6×8 days	CP, OD

CP – Critical Point, OD – Onset of Deconfinement

Plans to extend NA61/SHINE physics program

- Measurements of hadron production properties in proton and pion interactions on nuclear and replica targets needed for Fermilab neutrino beams → presented in separate document (Addendum to NA61/SHINE proposal: SPSC-P-330-ADD7, see next talk by V. Paolone). Planned 5 weeks of data taking in 2015, to be continued in 2016-17
- Measurements of hadron production properties in Pb+Pb collisions; preparations require 10 days-long test with primary Pb beam in 2015

Publications



Published

- Measurements of Production Properties of K⁰_S mesons and Lambda hyperons in Proton-Carbon Interactions at 31 GeV/c, Phys. Rev. C 89, 025205 (2014) [arXiv:1309.1997]
- Measurement of negatively charged pion spectra in inelastic p+p interactions at p_{lab} = 20, 31, 40, 80 and 158 GeV/c,

Eur. Phys. J. C 74, 2794 (2014) [arXiv:1310.2417]

NA61/SHINE facility at the CERN SPS: beams and detector system, JINST 9, P06005 (2014) [arXiv:1401.4699]

In preparation

- Precise measurements of π[±], K[±], K⁰_s and (anti)proton production in proton– Carbon interactions at 31 GeV/c (in drafting)
- Multiplicity and transverse momentum fluctuations in p+p at 20-158 GeV/c (in drafting)
- First stage of drafting: π[±], K[±], and (anti)proton production in p+p; π⁻ production and centrality determination in Be+Be, Λ production in p+p at 158 GeV/c, chemical fluctuations in p+p, ...

Summary



- Facility modifications: completed (PSD, ToF-L/R) and ongoing (TPC drift velocity system, the super-conducting magnets, DRS-based read-out, new beam detectors, Forward TPCs, Vertex Detector, radiation shielding of the H2 beam line)
- Software modifications: event reconstruction parts of "legacy" rec. chain ported into SHINE, new calibration framework introduced in SHINE, deployment of "legacy" reconstruction chain under CERNVM and CERN OpenStack infrastructure

New results:

- π^{-} spectra and p_{T} fluctuations in ⁷Be+⁹Be at 40A-150A GeV/c
- π^{\pm} , K^{\pm} and (anti)proton spectra in inelastic p+p at 20-158 GeV/c
- Λ spectra in inelastic p+p interactions at 158 GeV/c
- $\Delta\eta\Delta\phi$ correlations, charged pion multiplicity fluct. in p+p at 20-158 GeV/c
- identified hadron spectra in p+C at 31 GeV/c from 2009
- charged pion spectra in p+(T2K replica target) at 31 GeV/c from 2009
- Data taking plan: p+Pb at 158 GeV/c (XI-XII 2014), en. scan of Ar+Sc (II-IV 2015), energy scan of p+Pb (end of 2015), en. scan of Xe+La (2017)
- Plans to extend the NA61/SHINE physics program:
 - p and π interactions on nuclear and replica targets for Fermilab neutrino beams (SPSC-P-330-ADD7). 5 weeks of data taking in 2015, continuation in 2016/17
 - Pb+Pb collisions (including open charm measurement). Test run with primary Pb beam at 30A GeV/c is requested in December 2015



NA49 data on Pb+Pb collisions remain reference for NA61

NA49 continues to provide the heavy nucleus reference and it is therefore necessary to apply physics analysis methods newly developed for NA61 also to the legacy Pb+Pb data

NA49 data and software preservation program is in progress:

- Data summary tapes are being converted to the format of the NA61 analysis framework
- NA49 reconstruction and simulation program chain is maintained in order to allow the computing of the necessary corrections for the new analysis work
- Request to CERN: support of computing at present level (afs, CASTOR, LxBatch), space on EOS system, some assistance for migrating NA49 software to CERNVM system

Publications since October 2013:

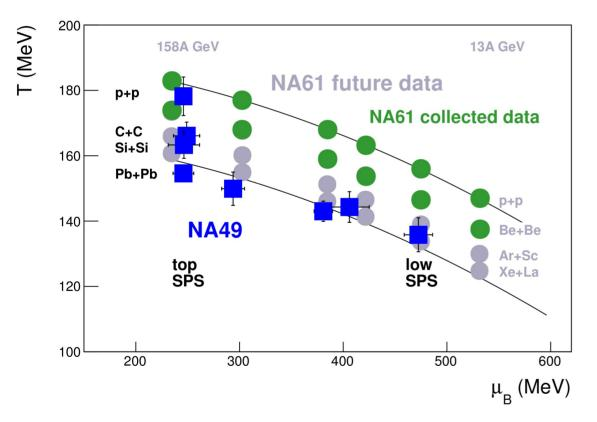
- Phase-space dependence of particle-ratio fluctuations in Pb+Pb collisions from 20A to 158A GeV beam energy, Phys. Rev. C 89, 054902 (2014) [arXiv:1310.3428v1]
- Two submitted papers (see back-up slides)
- 7 ongoing and further analyses (see back-up slides); 3 papers in drafting





The most interesting region of the phase diagram is accessible at the SPS

- Onset of deconfinement at \cong 30A GeV ($\sqrt{s_{NN}}$ =7.6 GeV) PRC 77, 024903 (2008)
- Critical point? Example: $(T^{CP}, \mu_{R}^{CP}) = (162\pm2, 360\pm40) \text{ MeV}$ JHEP 0404, 050 (2004)



Estimated (NA49) and expected (NA61) chemical freeze-out points according to PRC 73, 044905 (2006)

Comprehensive scan in the whole SPS energy range (13A-158A GeV $\Leftrightarrow \sqrt{s_{_{NN}}}=5.1-17.3$ GeV) with light and intermediate mass nuclei

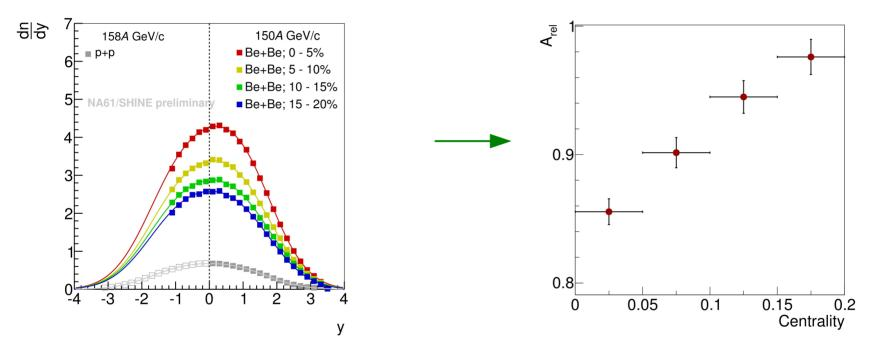
• Search for the critical point Search for a maximum of CP signatures: fluctuations of N, average p_{T} , etc., intermittency, when system freezes out close to CP

Study of the properties of the onset of deconfinement

Search for the onset of horn, kink, step, etc. in collisions of light nuclei



h⁻ **analysis method** – majority of negatively charged particles are π^- mesons. Contribution of other particles is subtracted using models (EPOS1.99). The results are corrected for particles from weak decays (feed-down) and the detector effects using simulations (GEANT3 and EPOS1.99).



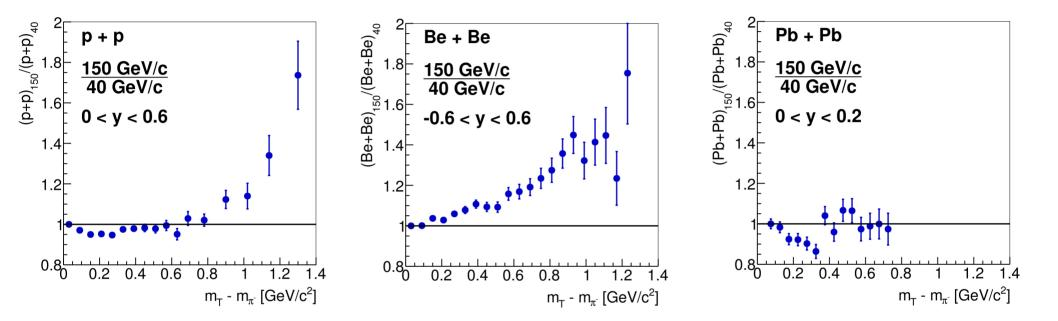
 Fitted: double Gaussian function symmetrically displaced from mid–rapidity (both Gaussians have the same width, but they differ by amplitude)

$$\frac{dn}{dy}(y) = A_o A_{rel} \exp\left(\frac{-(y-y_0)^2}{2\sigma_0}\right) + A_0 \exp\left(\frac{-(y+y_0)^2}{2\sigma_0}\right)$$

Asymmetry (relative ampl. of fitted Gaussians) increases from 0.86 (0-5%) to 0.97 (15-20%)

π^- spectra in ⁷Be+⁹Be





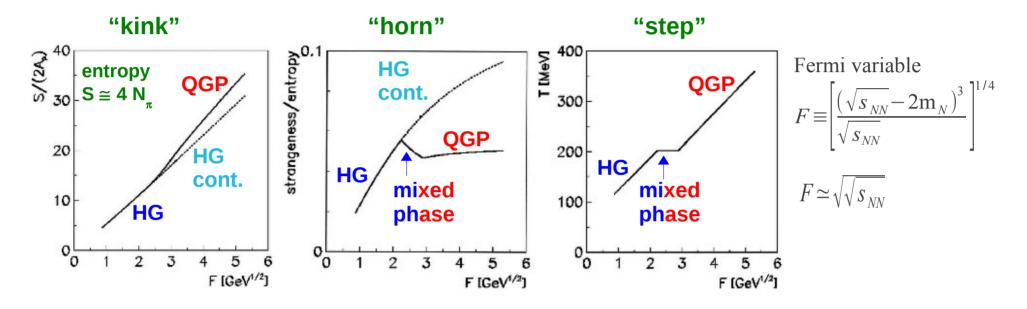
- Enhancement above 1 GeV/c² may be due to energy conservation or jet production threshold
- Enhancement at all values of m_T
 Increase above 1 GeV/c² similar to p+p, but increase below 1 GeV/c² consistent with onset of collective flow in Be+Be collisions at 150A GeV/c
- Flat behavior → presence of radial flow at both energies

Can we estimate the energy threshold for deconfinement precisely ?

(the lowest energy sufficient to create a partonic system)

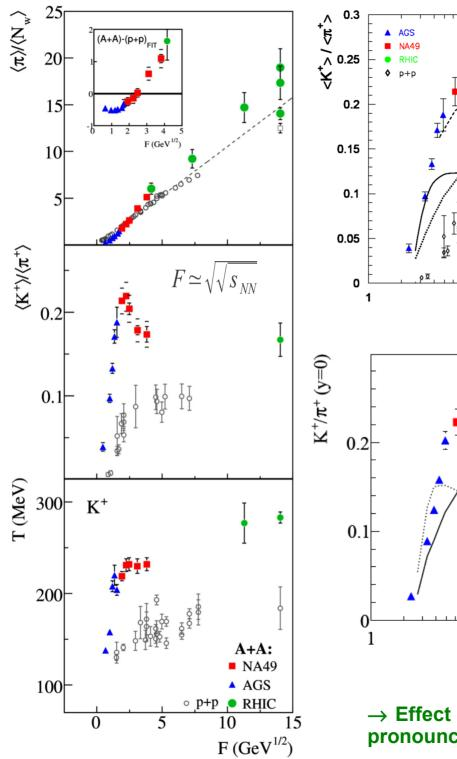
Motivation: Statistical Model of the Early Stage (SMES)

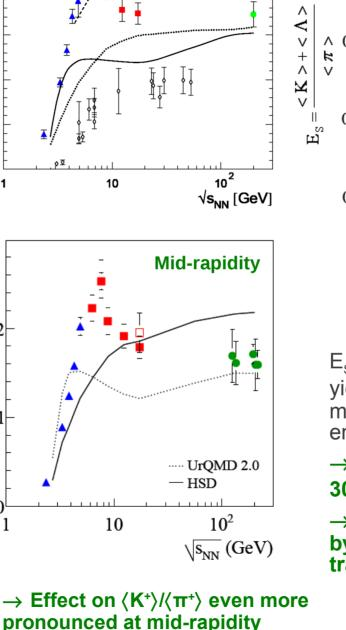
Gaździcki, Gorenstein, Acta Phys. Polon. B30, 2705 (1999)



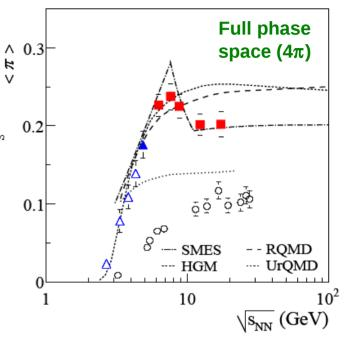
• 1st order phase transition to QGP between top AGS and top SPS energies $\sqrt{s_{MN}} \approx 7$ GeV

- number of internal degrees of freedom (*ndf*) increases $HG \rightarrow QGP$ (activation of partonic degrees of freedom)
- \bullet total entropy and total strangeness are the same before and after hadronization (cannot decrease QGP \rightarrow HG)
- mass of strangeness carriers decreases HG \rightarrow QGP (m_{A, K, ...} > m_s)
- constant temperature and pressure in mixed phase





$\mathbf{E}_{\mbox{\tiny s}}$ - strangeness to entropy



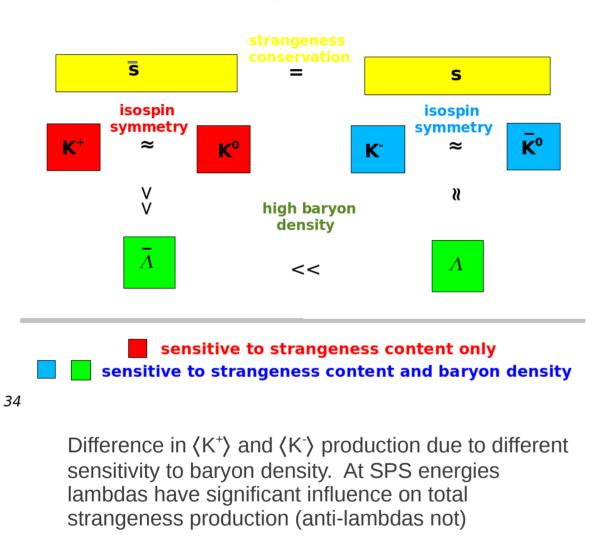
 E_s calculated from π , K and A yields in 4π . Proposed as a measure of strangeness to entropy ratio (SMES)

 $\rightarrow E_s$ shows distinct peak at 30A GeV

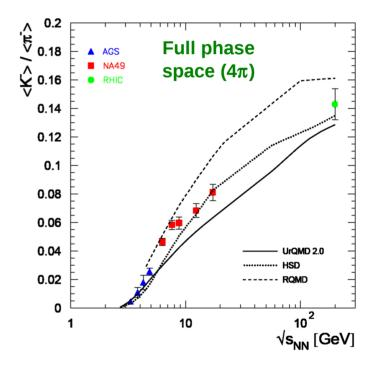
→ Described (predicted) only by model assuming phase transition (SMES)

28

main strangeness carriers



$$\Lambda$$
 (uds)
K⁺ (u **anty-s**)
K⁻ (anty-u s)
K⁰ (d **anty-s**)
anty-K⁰ (anty-d s)

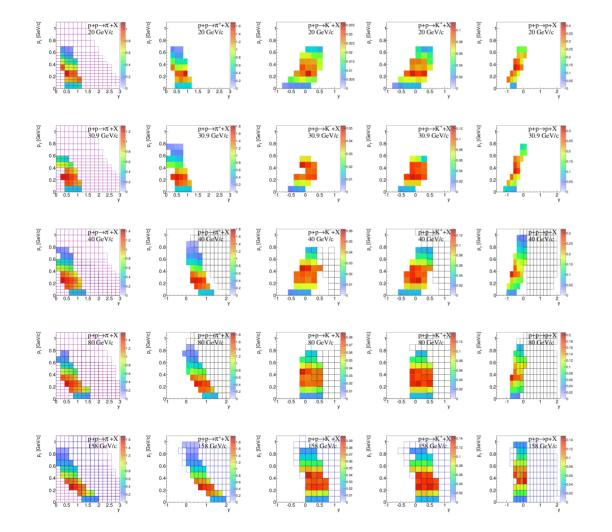


$$\overline{s} \rightarrow K^+, \overline{K}^0$$

 $s \rightarrow \overline{K}, \overline{K}^0, \Lambda$

 $\langle K^+ \rangle / \langle \pi^+ \rangle$ proportional to strangeness/entropy $\langle K^- \rangle / \langle \pi^- \rangle$ additionally sensitive to baryon density





 p_{τ} versus y spectra of identified particles

Color histograms – ToF (*mass*²) vs. dE/dx analysis

Magenta grid – π^- spectra from h⁻ method NA61, EPJC 74, 2794 (2014)

Black grid – previous preliminary results based on dE/dx only

For p+p interactions at 20 and 31 GeV/c the dE/dx analysis is in progress M. Kliemant, B. Lungwitz, M. Gazdzicki, Phys. Rev. C69, 044903 (2004)

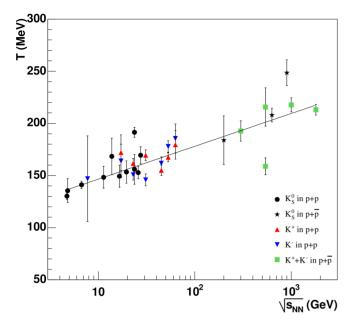
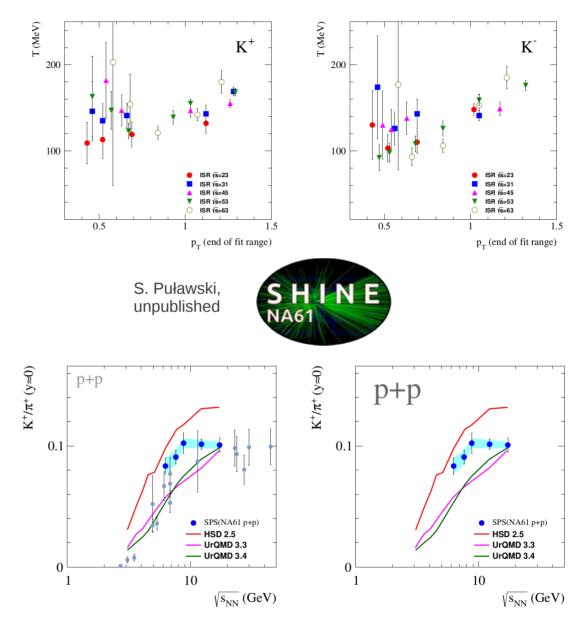
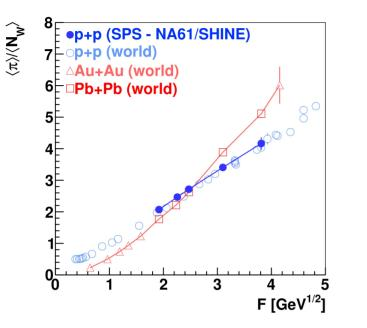


Figure 4: (Color online) Energy dependence of the inverse slope parameter T of transverse mass spectra of K_S^0 , K^+ and K^- mesons produced in p+p and p+ \overline{p} interactions. The T parameter was determined by fitting the spectra (Eq. 1) in the whole analyzed m_T interval, $m_T - m_0 < 0.25 \text{ GeV}/c^2$. The logarithmic parameterization is indicated by solid line.

Upper: fits were performed from $p_{\tau} = 0$ GeV/c to values seen on horizontal axis



Properties of the onset of deconfinement



Fermi variable $F \equiv \left[\frac{\left(\sqrt{s_{NN}} - 2m_N\right)^3}{\sqrt{s_{NN}}} \right]^{1/4} \qquad F \simeq \sqrt{\sqrt{s_{NN}}}$

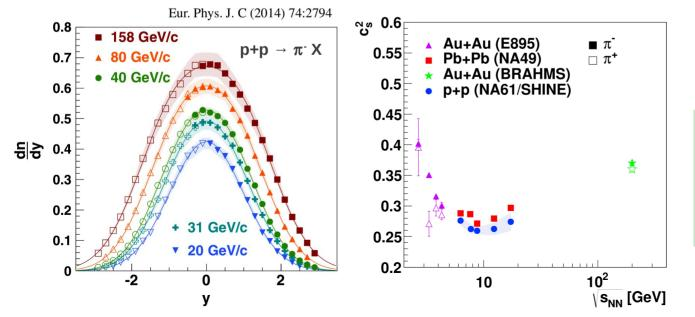
For A+A change of slope of ⟨π⟩/⟨N_w⟩ vs energy (F)
 (kink) due to onset of deconfinement; not seen in p+p
 High quality of NA61 p+p data

Hydrodynamical Landau model Shuryak, Yad. Fiz. 16, 395 (1972):

NA61

$$\sigma_{y}^{2}(\pi^{-}) = \frac{8}{3} \frac{c_{s}^{2}}{1 - c_{s}^{4}} \ln(\sqrt{s_{NN}}/2m_{p})$$

 For A+A minimum of sound velocity (dale) probably due to onset of deconfinement; the dale may be present also in p+p reactions!

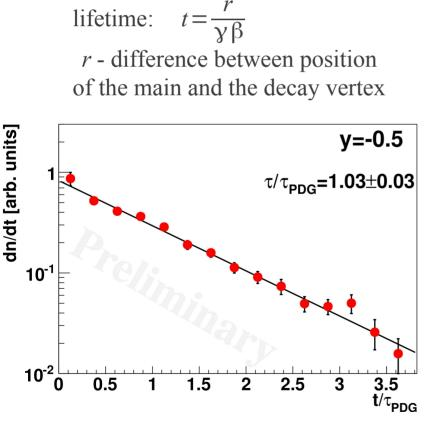


Λ spectra in p+p at 158 GeV/c

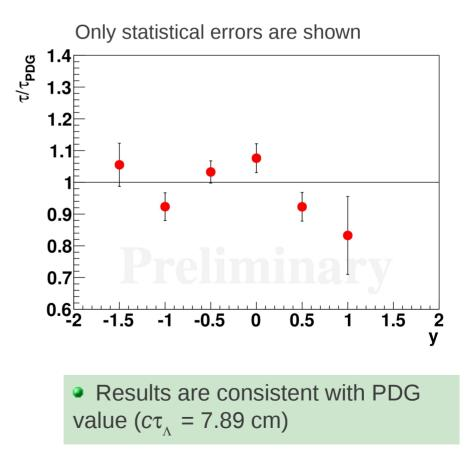


Decay chanel: $\Lambda \rightarrow p + \pi^{-1}$

Corrections for geometrical acceptance, inefficiency of the detector and reconstruction, losses due to cuts, other decay channels and feed-down are made with the use of GEANT3 MC simulation based on EPOS1.99

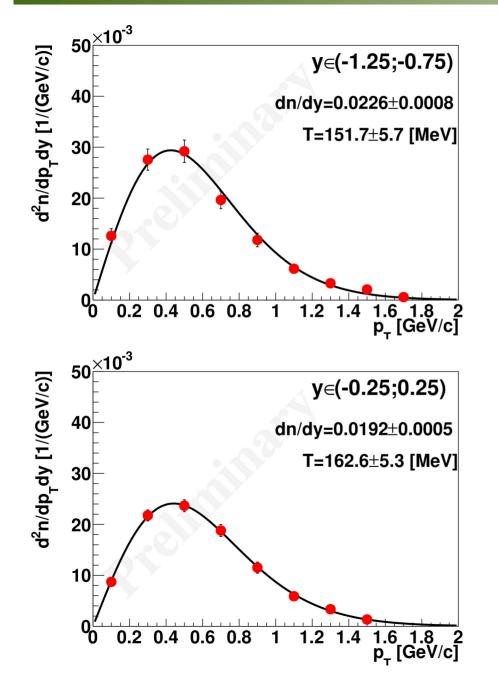


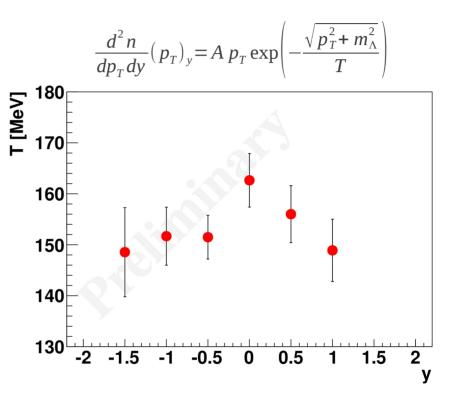
Mean lifetime (τ) = negative inverse slope (from the properties of exponential function)



Λ spectra in p+p at 158 GeV/c



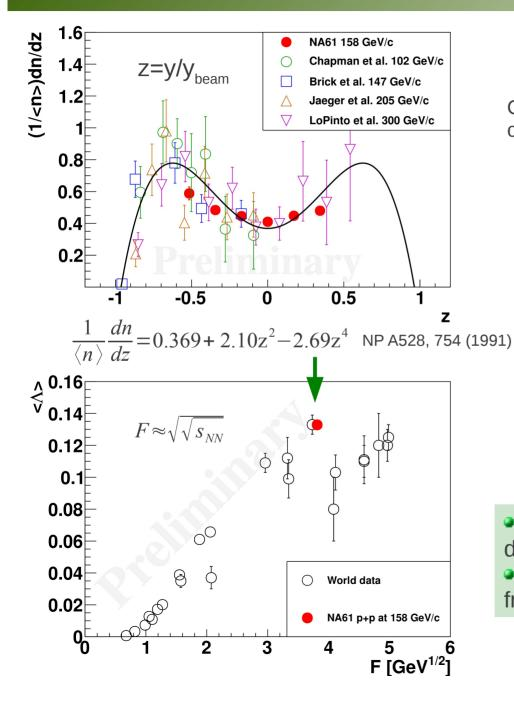




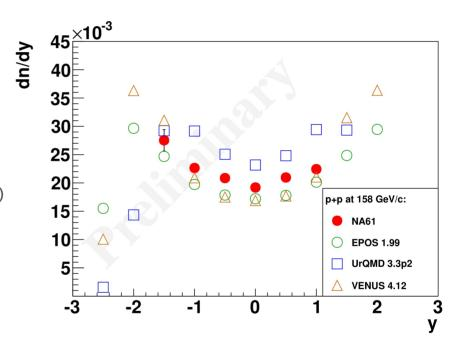
Rapidity dependence of Inverse slope parameters T of p_{τ} spectra

Λ spectra in p+p at 158 GeV/c





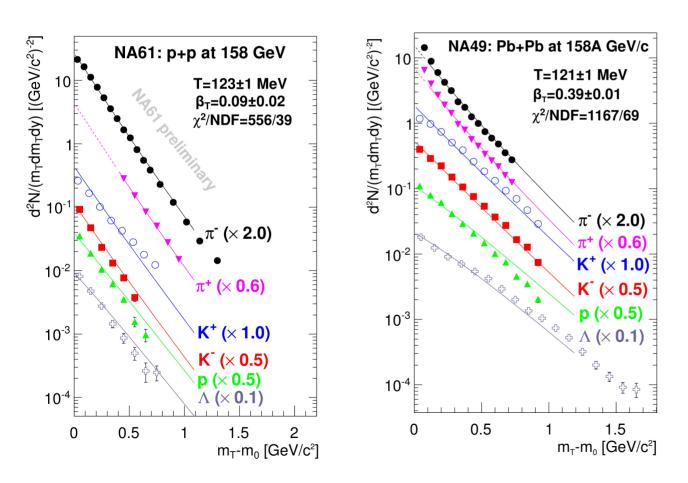
Only stat. errors shown; sys. uncertainties are being calculated and are estimated to be about 15%



 NA61 results are consistent with world data; stat. errors show much improved quality
 Rapidity spectrum similar to those ones from EPOS and VENUS

$$\frac{dN_i}{m_T dm_T dy} = A_i m_T K_1 \left(\frac{m_T \cosh \rho}{T}\right) I_0 \left(\frac{p_T \sinh \rho}{T}\right)$$
$$\rho = a tanh \beta_T$$

Schnedermann, Sollfrank, Heinz, PRC 48, 2462 (1993)



Fits done at mid-rapidity

 Transverse mass spectra are approximately exponential in p+p interactions

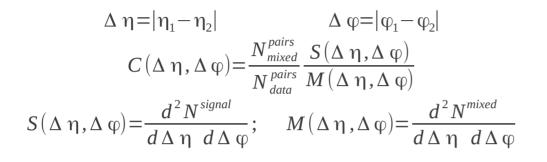
 In central Pb+Pb the exponential dependence is modified by the transverse flow (β_T)

 $\frac{1}{p_T}\frac{dN}{dp_T} = \frac{1}{m_T}\frac{dN}{dm_T}$

SHIN

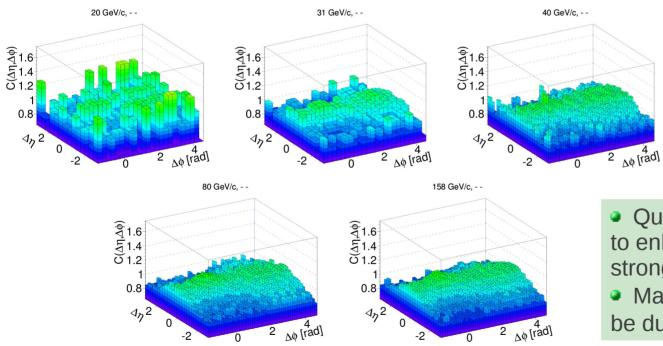
NA61





Correlations are corrected for the effects of trigger bias and track reconstruction inefficiencies with the use of GEANT3 MC simulation based on EPOS1.99

Pairs of **negatively charged particles**

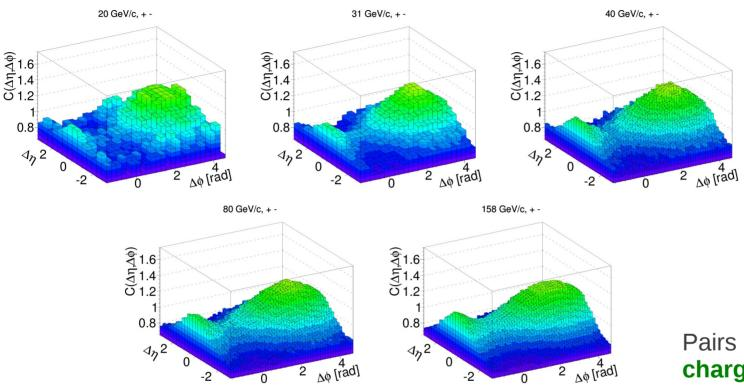


 Quantum effects (B-E) contribute to enhancement at (0,0). Effect stronger for higher energies
 Maximum at (Δη,Δφ) = (0,π) may be due to momentum conservation

Similar structures in EPOS but without Bose-Einstein

Correlations in $\Delta \eta$, $\Delta \phi$ in p+p





Pairs of **unlike-sign charged particles**

• Maximum at $(\Delta \eta, \Delta \phi) = (0, \pi)$ probably due to resonance decays and momentum conservation

Coulomb effects contribute to a weak enhancement at (0,0)

Similar structures in EPOS but without SRC (Bose-Einstein + Coulomb)

Transverse momentum fluctuations

	unit	No fluctuations; N = const. P_{T} = const.	Independent Particle Model (IPM)	Model of Independent Sources (MIS); for example WNM ($N_s \equiv N_w$)
$\Phi_{ m pT}$	MeV/c	$\Phi_{p_T} = -\sqrt{\overline{p_T}} \omega[p_T]$	Φ _{pτ} = 0	Strongly intensive: not dependent on N _s and its fluctuations $\Phi_{pT}(N_s \text{ sources}) = \Phi_{pT}(1 \text{ source})$
$\Delta[P_{T},N]$	dimensionless	$\Delta[P_{T},N]=0$	$\Delta[P_{_{T}},N] = 1$	Strongly intensive $\Delta[P_T, N](N_s \text{ sources}) = \Delta[P_T, N](1 \text{ source})$
$\Sigma[P_{_{T}},N]$	dimensionless	$\Sigma[P_{T},N]=0$	$\Sigma[P_{T}, N] = 1$	Strongly intensive $\Sigma[P_{T}, N](N_{s} \text{ sources}) = \Sigma[P_{T}, N](1 \text{ source})$

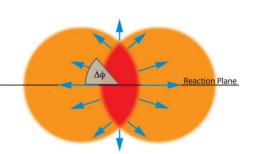
 Δ and Σ are dimensionless and have scale which allows for a quantitative comparison of fluctuations of different, in general dimensional, extensive quantities

Multiplicity fluctuations

	unit	No fluct.; N = const.	Poisson N distribution	Model of Independent Sources (MIS); for example WNM ($N_s \equiv N_w$)
ω	dimensionless	ω = 0	ω = 1	Intensive: not dependent on N _S but dependent on its fluctuations $\omega(N_s \text{ sources}) = \omega(1 \text{ source}) + \langle n \rangle \omega_{N_s}$ $\langle n \rangle$ - mean multiplicity from a single source ω_{N_s} - fluctuations in N _S

"Know your reference"

- What does the elliptic flow coefficient $v_2=0.1$ mean? - It means that 50% more particles are emitted "in plane" than "out of plane". Huge effect!



- What does the Φ_{pT} = 10 MeV/c mean ?

- Nothing! We do not know whether it is a large or a small effect. Especially when the magnitudes of Φ_{pT} from several "trivial" effects (BE statistics, resonance decays, etc.) are not estimated

- What does the $\Sigma[P_{T}, N] = 1.1$ mean?

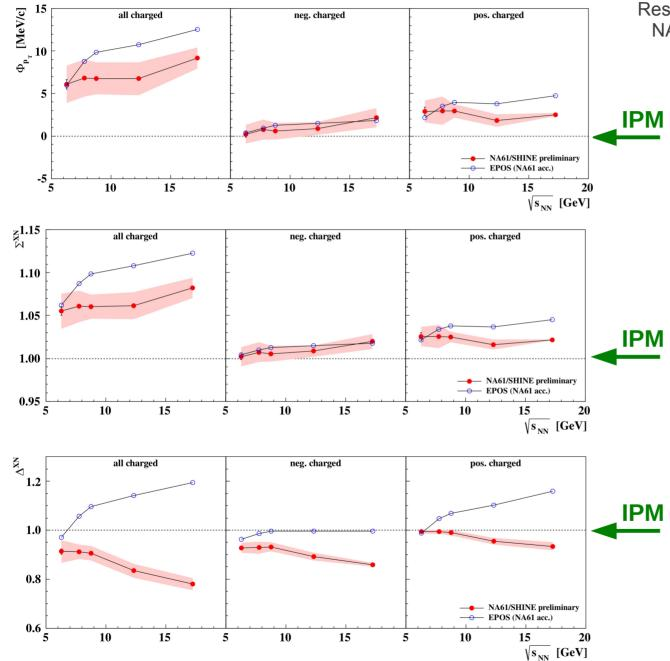
- It means that (for this specific combination of moments $\rightarrow \Sigma$ quantity) we measure 10% deviation from IPM (fluctuations are 10% larger than in IPM)

Similar advantage for $\omega \rightarrow$ here Poisson N distribution (instead of IPM) used as the reference: $\omega_N = 0$ for N = const. and $\omega_N = 1$ for Poisson N distribution. Thus for *any* P(N) distribution: $\omega_N > 1$ (or $\omega_N \gg 1$) corresponds to "large" (or "very large") fluctuations of N, $\omega_N < 1$ (or $\omega_N \ll 1$) corresponds to "small" (or "very small") fluctuations of N

Δ and Σ measures – keep the advantages of both Φ (they are strongly intensive) and ω (they are properly normalized)

p_{τ} fluctuations in inelastic p+p collisions





Results within the full NA61 acceptance

 Φ_{pT} and $\Sigma[P_T, N]$ - the same "family" of strongly intensive measures (the same moments used)

$$\begin{split} \Sigma[P_{\tau}, N] & shows \\ fluctuations & above IPM \\ predictions \\ & and & \Delta[P_{\tau}, N] & below IPM \end{split}$$

Possible explanations of $\Sigma[P_T, N] > 1$, $\Delta[P_T, N] < 1$ and $\Phi_{DT} > 0$

- BE statistics → PLB 730, 70 (2014); PRC 88, 024907 (2013); PLB 439, 6 (1998); PLB 465, 8 (1999)
- Average p_T per event P_T/N
 versus N correlation in pp → PRC 89, 034903 (2014)

p_{τ} fluctuations in Be+Be collisions

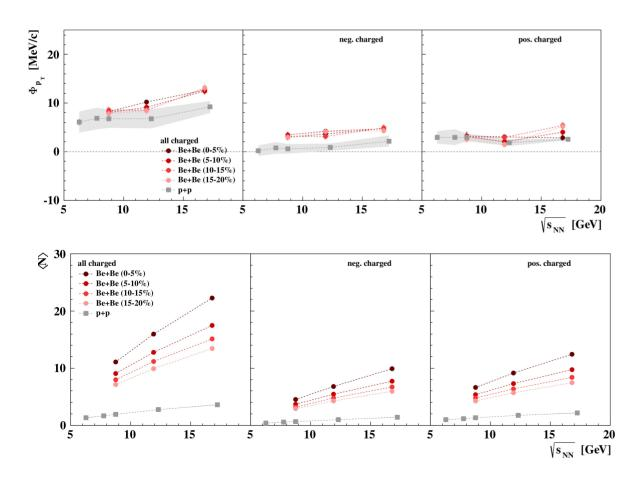
$$\Delta[P_T, N] = \frac{1}{\omega[p_T]\langle N \rangle} [\langle N \rangle \omega[P_T] - \langle P_T \rangle \omega[N]] \qquad P_T = \sum_{i=1}^N p_{Ti}$$

$$\Sigma[P_T, N] = \frac{1}{\omega[p_T]\langle N \rangle} [\langle N \rangle \omega[P_T] + \langle P_T \rangle \omega[N] - 2(\langle P_T N \rangle - \langle P_T \rangle \langle N \rangle)]$$

$$\omega[P_T] = \frac{\langle P_T^2 \rangle - \langle P_T \rangle^2}{\langle P_T \rangle} \qquad \omega[N] = \frac{\langle N^2 \rangle - \langle N \rangle^2}{\langle N \rangle} \qquad \omega[p_T] = \frac{\overline{p_T^2} - \overline{p_T}^2}{\overline{p_T}}$$

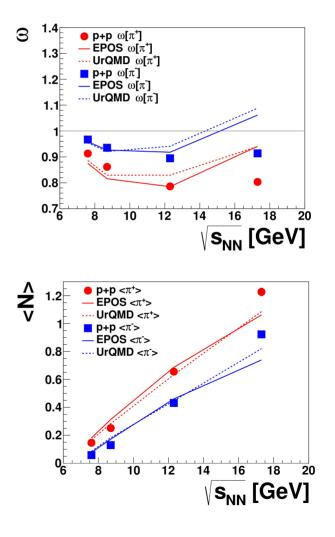
previously used:

$$\Phi_{p_T} = \sqrt{\overline{p_T} \omega[p_T]} \left[\sqrt{\Sigma[P_T, N]} - 1 \right]$$





Fluctuations of charged pions in p+p collisions



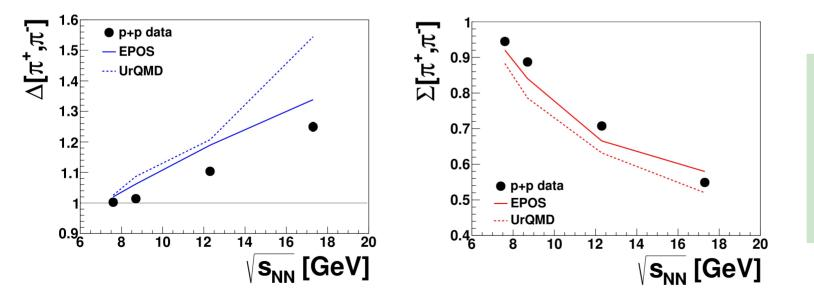
Fluctuations of charged pions in p+p

- Fluctuations of charged pions can be sensitive to critical point (long-wavelength fluctuations of the magnitude of the σ-field (PRD 60, 114028; PRL 81, 4816)
- Resonance abundances at chemical freeze-out can be found by measuring fluctuations of π^+ and π^- (arXiv:1409.3023)

$$\Delta[\pi^{+},\pi^{-}] = \frac{1}{\langle \pi^{-} \rangle - \langle \pi^{+} \rangle} [\langle \pi^{-} \rangle \omega[\pi^{+}] - \langle \pi^{+} \rangle \omega[\pi^{-}]]$$

$$\Sigma[\pi^{+},\pi^{-}] = \frac{1}{\langle \pi^{+} \rangle + \langle \pi^{-} \rangle} [\langle \pi^{+} \rangle \omega[\pi^{-}] + \langle \pi^{-} \rangle \omega[\pi^{+}] - 2(\langle \pi^{+} \pi^{-} \rangle - \langle \pi^{+} \rangle \langle \pi^{-} \rangle)]$$

$$\omega[\pi^{+}] = \frac{\langle \pi^{+} \rangle - \langle \pi^{+} \rangle^{2}}{\langle \pi^{+} \rangle} \qquad \omega[\pi^{-}] = \frac{\langle \pi^{-} \rangle - \langle \pi^{-} \rangle^{2}}{\langle \pi^{-} \rangle}$$



 NA61 results are in rather good agreement with models
 p+p collisions show no effects of critical point

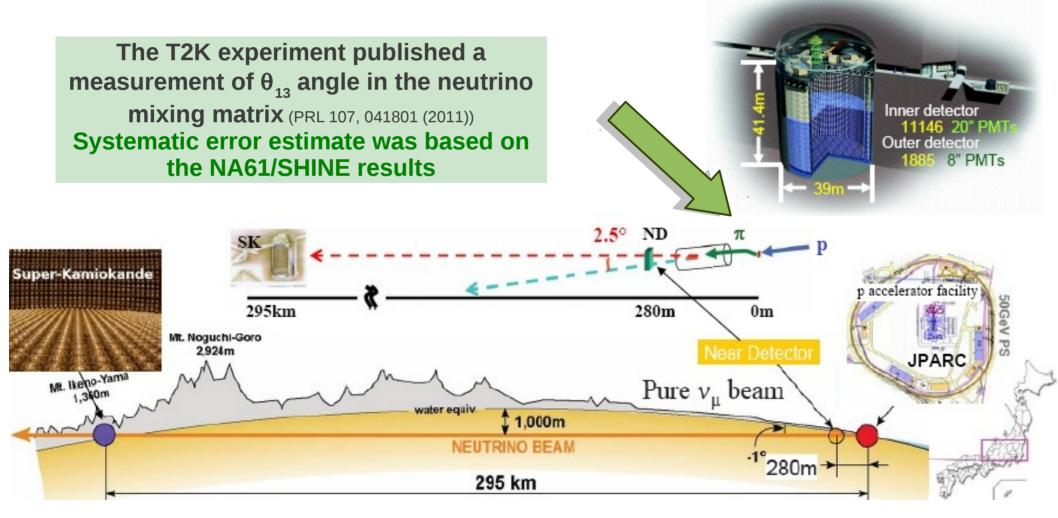
NA61

For both π^+ and π^- the same (smaller) acceptance of π^- was used, see: https://edms.cern.ch/document/1237791/1

Neutrino physics - reminder

SHINE NA61

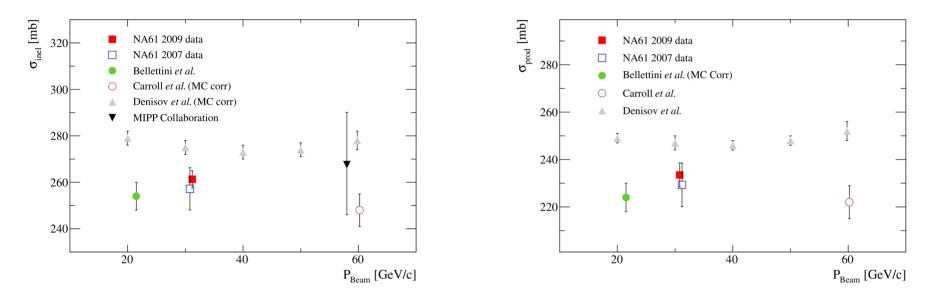
Measurements of hadron production to precisely predict neutrino fluxes at J-PARC.
T2K experiment: p+C→π, K,...→ν_µ, Interactions of v observed at Near detectors and Far detector (SK). Looking for v oscillations: v_µ → v_e (osc. characterized by Far-to-Near flux ratios). Corrections and sys. error estimate depend on knowledge of p + C → π⁺⁻, K⁺⁻, ... production.
NA61 helps to determine initial v flux using reactions: p+C at 31 GeV/c and p+C(LT) at 31 GeV/c.



Results on p+C at 31 GeV/c

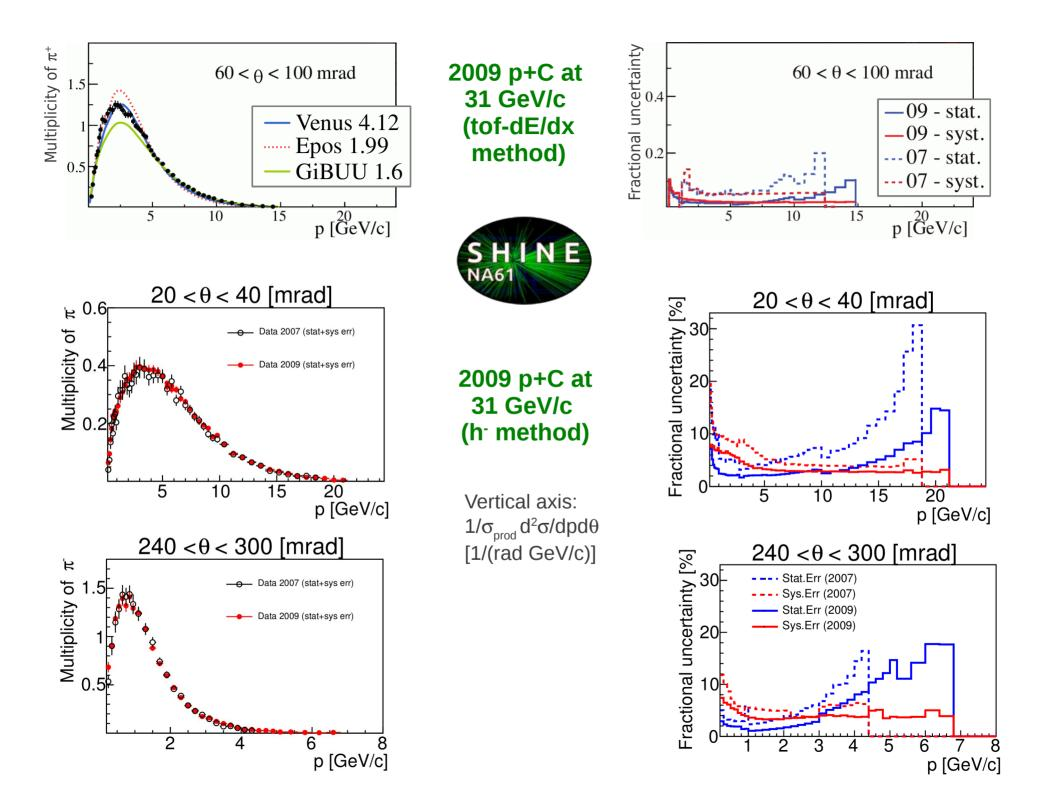


High statistics 2009 p+C at 31GeV/c "thin-target" dataset σ_{inel} = 261.3 ± 2.8(stat) ± 2.4(det) ± 0.3(mod) mb σ_{prod} = 233.5 ± 2.8(stat) ± 2.4(det) ± 3.6(mod) mb



Summary of data collected by NA61 for T2K

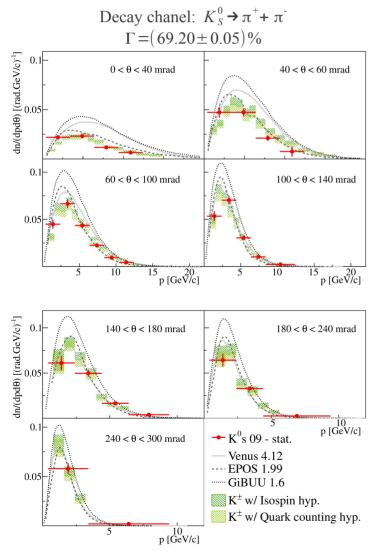
beam	target	year	stat.x10 ⁶	Status of analysis	The T2K beam MC
		2007	0.7	published: π^{\pm} , K ⁺ , K ⁰ _S , Λ	is used
protons at 31 GeV/c		2009	5.4	prelim: π^{\pm} , K [±] , p, K ⁰ _S , Λ	to be used in 2014
		2007	0.2	published: π^{\pm}	method developed
		2009	2.8	to be released in 2014	-
		2010	~10	calibration	-

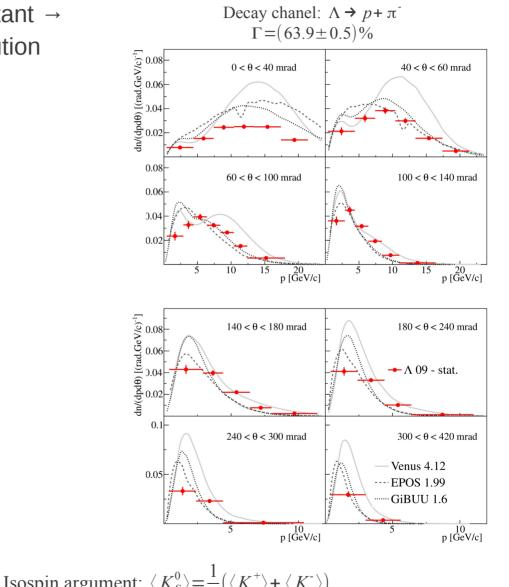


Results on p+C at 31 GeV/c



Analysis of K_{s}^{0} and Λ is very important \rightarrow reduction of the feed-down contribution for the pion and proton spectra

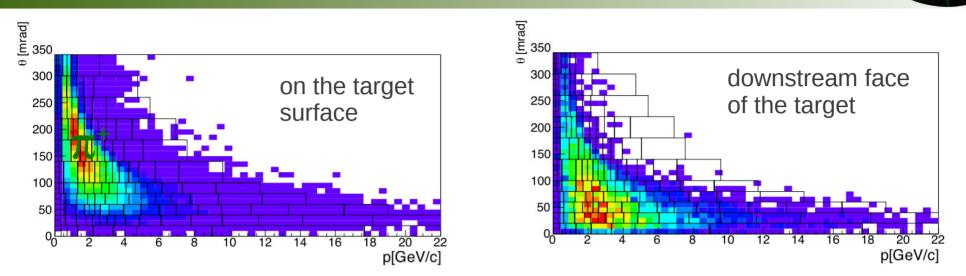




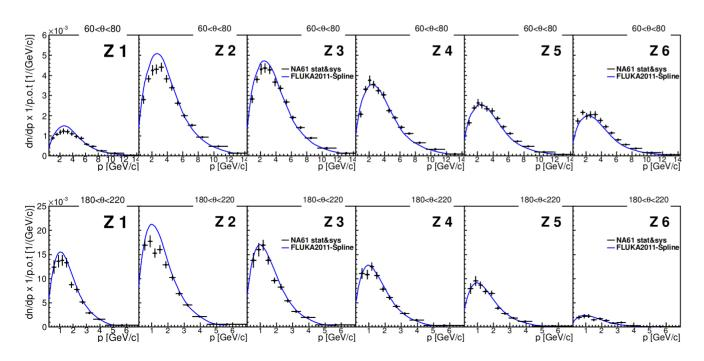
Quark-counting rule:
$$\langle K_s^0 \rangle = \frac{1}{8} (3 \langle K^+ \rangle + 5 \langle K^- \rangle)$$

47

Results on p+(T2K replica target) at 31 GeV/c



Color histograms - distributions of π^+ contributing to ν_{μ} flux at SK; **Black boxes** – phase space bins considered for T2K replica target analysis (covers most part of the phase space of interest for T2K)



Correction factors due to limited acceptance, decay of particles in flight, reinteraction of particles with detector material were computed bin-by-bin, based on MC simulations with FLUKA2011 (model used by T2K to simulate hadron production in LT)

NA61

Stat. and sys. uncertainties are added in quadrature

Cosmic ray physics - reminder



KASCADE

• Particle production spectra for Pierre-Auger and KASCADE experiments to **improve air shower simulations.** Primary cosmic ray is identified by the properties of the produced air shower. Problem: large systematic uncertainties of models used for simulations. Shower evolution strongly depends on the π^{+-} + air nucleus $\rightarrow \pi^{+-}$, K⁺⁻, p, ... production (SPS energies).

- Special "cosmic runs": π -+C at 158 and 350 GeV/c, C close to mass of air nuclei
- Also useful:
 - p+C at 31 GeV/c
 - p+p scan from 13 to 158 GeV/c

Cosmic ray composition of central importance for understanding sources, kink, ankle...

Study of particle production in last generation of air shower cascade

Muon production related to hadronic interactions at fixed-target energies

Indirect measurement (extensive air showers): simulations needed

Strong model dependence: due mainly to simulation of muon production

Modern detector installations: high statistics/quality data

CPOD 2013

UrQMD1.3.1, Fluka2011, QGSJet, etc.

SHINE

NA61

NA61

Charged hadrons in π ⁻⁺C at 158 and 350 GeV/c

10

10

10

10-2

10-3

10

10

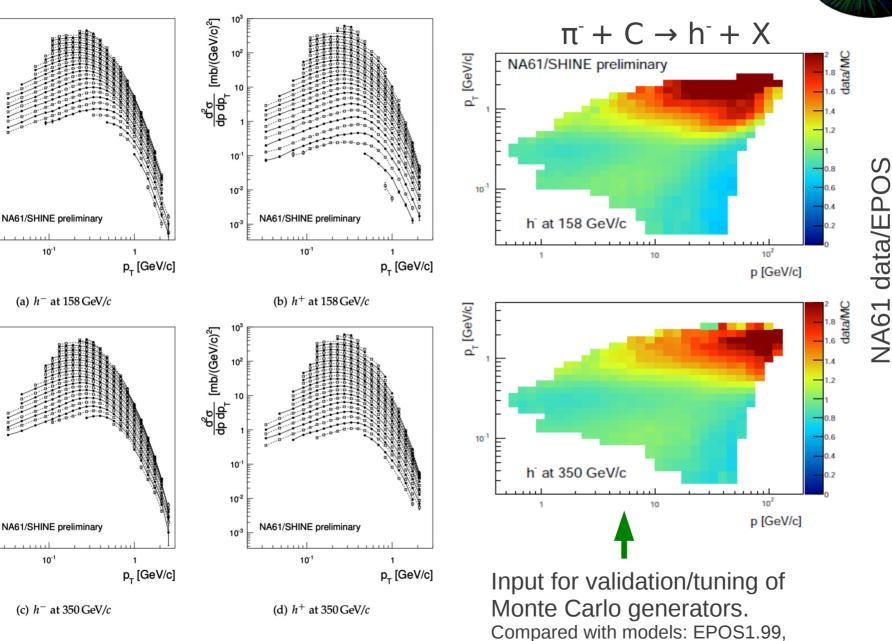
10

10⁻²

10-3

 $\frac{d^2\sigma}{dp \ dp_{\tau}} \ [mb/(GeV/c)^2]$

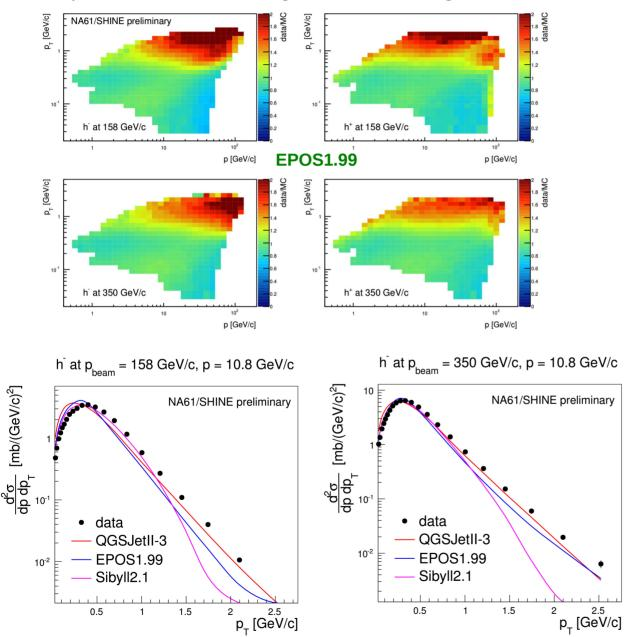
 $\frac{d^2\sigma}{dp \ dp_{\tau}} \ [mb/(GeV/c)^2]$



p = 0.6, ..., 121 GeV/c in steps of $\lg p/(\text{GeV/c}) = 0.08$

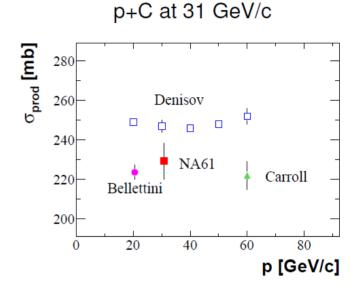
Measuring cosmic-ray composition Example: cross section and spectra measurements

Input for validation/tuning of Monte Carlo generators:

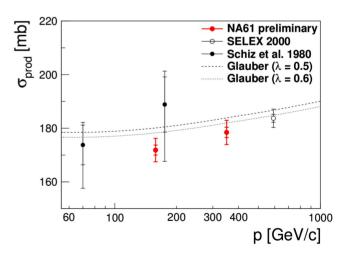


CPOD 2013





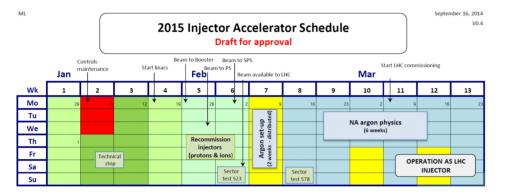
 π^- +C at 158 and 350 GeV/c



51

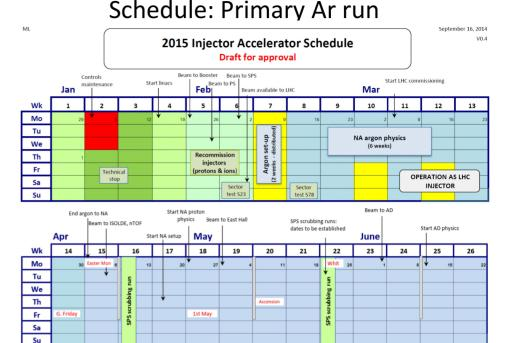
Schedule: Primary Ar run

- Recommissioning entire complex starts 26/1/15
- 8 week Ar run 9/2/15- 6/4/2015
 - Includes 2 weeks setting up (machine extraction + North Area)
 - 6 momenta
 - while operating as LHC proton injector
 - Finishes after Easter



Tentative planning for Xe run

- Xe cannot be prepared in injectors in 2015
 - Ar run followed by Linac3 maintenance/repair
 - then recommissioning of Pb
 in all injectors in view of Pb-Pb run in the LHC
 (currently planned for mid-November 2015)
- No Pb-Pb run in 2017 due to EYETS
- Xe commissioning in Linac3, LEIR, PS & SPS in 2017
- Xe run for North Area at the end of 2017
 - 6 momenta (13, 19, 30, 40, 75, 150 AGeV/c)



5 year plan

- 2014 March-August: Ar commissioning in ECR/RFQ/Linac3/LEIR
- 2014 September-December: Ar commissioning in PS/SPS
- 2015 February 23rd -April 6th: Ar run for NA61 (6 momenta)
- 2015 July-October: Pb recommissioning in injectors
- 2015 November-December: Pb-Pb run for LHC (+ early test of primary Pb for NA61?)
- 2016 Pb MDs in injectors

•

- 2016 November-December: Pb-Pb run for LHC (+ Run primary Pb for NA61? x momenta?)
- 2017 January-October: Xe commissioning in ECR/RFQ/Linac3/LEIR/PS/SPS
 - 2017 November-December: Xe run for NA61 (6 momenta in 8 weeks)
- 2018 January: switch to Pb in injectors
- 2018 June: p-Pb (or Pb-Pb?) run for LHC (+ Run primary Pb for NA61? x momenta?)

Test run with primary Pb beam (2015)



- Test of PSD detector → the performed upgrade of the PSD Front-End-Electronics and the scheduled replacement of the PSD readout with advanced DRS4 electronics in 2015 require a careful test of PSD performance with different ion beams (Pb test beam in 2015 is required in order to study performance of PSD in Pb+Pb reactions). Data recored in the test will allow to study capability and precision of the reaction plane reconstruction by PSD (need for azimuthal flow measurements).
- Test of scintillator-fiber beam hodoscope → they will be used to track the incoming heavy ions and will replace aging proportional chambers. At the same time new digitizing readout electronics for NA61/SHINE based on the DRS will be tested.
- Tests of on-line selection of minimum bias events → study of anisotropic flow requires on-line selection of minimum bias events (selection should take into account a large probability of Pb beam interactions with detector material). Different trigger detector set-ups will be tested in order to optimize possible future data taking.



Publications in refereed journals since October 2013:

Phase-space dependence of particle-ratio fluctuations in Pb+Pb collisions from 20A to 158A GeV beam energy, Phys. Rev. C 89, 054902 (2014) [arXiv:1310.3428v1]

Submitted papers:

 Energy, system-size and transverse-momentum dependence of two-particle azimuthal correlations of high-p_τ charged hadrons in nucleon-nucleon and nucleus-nucleus collisions at

the SPS, submitted to Cern review

Evidence for critical fluctuations of the proton density in A+A collisions at 158A GeV, arXiv:1208.5292v2, resubmitted to Phys. Lett. B

Subjects of ongoing and further analyses:

- Production of hyperons and hyperon resonances in p+p collisions (T. Anticic, K. Kadija, T. Susa)
- Energy dependence of proton and antiproton production in central Pb+Pb collisions from 20A to 158A GeV at the CERN SPS (M. Kowalski)
- Production of light nuclei (³He and t) in Pb+Pb collisions from 20A to 158A GeV at the CERN SPS (V. Kolesnikov)
- Study of identified particle multiplicity fluctuations using strongly intensive observables Φ , Δ , Σ (M. Maćkowiak-Pawłowska, A. Rustamov)
- Study of $\langle p_T \rangle$ fluctuations using the strongly intensive observables Δ and Σ (K. Grebieszkow)
- Correlations of $\langle p_T \rangle$ and charged particle multiplicity (A. Wojtaszek-Szwarc)
- $\Delta\eta\Delta\phi$ correlatins in Pb+Pb collisions (B. Maksiak)