

Global User Analysis Computing for CDF



Alan Sill Texas Tech University/ Fermilab

International Conference on Computing in High Energy Physics Interlaken, Switzerland, Sep. 27 - Oct. 1, 2004

Elements of Global Computing

- It must work for everyone
- Entire collaboration built the detector
- Entire collaboration analyzes the data
 - => Keep user environment simple!
- It should be easy to adopt
 - O The physics workflow should look familiar to the physicist.
- It should add or create additional resources
 - There should be some distinct advantage obtained from the computing being globally distributed.

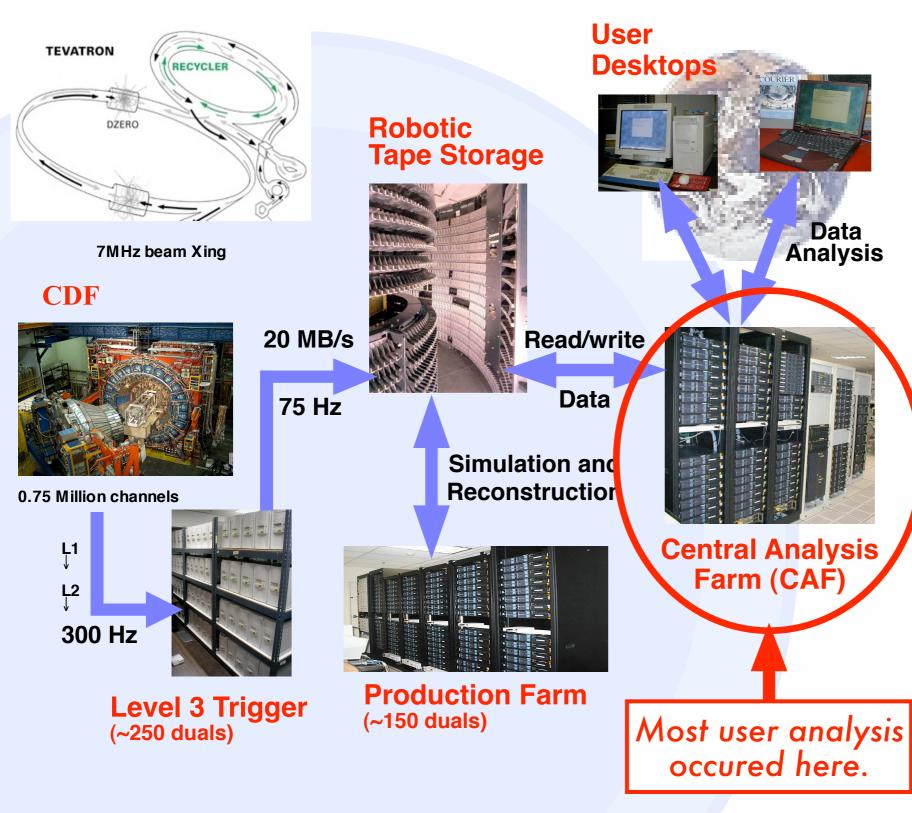


CDF Central Computing

- Developed in 2001-2002 to respond to experiment's greatly increased need for computational and data handling resources to deal with Run II.
- Replaced Symmetrical Multi-Processing (SMP) approach with inexpensive collection of commodity Linux-based computing and file server systems.
- One of the first large-scale cluster approaches to user computing for general analysis (as opposed to farms for production of standardized jobs).
 - Greatly increased cpu power & data to physicists (presently 300 TB data + 1500 cpus).



CDF Data Analysis Flow: 2002-03



CAF part of overall analysis flow.

Users submit jobs through CAF GUI or command line to central cpu, disk and tape resources.

Queues are arranged to give priority to users on resources provided by their own institution.

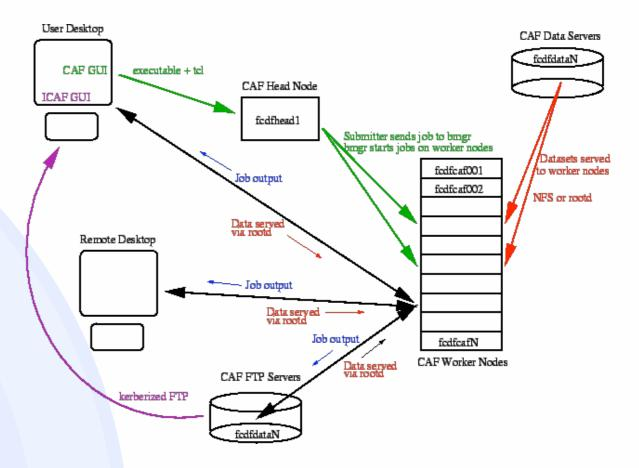


CAF GUI *

 $\bigcirc \bullet \bullet$

* (Command line submission also possible.)

Ҟ 🥝 CDF Runii CAF Gui				
Initial Command:	./simple.sh \$	3	5	
Process Type:	Short			
Original Directury:	/tome/user/input	Br	uwse	
Ouput File Location:	user@nbolJ2.fnal.gov/home/user/outou: \$			
📕 Email?	Email Address: user@fnal.gov			
Submit Quit			Ready	r -
(2002-04-20 21:17:15) Sh/ (2002-04-20 21:17:18) Se:	ort process type selected ding of smail enabled			
Develop	on desktop, so alysis job to the data	ubn		



User submits job, which is tarred and sent to CAF cluster. Results packed up and sent back to or picked up by user.

Most CDF physicists are familiar with the operation of this system.



Environment on a CAF



- Basic CDF software exists on CAF.
- Authentication via Kerberos
- All jobs run as cafuser with authentication of actual user through special principal
- Database, data handling remote user ID passed on through lookup of actual user via special principal (important for monitoring)
- User's entire environment can come over in a tarball no need to pre-register or submit only certain jobs.
- Job returns results to user via secure ftp/rcp controlled by user script and principal.

30 Sep. 2004



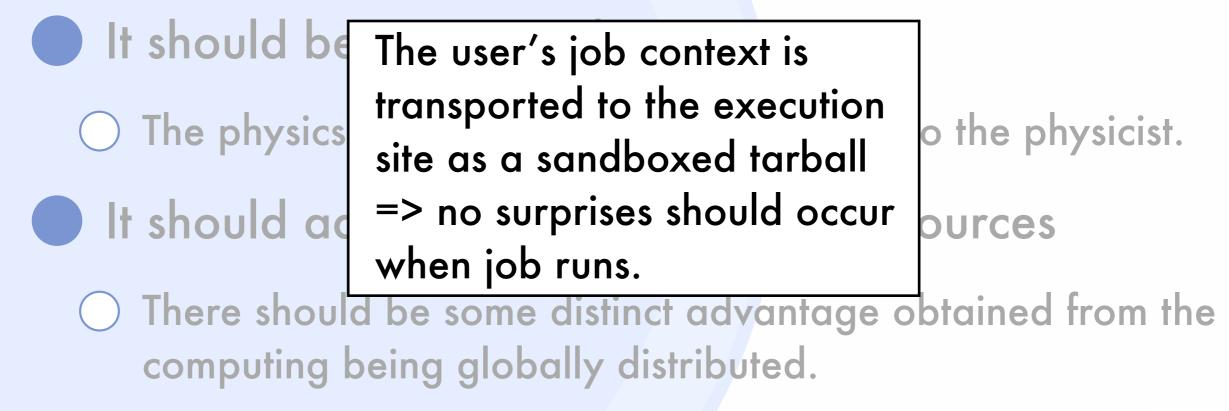
Elements of Global Computing

It must work for everyone

Entire collaboration built the detector

Entire collaboration analyzes the data

=> Keep user environment simple!





Sociological factors to build a CAF ()

- All users in CDF have an account if they request one. (Currently 768 registered users.)
- Institutions get priority on use of portions of the CAF that they contribute
 - Exclusive queues
 - Priority using disks, etc.
 - Common hardware choices made by central admins.
- All leftover time available to everyone.
- Result: 100% utilization!

This is a very efficient, grid-like way to use resources!!

30 Sep. 2004



Elements of Global Computing

Entire collabor

It must work for To go further, we took the basic approach of extending Entire collabor the familiar CAF interface used on the central system to remote clusters in locations => Keep use throughout the world.

It should be easy to adopt

The physics workflow should look familiar to the physicist.

It should add or create additional resources

O There should be some distinct advantage obtained from the computing being globally distributed.

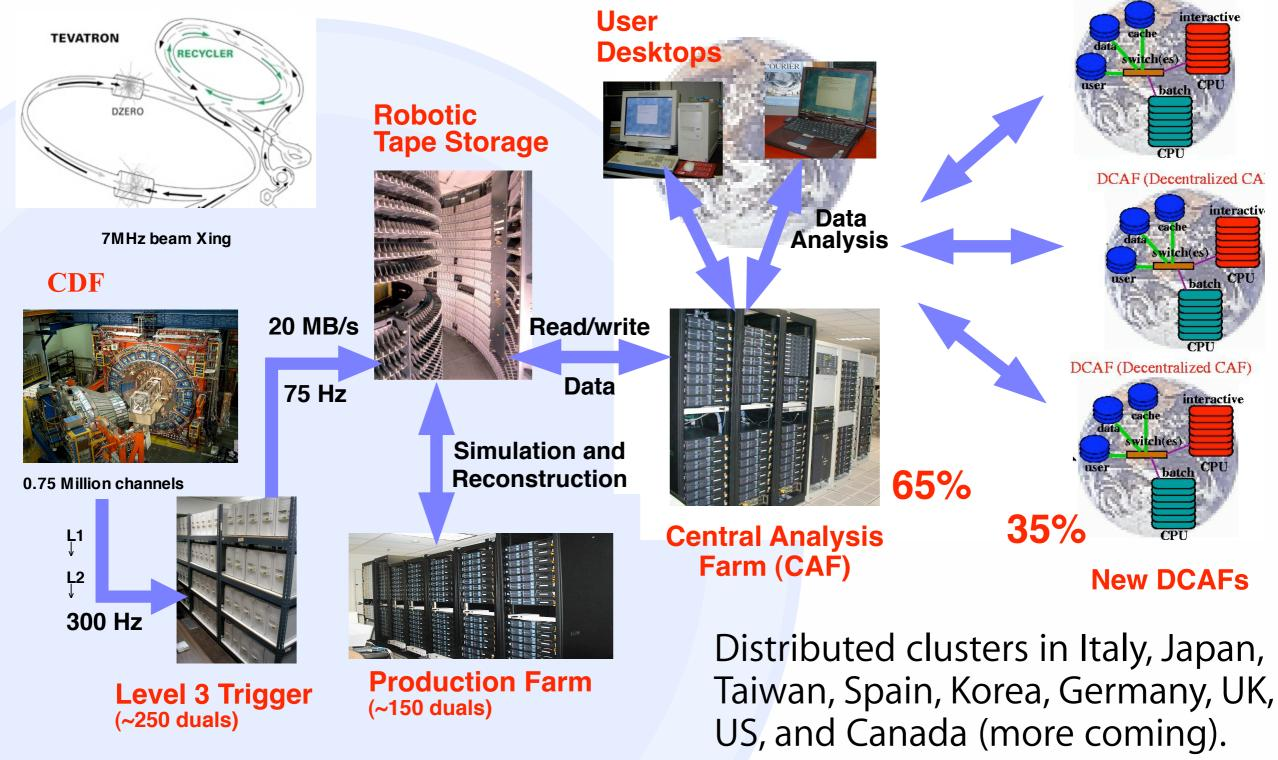
30 Sep. 2004



CDF Data Analysis Flow: 2004



DCAF (Decentralized CAF)





What works now

 $\bigcirc \bullet \bullet$

- Cluster technology (CAF = "CDF analysis farm") extended to remote sites (DCAFs = Decentralized CDF Analysis Farms). Batch systems: presently have choice of FBSNG Fermilab-written system or Condor (see poster 390).
- Sam data handling system: Several talks in this conference: see papers 38, 373, 455, 460, 462, 500, and posters 113, 335, 451, 468, 481
 - Pinning of defined datasets at remote locations, or use built-in cache management features.
 - Works also on systems with a non-CAF architecture.
 - Migrating to new version that can more easily recover from real-world problems from handling large datasets.

30 Sep. 2004



Other standard components

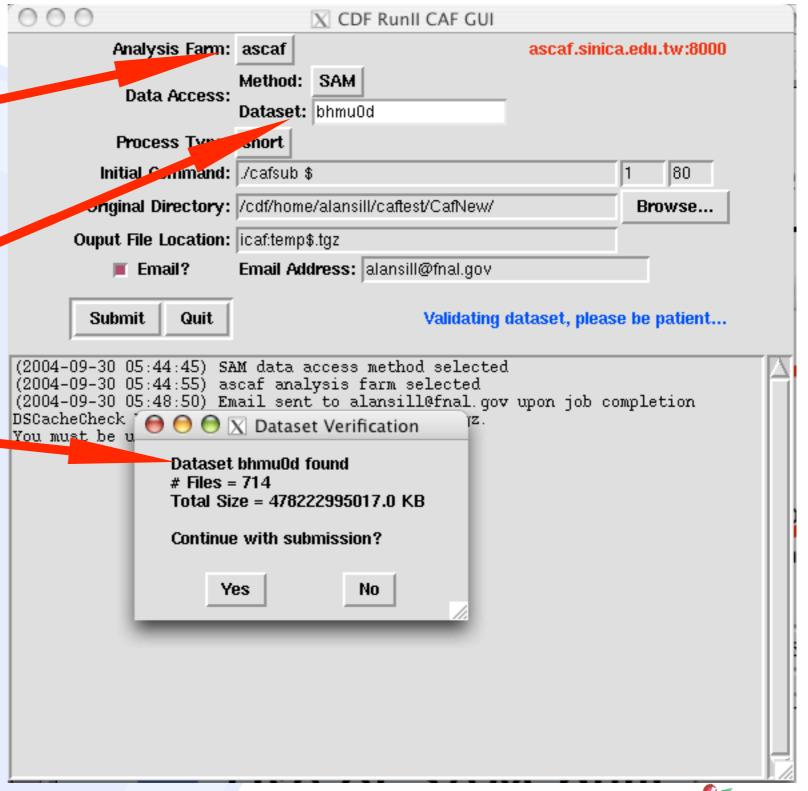
- Ganglia hardware monitoring.
- Bandwidth monitoring by Fermilab network team.
- Batch system user monitoring for both FBSNG and Condor.
- Bookkeeping of pinned datasets via SAM.
- New database query caching system for calibrations.
- MonALISA monitoring soon of both SAM and DCAF.

Have experimented with "resilient dCache" at some sites.



Modifications to the CAF GUI

- Allows selection of CAF (not automatic yet).
- User specifies data set.
- Use of SAM ______
 features built in.
- Same interface can be used for grid.





Functionality for Users (9/2004)

Feature	Status
Simple self-contained sandbox	Yes
Runs arbitrary user code	Yes
Automatic identity management	Yes
Network delivery of results	Yes
Input and output data handling	Yes
Batch system priority management	Yes
Automatic choice of farm	Not yet!
Negotiation of resources	Not yet!



Current CDF Dedicated Resources:

Current Resources [*]			As of Sep. 24, 2004
Cluster Name and Home Page	Monitoring and Direct Information Links	CPU (GHz)	Disk space (TBytes)
Original FNAL CAF	queues, user history, ganglia, sam station, consumption	1200	300
FNAL CondorCAF (Fermilab)	<u>queues, user history, analyze, ganglia, sam station, consumption</u>	2000	(shared w/CAF)
CNAFCAF (Bologna, Italy)	queues, user history, resources, network, sam station, datasets, consumption	300	7.5
KORCAF (KNU, Korea)	queues, user history, ganglia, sam station, datasets, consumption	120	0.6
ASCAF (Academia Sinica, Taiwan)	queues, user history, ganglia, sam station, datasets, consumption	134	3.0
<u>SDSC CondorCAF (San</u> <u>Diego)</u>	<u>queues, user history, analyze, ganglia, sam station, datasets, consumption</u>	280	4.0
HEXCAF (Rutgers)	queues, cpu, sam station, datasets, consumption	100	4.0
TORCAF2 (Toronto CDF)	queues, ganglia, disk status, sam station, datasets, consumption	576	10
<u>JPCAF (Tsukuba, Japan)</u>	queues, user history, ganglia, sam station, datasets, consumption	152	5.0
<u>CANCAF (Cantabria, Spain)</u>	queues, user history, ganglia, sam station	52	1.5
MIT (Boston, USA) (MC only)	queues	110	2.0
* (Counts only resources openly available to all CDF users) Current Totals [*]: 5024			337.5

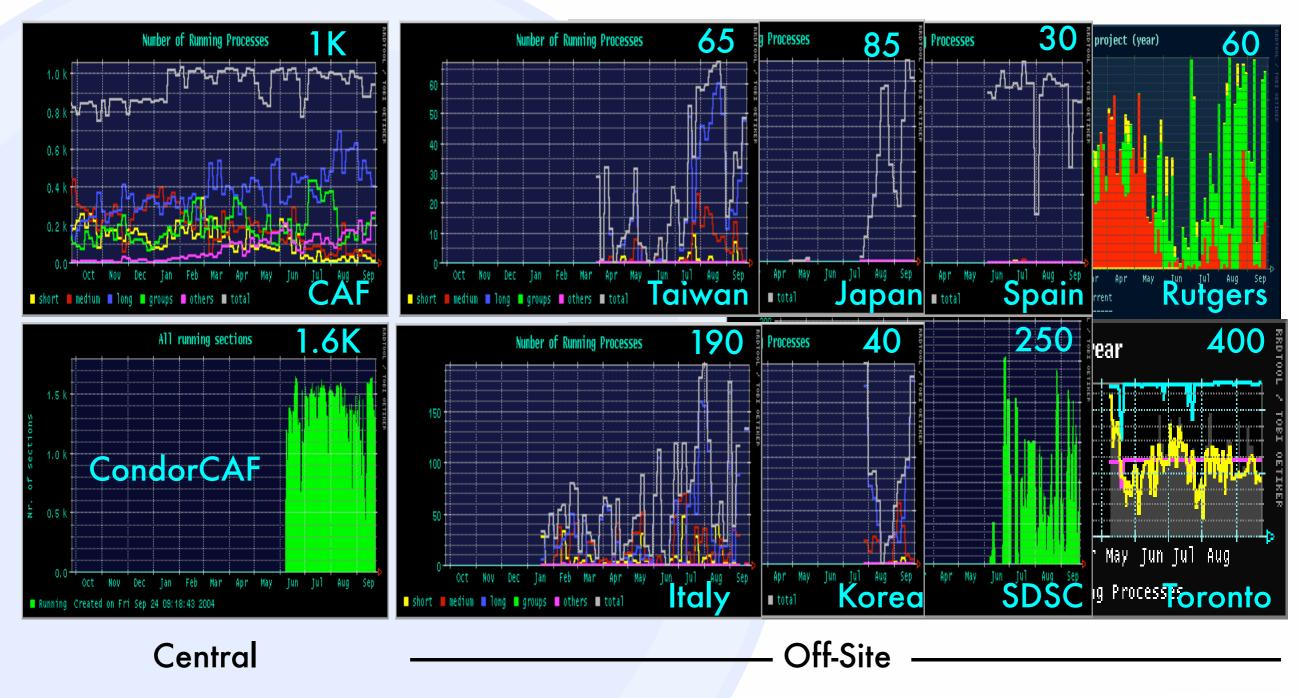
30 Sep. 2004



Utilization



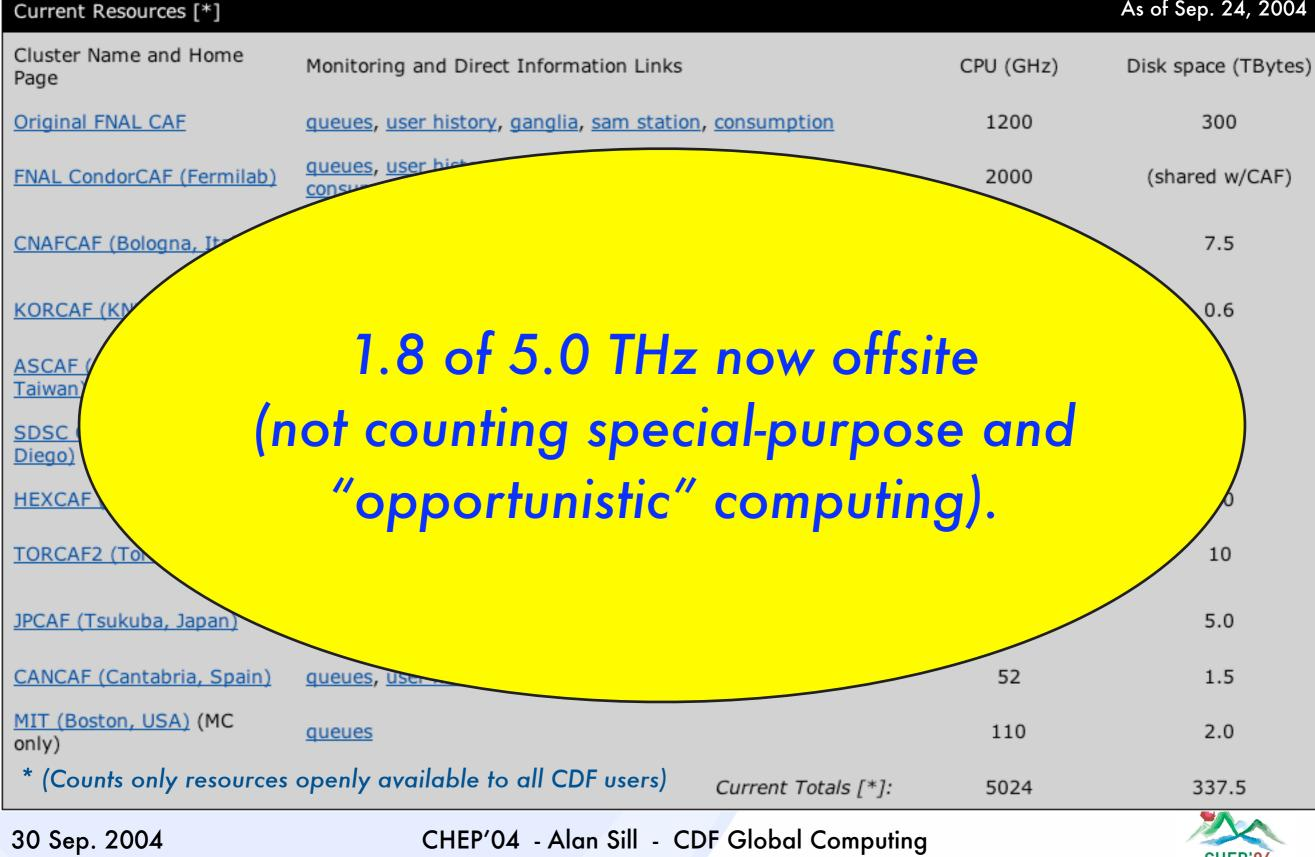
- Experiment-wide global aggregate monitoring not done yet (in progress)
- Off-site new CAFs show usage pattern ramping up, driven by conference seasons





Current CDF Dedicated Resources: (

As of Sep. 24, 2004



How did we achieve this?

- Series of workshops oriented to installation of cluster (DCAF) software and data handling (SAM) pieces, as well as other components (monitoring, DB handling, etc.) beginning Jan. 2004. (3 held so far.)
- Rigorous application of "it's got to work" mentality and focus on ability to function in our environment.
- Postponement of features not yet truly needed.
- Clear, "live" frequently updated installation manuals.
- Focus on operations while development is going on. (Daily 15-min op's meeting, weekly 1-hr summary.)



Follow through on near-term technology deployments Distributed database cache (paper 204) SRM-dCache (paper 460) Aggregated global monitoring (poster 484) Continue and complete evaluation of grid directions JIM (poster 293), Grid3 (paper 171), LCG and Condor "glide-in" technologies currently under evaluation. Decision on future directions within next few months. See also paper 192 on OSG directions.

30 Sep. 2004



Conclusions

- CDF has successully deployed a global computing environment for user analysis based on a simple clustering and submission protocol, with a large number of registered and active users.
- A large portion (35%) of the total cpu resources of the experiment are now provided offsite.
- Aggressive trimming of the software suite has allowed us to bring up and use a large number of computational resources in short order.
- Plans are in progress to build in more grid-like protocols to provide a bridge to the future.

