
High P_T physics at the LHC - Lecture I (Introduction and LHC accelerator)

Juraj Bracinik, Andrew Chisholm (University of Birmingham)

Warwick week, 17 May 2021

- Introduction
- ◆ LHC machine
- → High P_T experiments Atlas and CMS
- Standard Model physics and BSM searches
- Higgs data analysis



Introduction

What are these lectures going to be?

- An introduction to the topics
- Rather an overview, the topic is too broad to go into details
- Different people need to know different details,
 but an overview can be useful to everyone...
- Not too much maths, most of it just to give us feeling for orders of magnitude
- (hope) a lot of discussion! (at least some...)

Four lectures ...

Lecture 1: Introduction to LHC physics, the LHC accelerator

Lecture 2: General purpose experiments

(ATLAS and CMS)

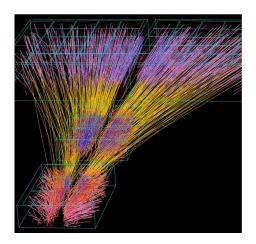
Lecture 3: SM physics and searches


Lecture 4: Higgs physics

Please allow me to introduce myself ...

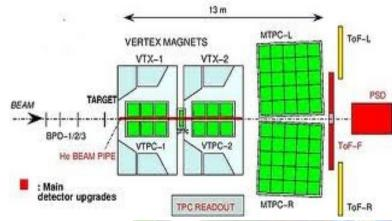














I work for ATLAS trigger, so naturally biased ...

Lecture 1 - Introduction and the LHC

- Standard model of elementary particle physics and its Big Open Questions
- LHC machine:
 - General parameters
 - How are particles accelerated: RF
 - What keeps them running around?
 - Interaction points, that is where it all happens!
- The future of the LHC, near and not so near

Standard model and its (standard) troubles

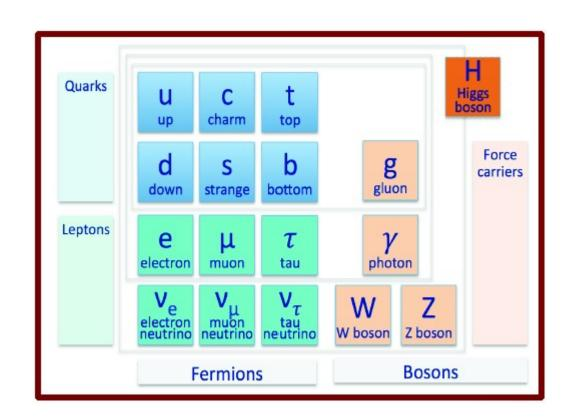
Standard model and standard (model) troubles

Standard Model describes all observed phenomena in Elementary particle physics

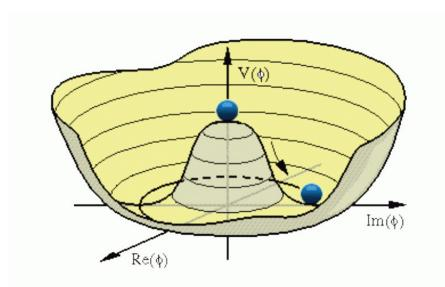
- 2 x 6 fundamental fermions - "particles of matter"
- 4 fundamental, spin 1 bosons - "particles of interaction"

Language (mathematical) of SM:

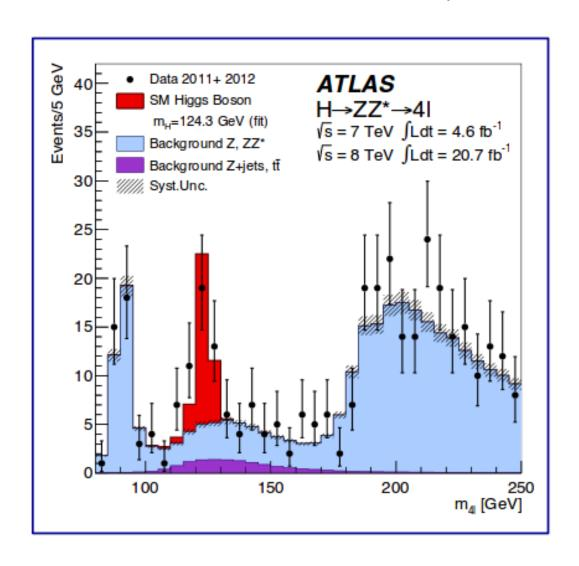
Local renormalizable Quantum
 Field Theory



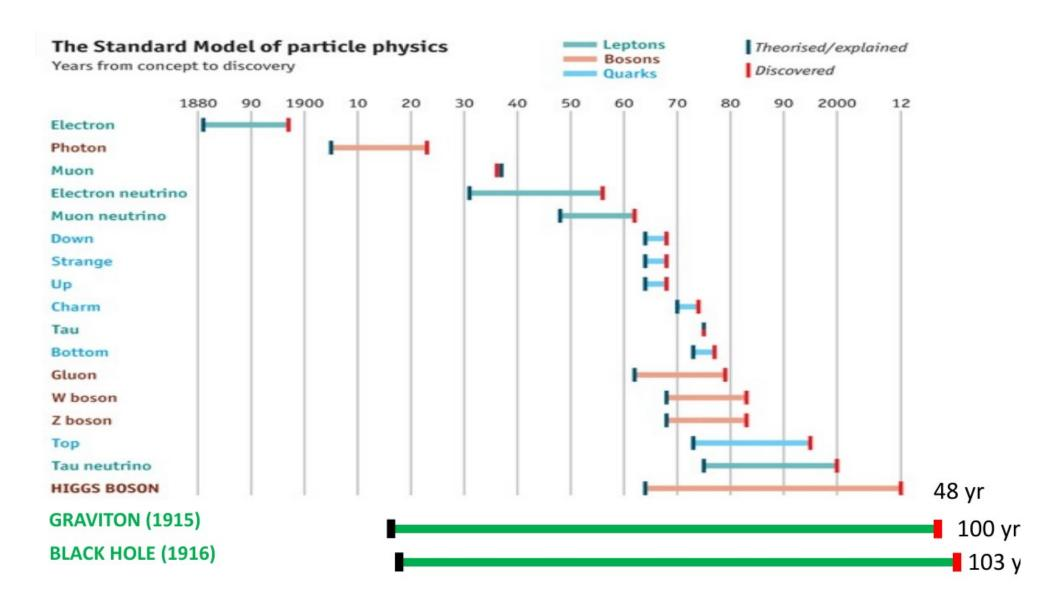
- Quantum field theory with massive spin-1 boson is not renormalisable
- W and Z are very massive!
- Several attempts to solve this problem ...



- The simplest model:
 - Postulate additional scalar field Higgs particle
 - It has nonzero vacuum expectation value
 - W and Z acquire mass in interaction with Higgs
 - → y remains mass-less
- Build LHC to check if this is the case (or not)
- → Looks like this simple model is correct (or close ...)!



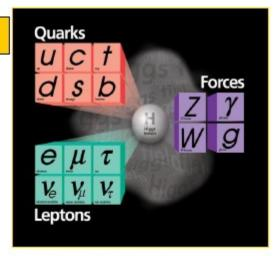
More details in Andy's lectures...



What did we accomplish so far in particle physics?

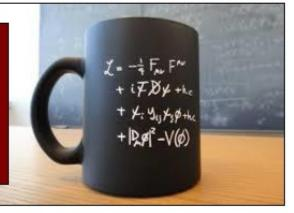
With the discovery of the Higgs boson, we have completed the Standard Model (> 50 years of theoretical and experimental efforts!)

Note: fermions (c, b, t, τ) discovered at accelerators in the US, bosons (g, W, Z, H) in Europe ...



We have tested the Standard Model with very high precision (wealth of measurements since early '60s, in particular at accelerators)

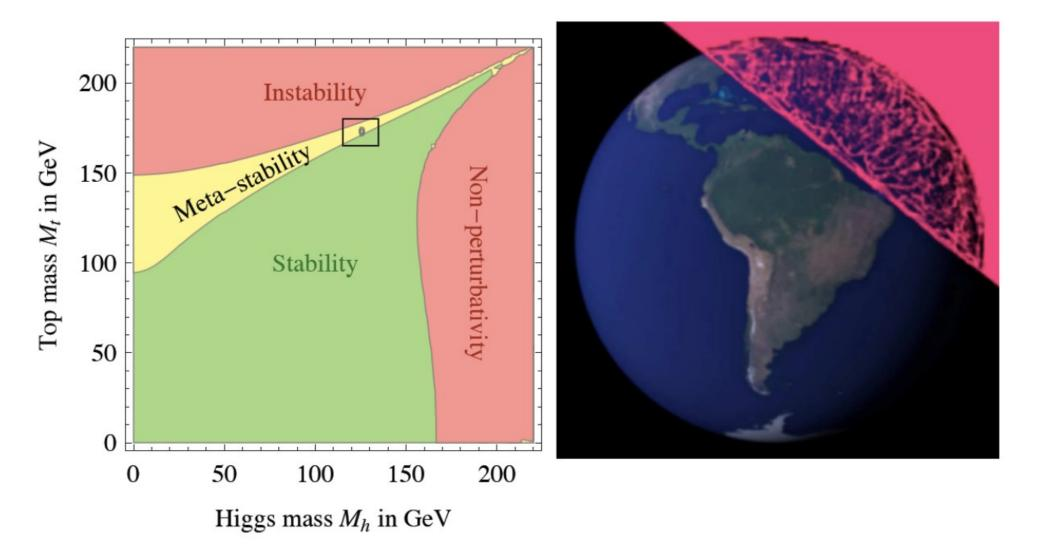
- → it works BEAUTIFULLY (puzzling ...)
- no significant deviations observed (but difficult to accommodate non-zero neutrino masses)



However: SM is not a complete theory of particle physics, as several outstanding questions remain (raised also by precise experimental observations) that cannot be explained within the SM.

These questions require NEW PHYSICS

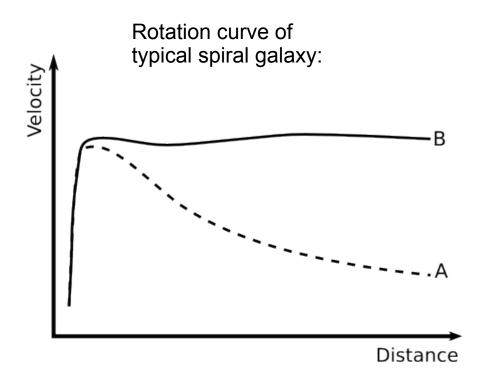
12

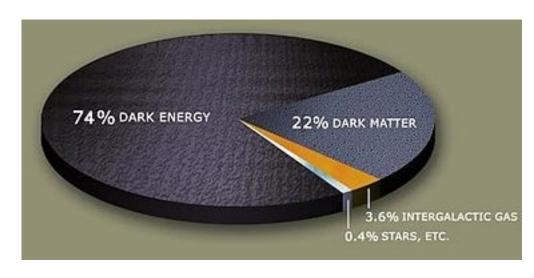


Parameters of the Standard Model [hide]			
Symbol	Description	Renormalization scheme (point)	Value
me	Electron mass		511 keV
m_{μ}	Muon mass		105.7 MeV
m_{τ}	Tau mass		1.78 GeV
m _u	Up quark mass	μ $\overline{\rm MS}=2~{\rm GeV}$	1.9 MeV
m _d	Down quark mass	μ $\overline{\rm MS}=2~{\rm GeV}$	4.4 MeV
$m_{\rm S}$	Strange quark mass	μ $\overline{\text{MS}} = 2 \text{ GeV}$	87 MeV
тс	Charm quark mass	μ $\overline{_{MS}} = m_c$	1.32 GeV
ть	Bottom quark mass	μ $\overline{_{MS}} = m_b$	4.24 GeV
mt	Top quark mass	On shell scheme	173.5 GeV
θ_{12}	CKM 12-mixing angle		13.1°
θ_{23}	CKM 23-mixing angle		2.4*
θ_{13}	CKM 13-mixing angle		0.2*
8	CKM CP violation Phase		0.995
g ₁ or g'	U(1) gauge coupling	μ $\overline{MS} = mZ$	0.357
g₂ or g	SU(2) gauge coupling	μ $\overline{MS} = mZ$	0.652
g ₃ or g _s	SU(3) gauge coupling	μ $\overline{_{MS}} = m_Z$	1.221
θqca	QCD vacuum angle		~0
V	Higgs vacuum expectation value		246 GeV
тн	Higgs mass		125.09 ± 0.24 GeV

Nineteen free parameters that need to be determined from the experiment!

Dark matter






- We know there is a physics beyond Standard model!
- Just need to look at the sky!

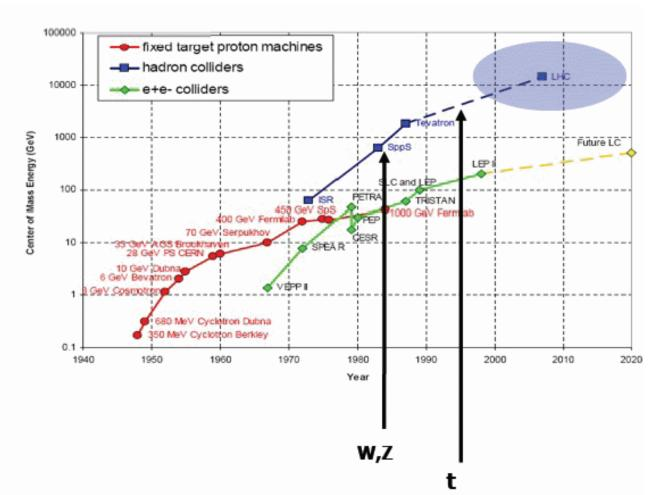
J. Bracinik

<u>Dark matter</u>



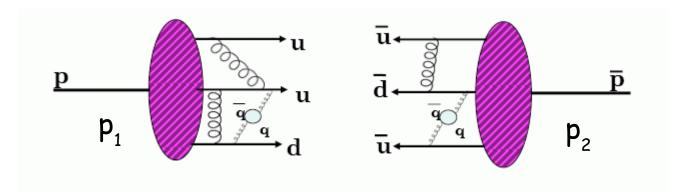
Basic kinematics of high energy hadron collisions

One accelerator with TeV energy, please...



Hadron colliders have their advantages when it comes to exploration of unknown territory (discovery physics)

Detailed look at high energy pp collision



- Protons at high energy behave as beams of pointlike particles partons
- Proton beam offers wide range of (elementary) collision energies
- Variable x (Bjorken x) gives fraction of proton energy carried by a parton:

$$\hat{x} = \frac{P_{parton}}{P_{proton}}$$

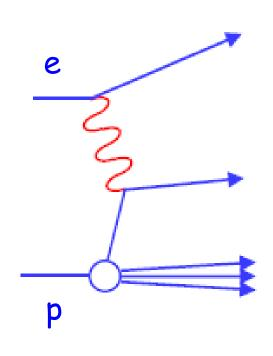
Energy of (elementary) collision is then

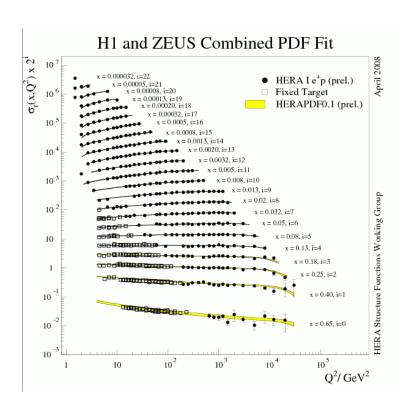
$$\sqrt{s_{elementary}} = \hat{x}_1 \hat{x}_2 \sqrt{s}$$

$$s = (p_1 + p_2)^2$$

Proton colliders offer wide range of available center-of-mass energy for elementary collisions :-)

Structure of the proton I





- Distribution of partons in the proton is well known!
- measured (mainly) in Deep Inelastic ep Scattering (DIS)
- DIS ⇔ elastic electron-quark scattering!
- Distribution of scattered electrons is very sensitive to distribution of partons in the proton

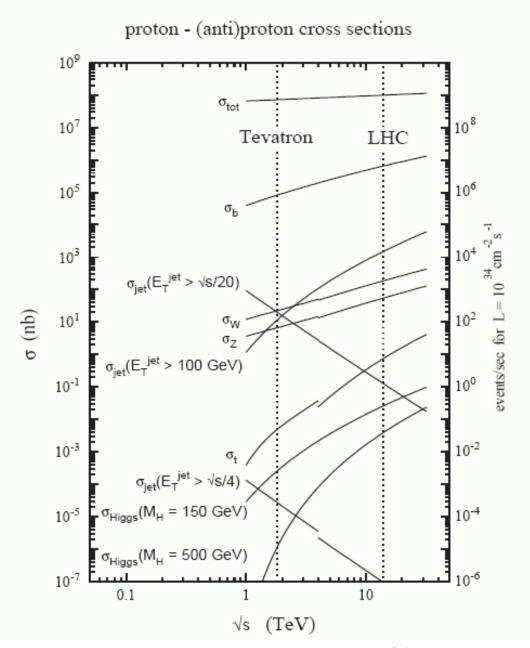
Luminosity

Energy is not enough, one needs luminosity, too...


$$N = \sigma \times L$$

N - number of events (we want) σ - cross section (given by Nature) L - luminosity (parameter of an accelerator)

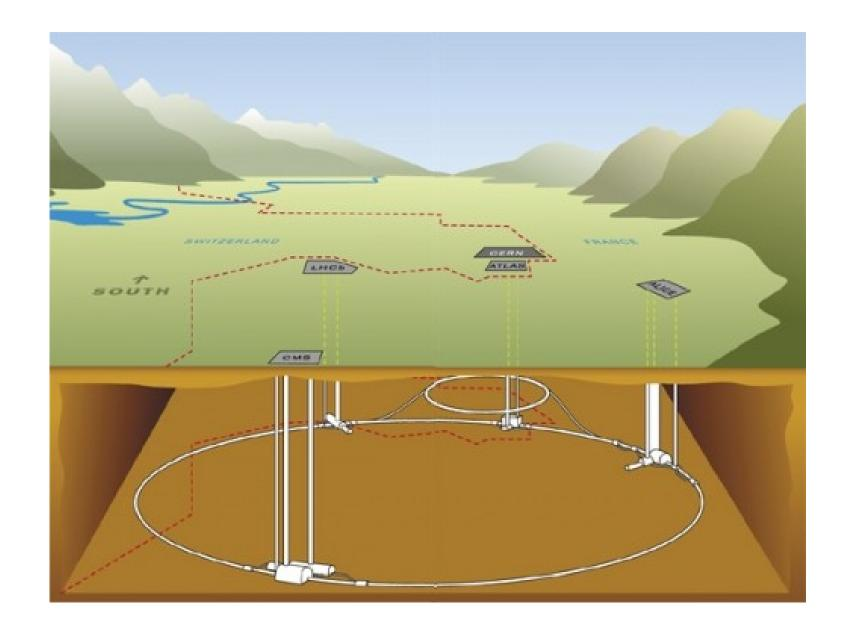
- Higgs couples mainly to particles with high mass, its cross section in pp collisions is rather small
- Need a machine with high luminosity !!!

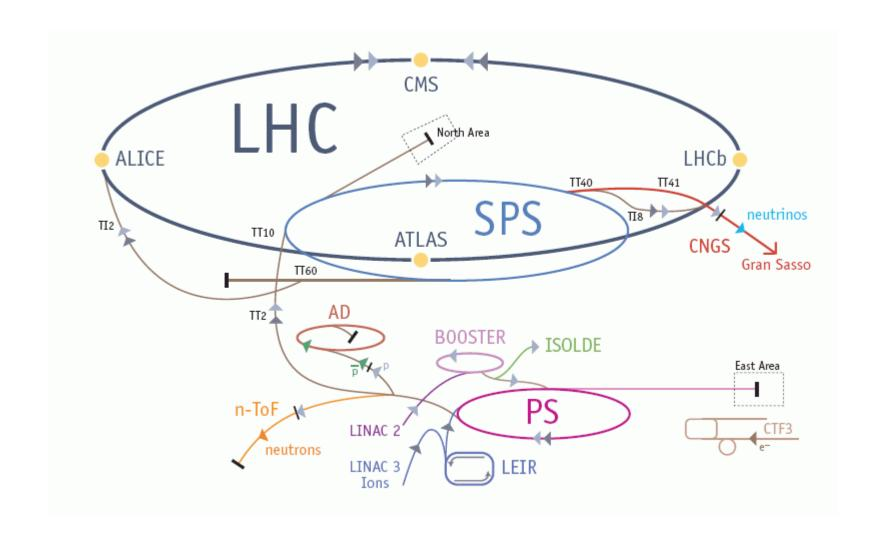


Introduction to the LHC



jb, Warwick week, May 2021







LHC nominal parameters

at collision energy

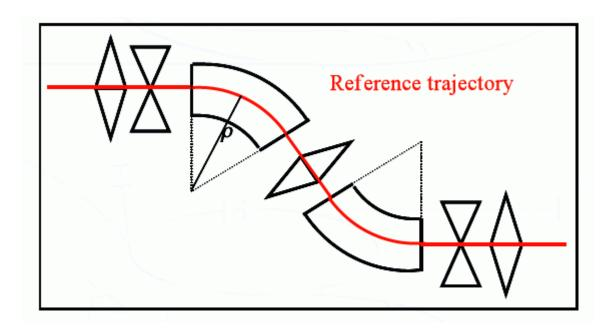
Particle type	p, Pb	
Proton energy E _p at collision	7000 GeV	
Peak luminosity (ATLAS, CMS)	1 x 10 ³⁴ cm ⁻² s ⁻¹	
Circumference C	26 658.9 m	
Bending radius ρ	2804.0 m	
RF frequency f _{RF}	400.8 MHz	
# particles per bunch n _p	1.15 x 10 ¹¹	
# bunches n _b	2808	

Particle accelerators

Accelerator: accelerate and steer particles (and collide them):

$$\vec{F} = q(\vec{E} + \vec{v} \times \vec{B}) = \vec{F}_E + \vec{F}_B$$

- Both F_E and F_B cause deflection:
- when v~c, 1T~ 3×10⁸ V/m
- Achievable E field ~ few MV/m
- Magnetic field is used in accelerators when possible (beam steering)



 $\vec{F}_{\scriptscriptstyle B} \bot \vec{v}$

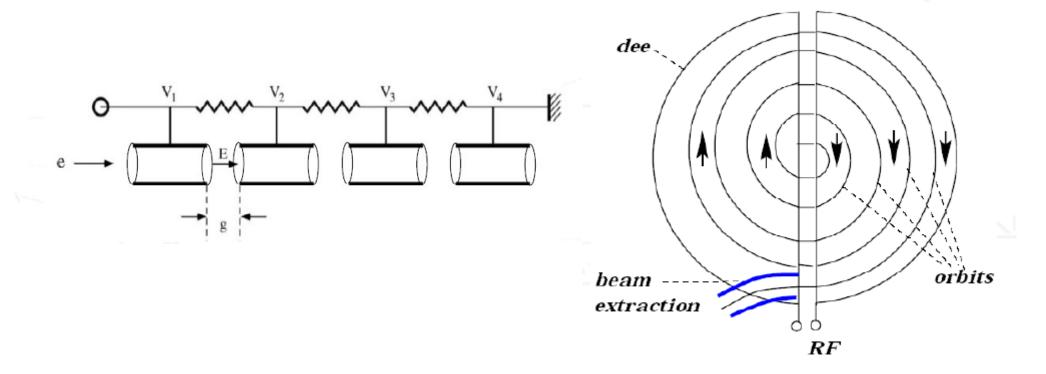
J. Bracinik

Only electric field accelerates!

Accelerating particles

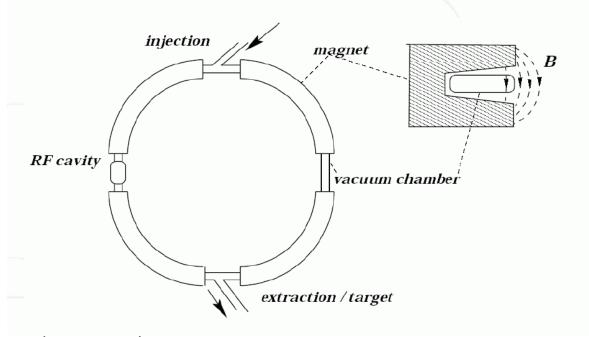
Linear (electrostatic) accelerator

Cyclotron



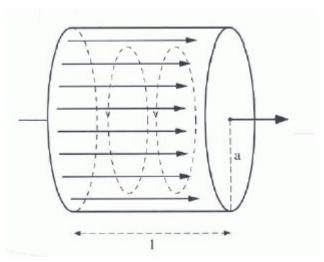
An important function of an accelerator is to accelerate ...

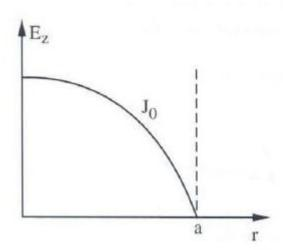
Cyclotron, betatron, synchrotron, oh my ...

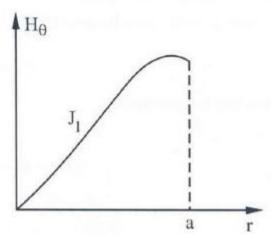


- LHC is a synchrotron!
- → (in fact most of high energy accelerators are synchrotrons, for example HERA, Tevatron, LEP, SPS, PS, ...)
- Means that particles follow the same (circular) trajectories, steered by magnets
- When accelerating, changing magnetic field
- Acceleration done by RF cavities
- Changing also frequency of accelerating (RF) field

Accelerating particles - RF cavities







- In any closed metallic box it is possible to generate electromagnetic oscillations
- For example an ideal cylindric cavity
- Many (infinite number) of solutions for E and B - oscillating modes
- The fundamental mode normally used for acceleration is named TM₀₁₀
- E_z is constant in space along the axis of acceleration, z, at any instant

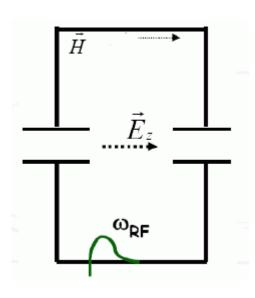
$$E_z = J_0(kr)$$

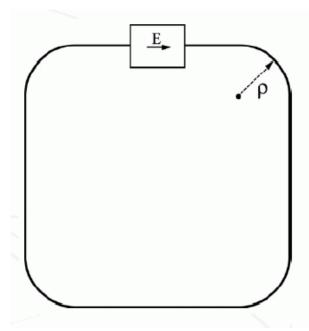
$$H_\theta = -\frac{j}{Z_0} J_1(kr)$$

$$e^{j\omega t}$$

$$k = \frac{2\pi}{\lambda} = \frac{\omega}{c} \lambda = 2,62a \quad Z_0 = 377\Omega$$

RF cavities



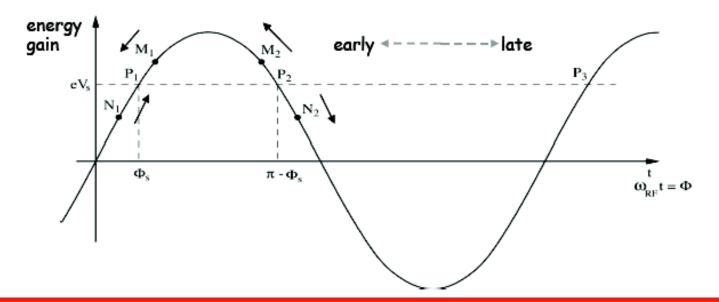


- RF power is fed into the cavity from RF power generators (for example Klystrons)
- RF power oscillates at desired frequency
- Good to have cavity with superconducting walls to minimize losses...
- Particles oscillating in the accelerator pass through the cavity many times,
 to be accelerated, they need to come at fixed phase
 - → Beam is composed of bunches with a large number of particles

Phase stability and bunches I

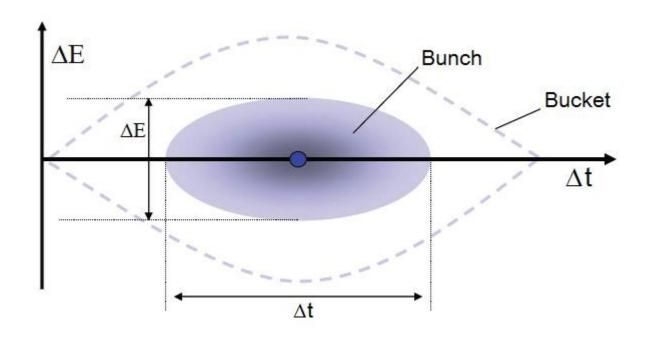
Assume the situation where energy increase is transferred into a velocity increase

Particles P_1 , P_2 have the synchronous phase.



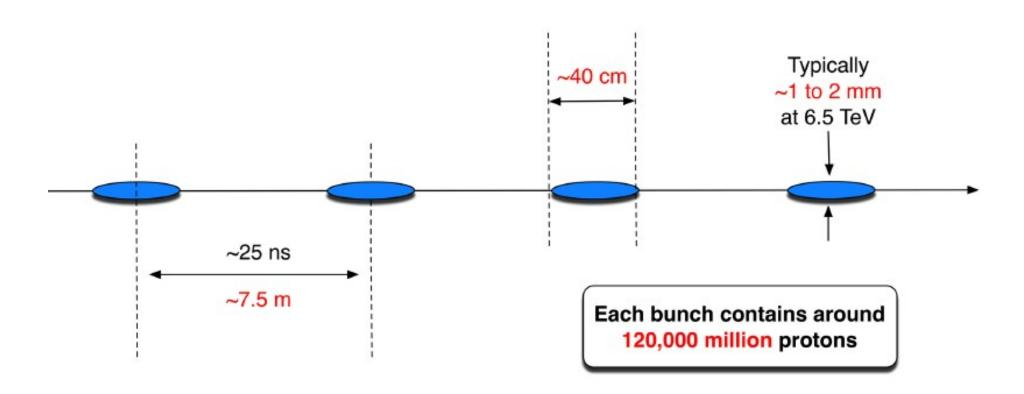
 $M_1 \& N_1$ will move towards P_1 => stable $M_2 \& N_2$ will go away from P_2 => unstable (and finally be lost)

Phase stability and bunches II



- Area of stability in phase space bunches
- Energy and phase oscillate around nominal values synchrotron oscillations
- ◆ For small amplitudes: Harmonic Oscillator
- Higher amplitudes: non-linearities

Bunches



2800 bunches per beam

LHC bunch structure - 2016

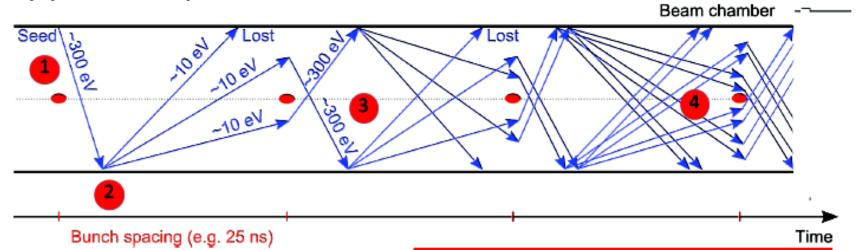
- 25 ns bunch spacing
- Nominal bunch intensity 1.15 x 10¹¹ protons per bunch



We've had some problems with the SPS beam dump which is limiting us to 2076 bunches per beam for the moment.

Electron cloud - One of the LHC Challenges

In high intensity accelerators with <u>positively charged beams</u> and <u>closely</u>
<u>spaced bunches</u> electrons liberated from vacuum chamber surface can
multiply and build up a cloud of electrons.

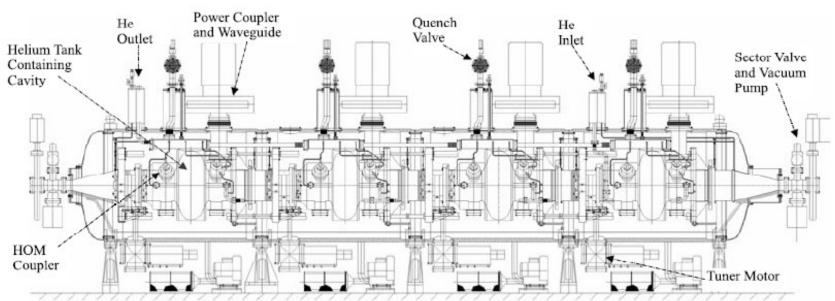


Electrons are generated through:

- Residual gas ionization
- Photo-electrons with synchrotron radiation
- Desorption from the losses on the wall

- Seed electrons accelerated by beam
- Produce secondary electrons when hitting chamber
- Secondary electrons accelerated, producing more electrons on impact
- May lead to exponential growth of electron density (multipacting)
- 5) Trailing bunches interact with cloud

Accelerating particles - LHC cavities



- 400 MHz superconducting cavity system
- 8 single-cell cavities per ring
- 1 klystron per cavity
- \bullet 4 cells are in one cryostat (4.5° K)

Maximum field 5 MV/m 2MV/cavity gives 8MeV/turn "kick" RF frequency varies from 400.789 MHz (450 GeV) to 400.790 MHz (7 TeV)

Accelerating particles - LHC cavities



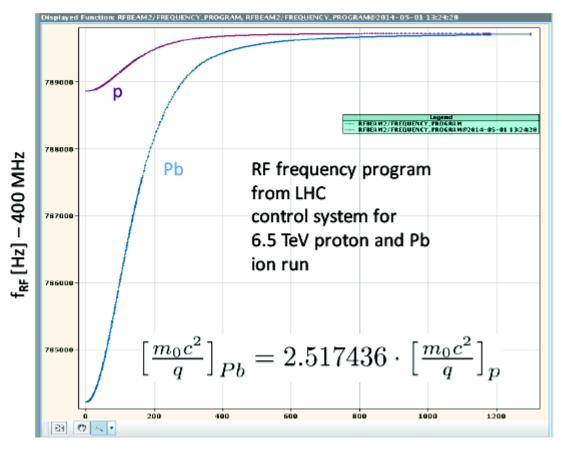
Table 4.1: The Main Beam and RF Parameters.

	Unit	Injection	Collision
		450 GeV	7 TeV
Bunch area $(2\sigma)^*$	eVs	1.0	2.5
Bunch length $(4\sigma)^*$	ns	1.71	1.06
Energy spread $(2\sigma)^*$	10^{-3}	0.88	0.22
Intensity per bunch	10 ¹¹ p	1.15	1.15
Number of bunches		2808	2808
Normalized rms transverse emittance V/H	μm	3.75	3.75
Intensity per beam	A	0.582	0.582
Synchrotron radiation loss/turn	keV	-	7
Longitudinal damping time	h	-	13
Intrabeam scattering growth time - H	h	38	80
- L	h	30	61
Frequency	MHz	400.789	400.790
Harmonic number		35640	35640
RF voltage/beam	MV	8	16
Energy gain/turn (20 min. ramp)	keV	485	
RF power supplied during acceleration/ beam	kW	~ 275	
Synchrotron frequency	Hz	63.7	23.0
Bucket area	eVs	1.43	7.91
RF (400 MHz) component of beam current	A	0.87	1.05

^{*} The bunch parameters at 450 GeV are an upper limit for the situation after filamentation, $\sim \! 100$ ms after each batch injection. The bunch parameters at injection are described in the text.

Energy ramp

The LHC can accelerate protons and heavier ions. In the past: runs with p+ and Pb⁸²⁺ For the ramp of lead ions larger frequency swing



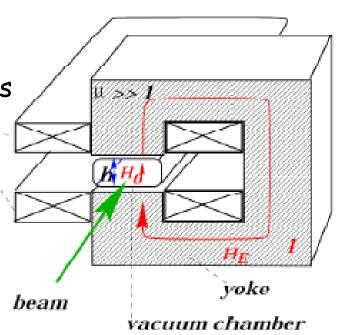
- Slow ramp (> 15min)
- Small energy gain/turn (~500keV)

Keeping particles on circle - dipoles I

- Circular accelerator deflecting forces are needed
 - Usually done with pieces of circular trajectory
 - Straight sections used to accelerate particles
 (RF) and to collide them (detectors)
 - In circular arc section bending by magnetic fields
- Dipole magnets:

$$\frac{1}{\rho} = \frac{eB}{p}$$

$$\frac{1}{\rho}[m^{-1}] = 0.3 \frac{B[T]}{p[GeV/c]}$$



Keeping particles on circle - dipoles II

Assuming:

$$B = 8.3T$$

$$p = 7000 \frac{GeV}{c}$$

$$\frac{1}{\rho} = e \frac{8.3 \, V_s / m^2}{7000 * 10^9 \, eV / c} = \frac{8.3 \, s \, 3 * 10^8 \, m / s}{7000 * 10^9 \, m^2}$$

$$\frac{1}{\rho} = 0.333 \frac{8.3}{7000} \frac{1}{m}$$


Gives:

$$\rho = 2.53 \text{ km} \qquad 2\pi \rho = 17.6 \text{ km}$$

$$\approx 66\%$$

- Need strong magnets to bend high energy beam!
- Most of LHC circumference used by dipole magnets!
- In fact this limits maximum energy of LHC beams!

LHC dipole magnets



- Edge of present technology
- NbTi superconductors used at 2° K
- Magnetic fields up to 8 T
- Two-in-one (twin bore) design for two beam in common cryostat

<u>Keeping particles on circle – dipoles</u>

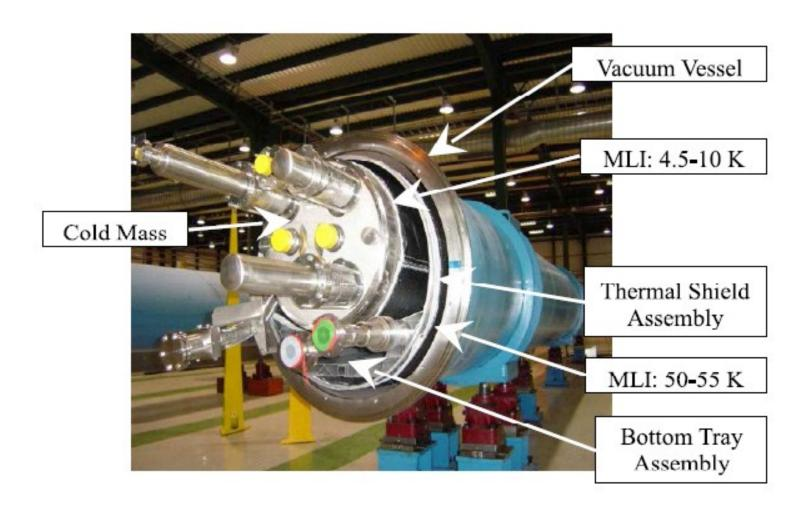
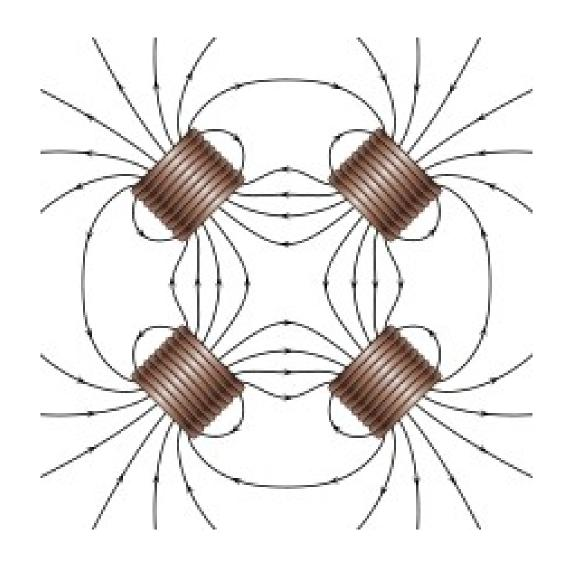


Table 3.4: Main parameters of the dipole cold mass.

	Value	Unit
Injection field (0.45 TeV beam energy)	0.54	T
Current at injection field	763	A
Nominal field (7 TeV beam energy)	8.33	T
Current at nominal field	11850	A
Inductance at nominal field	98.7	mH
Stored energy (both apertures) at nominal field	6.93	MJ
Ultimate field	9.00	T
Current at ultimate field	12840	A
Stored energy (both apertures) at ultimate field	8.11	MJ
Maximum quench limit of the cold mass (from short samples)	9.7	T
Operating temperature	1.9	K
Magnetic length at 1.9 K and at nominal field	14312	mm
Distance between aperture axes at 1.9 K	194.00	mm
Cold mass sagitta at 293 K	9.14	mm
Bending radius at 1.9 K	2803.98	m
Inner coil diameter at 293 K	56.00	mm
Number of conductor blocks / pole	6	
Number of turns / pole, inner layer	15	
Number of turns / pole, outer layer	25	
Electromagnetic forces / coil quadrant at nominal field		
Horizontal force component (inner and outer layer)	1.8	MN/m
Vertical force component (inner and outer layer)	0.81	MN/m
Electromagnetic forces / coil quadrant at ultimate field		
Horizontal force component (inner and outer layer)	2.1	MN/m
Vertical force component (inner and outer layer)	0.94	MN/m
Axial electromagnetic force at each ends at nominal field	0.40	MN
Coil aperture at 293 K	56.00	mm
Cold tube inner diameter at 293 K	50.00	mm
Cold tube outer diameter at 293 K	53.00	mm
Cold mass length at 293 K (active part)	15.18	m
Cold mass diameter at 293 K	570.0	mm
Cold mass overall length with ancillaries	16.5	m
Total mass	~ 27.5	t

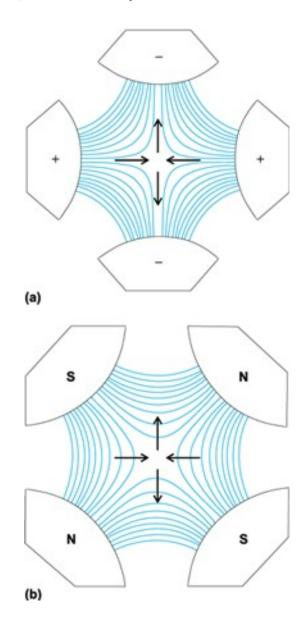
Squeezing the beam - quadrupoles I

- Want to keep particles rotating on (around) reference trajectories
- Problem to keep the beam together
 - even small disturbances
 (for example gravity)
 may lead to lost particles
- restoring force of the type F=-kx , F=-ky would keep the particles close to the ideal orbit!

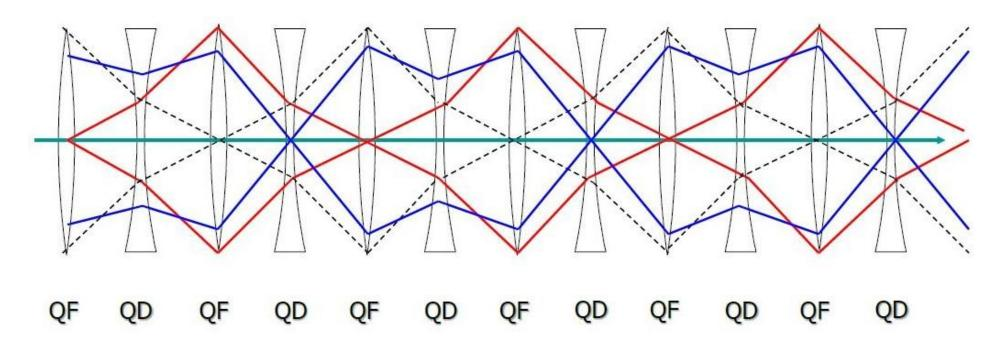


Squeezing the beam - quadrupoles II

- Magnet surfaces shaped as hyperbolas give linear field!
- \bullet B_x = -gy
- \bullet B_y = -gx
- Quadrupole magnets!
- Unfortunatelly, forces are focusing in one plane and defocusing in the orthogonal plane
- $F_{x} = -qvgx$
- \bullet $F_y = qvgy$
- Opposite focusing/defocusing is achieved by rotating the magnet by 90°



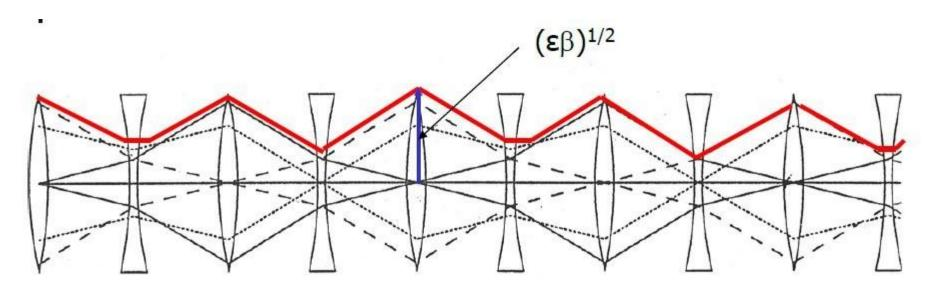
Strong focusing and FODO lattice I



Analogy with optics

- Alternating focusing and defocusing lenses give together total focusing effect in both planes
 - Strong focusing, one of big ideas in accelerator physics
- Modern accelerators using FODO (Focusing DefOcusing) structures
- Particles oscillate around nominal trajectories betatron oscillations

Strong focusing and FODO lattice II



The envelope around all the trajectories of the particles circulating in the machine is called β -function:

- Minimum at QD, maximum at QF
- Property of particular machine (beam optics)

Beam size:

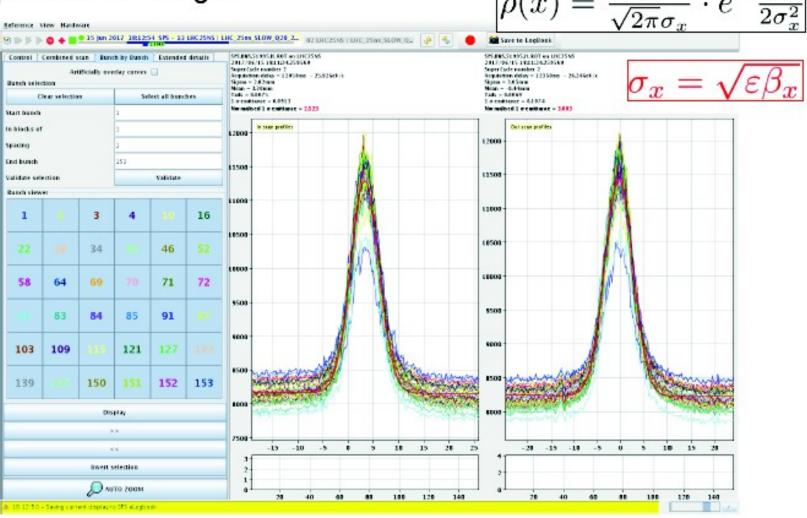
$$\sigma_{x,y} = \sqrt{\varepsilon \beta_{x,y}}$$

- ε is the emmitance of the beam:
 - describes the quality of the beam

Strong focusing and FODO lattice III

Typically particles in accelerator have Gaussian particle distribution

in position and angle.



LHC quadrupoles

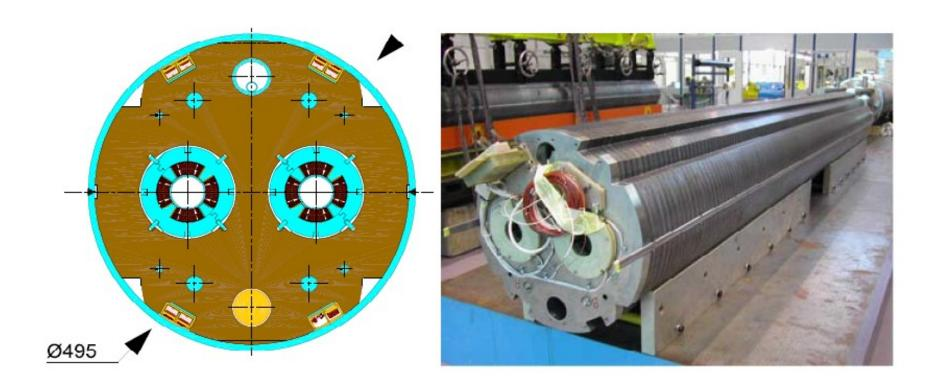
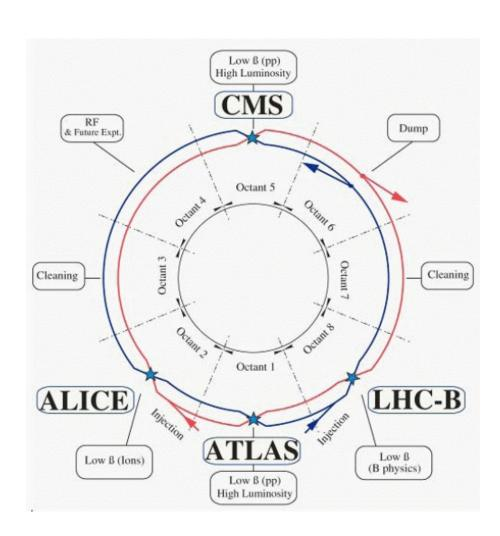


Table 3.5: Parameter list for main quadrupole magnets at 7.0 TeV.

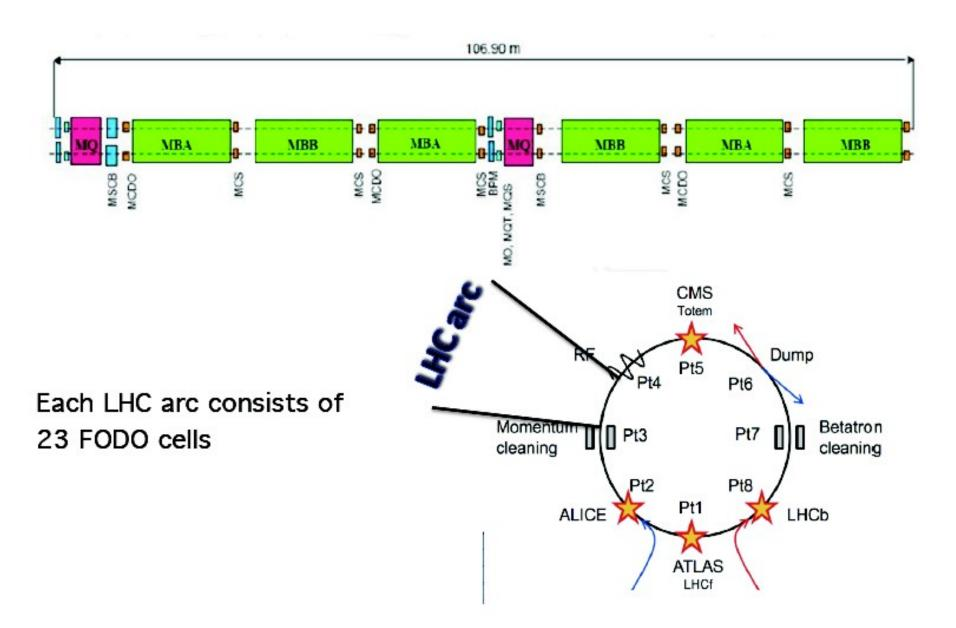
Integrated Gradient	690	T
Nominal Temperature	1.9	K
Nominal Gradient	223	T/m
Peak Field in Conductor	6.85	T
Temperature Margin	2.19	K
Working Point on Load Line	80.3	%
Nominal Current	11870	A
Magnetic Length	3.10	m
Beam Separation distance (cold)	194.0	mm
Inner Coil Aperture Diameter (warm)	56.0	mm
Outer Coils Diameter	118.44	mm
Outer Yoke diameter	452	mm
Collar Material	Austenitic Steel	
Yoke Material	Low Carbon Steel	
Yoke Length including End Plates	3250	mm
Cold Mass Length Between End Covers	5345	mm
Total Mass Including Correctors	6500	kg
Number of turns per Coil (pole)	24	
Number of turns per coil inner layer (2 blocks)	2+8	
Number of turns per coil outer layer (2 blocks)	7+7	
Cable length per coil (pole)	160	m
Cable length per two-in-one quadrupole	1280	m
Bare Cable	Same as	dipole outer layer
Insulation Thickness 1st layer	50	μm
2 nd layer	37.5	μm
3 rd layer (adhesive)	50+5	μm
Self-inductance, one aperture	5.6	mH
Stored energy, one aperture	395	KJ
Electromagnetic forces: Resultant in x-dir	537	KN
Resultant in y-dir	-732	KN
		1

LHC layout

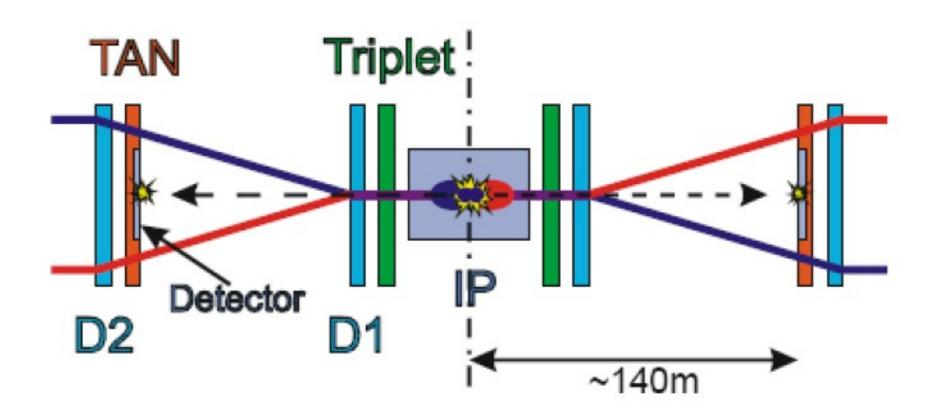
- Circumference = 26658.9 m
- 8 arcs and 8 straight sections
 - Straight section 528 mlong
 - Either experiment or "utilities"
 - Four used for experiments
 - Arcs contain magnets (LHC lattice)
 - Optimized for maximum bending power
 - Each arc cell has 8 FODO structures



The LHC FODO cell

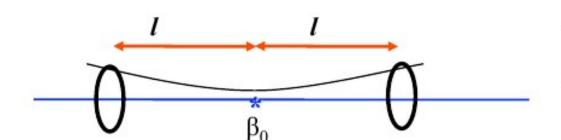


Getting particles to collide - interaction point I



Special drift: Minibeta insertion

Minibeta insertion is a symmetric drift space with a beta waist in the center of the insertion

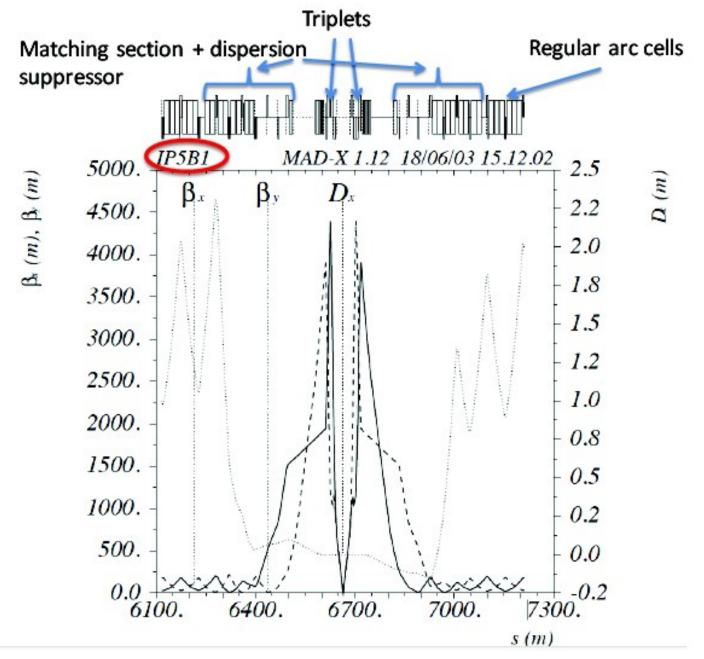


On each side of the symmetry point a quadrupole doublet or triplet are used to generate the waist.

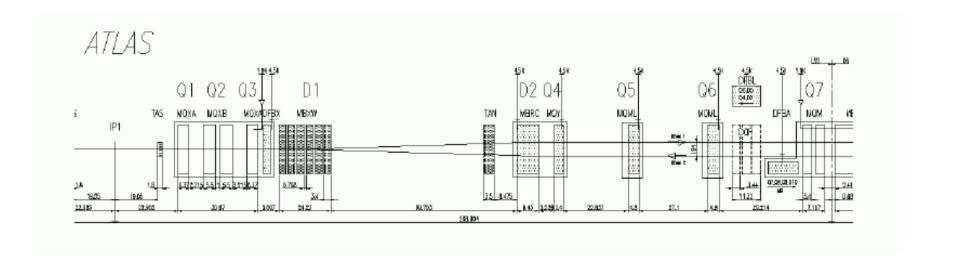
They are not part of the regular lattice.

E.g. collider experiments are located in minibeta insertions: smallest beam size possible for the colliding beam to increase probability of collisions.

Minibeta insertion - Example LHC



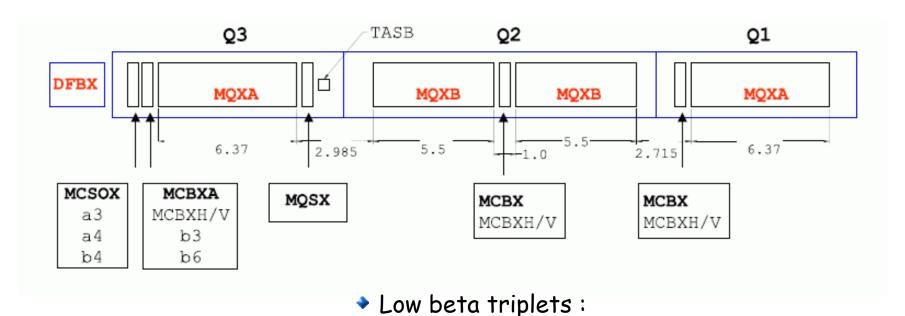
Getting particles to collide - interaction point I



Bringing beams together for collisions:

- Bend them in dedicated dipole magnets (D1, D2 on the figure)
- Then squeeze them as much as possible just before the collision point
 - Low-β triplets

Getting particles to collide - interaction point III



- → Set of quad
 - Set of quadrupole magnets designed to squeeze beam before interaction point
- $L = f \frac{n_1 n_2}{4 \pi \sigma_x \sigma_y}$
- Luminosity depends on:
- Number of particles per bunch (n1, n2)
- \bullet Bunch transverse size at the interaction point $(\sigma_{_{\! x}},\!\sigma_{_{\! y}})$
- Bunch collision rate f

And many others ...

- Vacuum system
- Beam injection system
- Beam dumping
- Pre-accelerators
- Cryogenic system
- Power distribution and protection
- Correction magnets
- Beam monitoring
- Control system

LHC in the near (and not-so-near) future

The H boson is not just ... "yet another particle"

- ☐ Profoundly different from all elementary particles discovered so far
- ☐ Related to the most obscure sector of SM
- ☐ Linked to some of the deepest structural questions (flavour, naturalness, vacuum, ...)



Its discovery opens new paths of exploration, and a very broad and challenging experimental programme

- ☐ Precision measurements of couplings (as many generations as possible, loops, ...)
- \Box Forbidden and rare decays (e.g. $H \rightarrow \tau \mu$) \rightarrow flavour structure and source of fermion masses
- □ H potential (HH production, self-couplings):
 - → EWSB mechanism (strong dynamics?)
 - → EW phase transition → baryogenesis?
- \square Exotic decays (e.g. $H \rightarrow E_T^{miss}$) \rightarrow new physics?
- ☐ Other H properties (width, CP, ...)
- Searches for additional H bosons
- **.**..

T. DIGHOTH, CERIN, 29/10/2013



2020 Strategy Update

Preamble

- Many mysteries about the universe remain to be explored: nature of dark matter, preponderance of matter over antimatter, origin and pattern of neutrino masses
- > Nature hides the secrets of the fundamental physical laws in the tiniest nooks of space and time
- > Particle Physics develops technologies to probe ever smaller distance scales (higher energies)
- > The Higgs (discovered at the LHC) is a unique particle that raises profound questions about the fundamental laws of nature
 - ✓ Higgs properties study is in itself a powerful experimental tool to look for answers
 - → electron-positron collider as Higgs factory
 - ✓ Higgs boson pair-production study is key to understanding the fabric of the universe
 - → collider with significantly higher energies than Higgs factory
- New realm of energies is expected to lead to new discoveries and provide answers to existing mysteries
- > The 2020 Strategy update aims to significantly extend knowledge beyond current limits, to drive innovative technological developments, to maintain Europe's leading role

The European vision is thus to prepare a Higgs factory, followed by a future hadron collider with sensitivity to energy scales an order of magnitude higher than those of the LHC, while addressing the associated technical and environmental challenges.

The 2020 Strategy presents exciting and ambitious scientific goals that will drive technological and scientific exploration into new and uncharted territory for the benefit of the field and of society.

19/06/2020 CERN Council Open Session 6



2020 Strategy Statements

Guide through the statements

2 statements on Major developments from the 2013 Strategy

- a) Focus on successful completion of HL-LHC upgrade remains a priority
- b) Continued support for long-baseline experiments in Japan and US and the Neutrino Platform

3 statements on General considerations for the 2020 update

- a) Preserve the leading role of CERN for success of European PP community
- b) Strengthen the European PP ecosystem of research centres
- c) Acknowledge the global nature of PP research

2 statements on High-priority future initiatives

- a) Higgs factory as the highest-priority next collider and investigation of the technical and financial feasibility of a future hadron collider at CERN
- b) Vigorous R&D on innovative accelerator technologies

Letters for itemizing the statements are introduced for identification, do not imply prioritization

- 4 statements on Other essential scientific activities
- a) Support for high-impact, financially implementable, experimental initiatives world-wide
- b) Acknowledge the essential role of theory
- c) Support for instrumentation R&D
- d) Support for computing and software infrastructure

2 statements on Synergies with neighbouring fields

- a) Nuclear physics cooperation with NuPECC
- b) Astroparticle cooperation with APPEC

3 statements on Organisational issues

- a) Global collaboration on projects in and out of Europe
- b) Relations with European Commission
- c) Open science

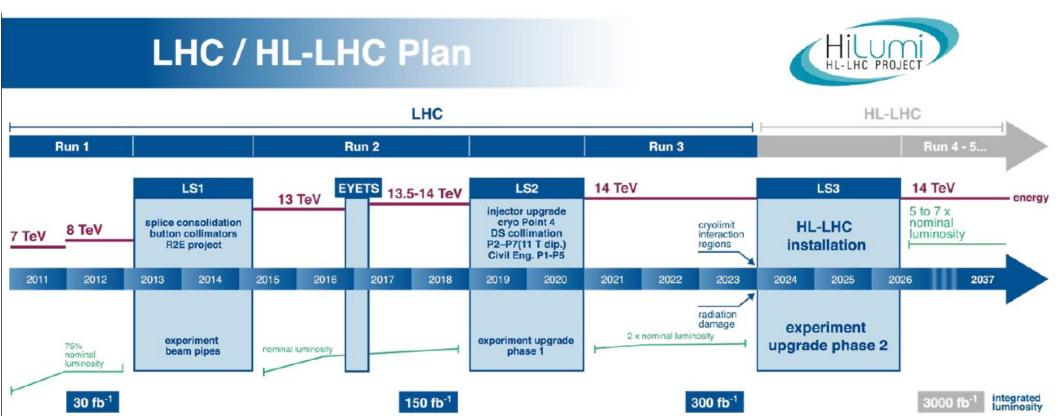
4 statements on Environmental and societal impact

- a) Mitigate environmental impact of particle physics
- b) Investment in next generation of researchers
- c) Knowledge and technology transfer
- d) Cultural heritage: public engagement, education and communication

19/06/2020

CERN Council Open Session

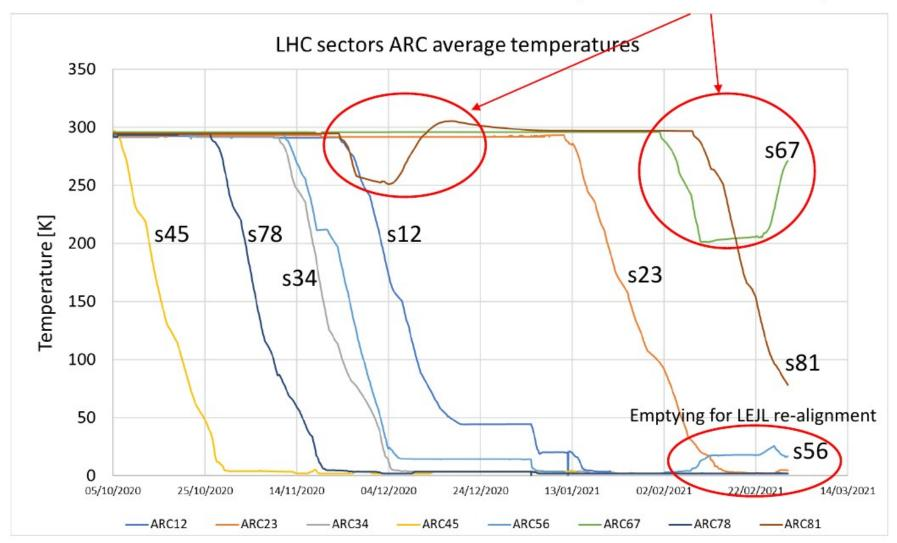
7



Cool down process

- 5 sectors are running at required conditions
- 3 sectors are in transients

Warm up for electrical short circuits repairs



Baseline 4.2 – IN WORK (optimized) Sector 78 Sector 81 P1 P18 LSS R1 P32 LSS L3 P33 LSS R3 LSS L4 LSS L5 P5 LSS L6 P6 LSS R6 LSS L7 P7 LSS L8 Final cool-down+ boil off + Ci NOV Cool-down (300-80K) Cool-down (300-80K) Cool down (80-2 () cool-down (300-80K) Cool-down (80-20K) ELQA @War JAN Gool-down (80-20k) Final cool-down+ boil off + Cryo turing pFinal Coar-down+ boil off + Cryo Cool-down (300-80K) ELQA @Cold i cool-down+ boil off + Crya tur Cool-down /300-80K1 ELQA @Cold FEB Cryo empty Cool-down (80-2007) Cool-down (300-80K) Warm-up 300K Final cool Journ+ holl off + Cryo tuning MAR Powering Tests II ELQA @Cold Cryo filling, boil off and tuning Finance of down+ boil off • Cryo tuning Powering Tests II LLCA (CCCiu APR Powering Tests II Cool-down (300-80K) Training quenches S. 78 Powering Tests II Powering Tests II Training quenches S. 45 MAY Cool-down (80-20K) Powering Tests II Finish cool-down Final cool-down+ boil off + Cryo Contingency ining quenches S. 23 Sector in Stand-by Contingency ELQA @Cold Hardware commissioning Training quenches S. 56 Sector in Stand-by Training quenches S. 81 Ready for beam Sector in Stand-by Ready for beam Contingency Ready for beam Powering tests Contingency Powering Tests II ector in Stand-by Sector in Stand-by Ready for beam Sector in Stand-by Dipole training quenches Ready for beam Ready for beam AUG Recommissioning LLRF and ector in Stand-by Beam test PILOT BEAM s.67 sequence optimized Maintenance Powering test phases durations modified Annual maintenance Point 5 lift replacement starting date delayed DEC iQPS card replacements schedule to be reviewed YEAR END CLOSURE IAN FEB

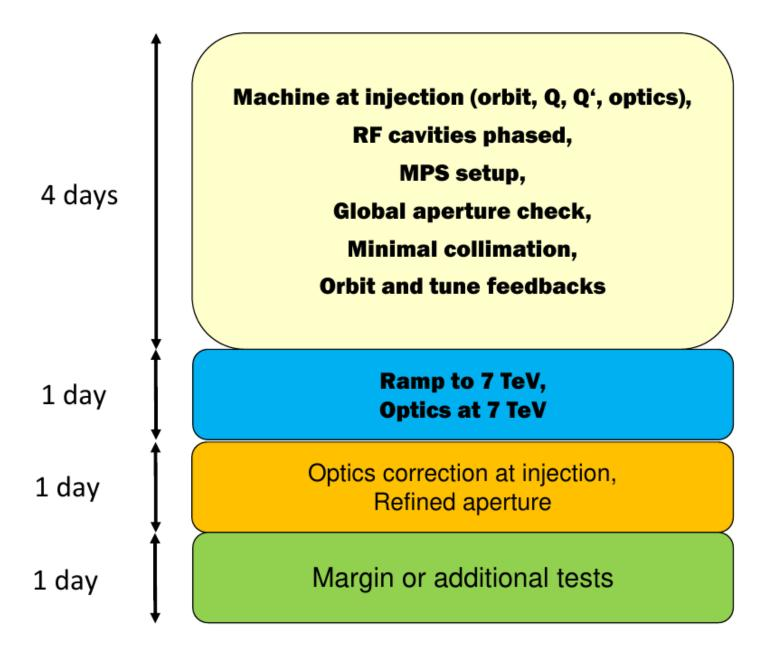
Mike Lamont, 3/3/2021

https://indico.cern.ch/event/998052/contributions/4192869/attachments/2200574/3721850/LHC-status-LHCC-Mar21.pdf

Recommissioning with beam

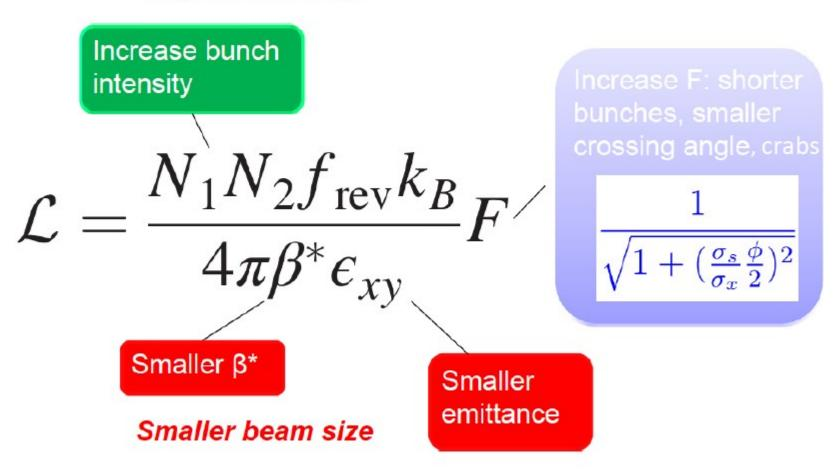
Possible beam test outline

Availability of >= 80% required !



HL-LHC, luminosity upgrade

Higher intensity




Hard squeeze ...

	2016	HL-LHC
β*	40 cm	15 cm
Beam size at IP (sigma)	17 um	7 um
β at triplet	~4.5 km	~20 km
Beam size at triplet	1.5 mm	2.6 mm
Crossing angle	370 urad	590 urad

The reduction in beam size buys a factor of 1.6 in luminosity but:

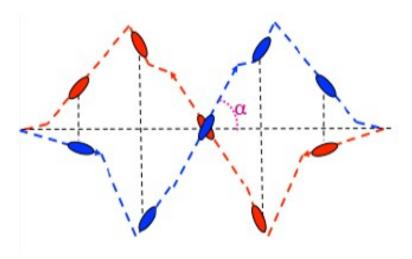
- Bigger beams in inner triplets and so
- Larger crossing angle
- And thus larger aperture in inner triplets is required.

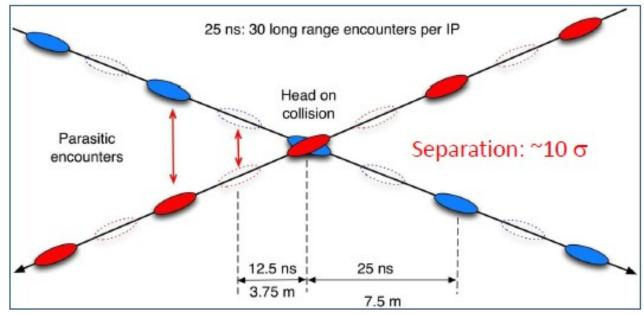
New, wide-aperture quadrupoles



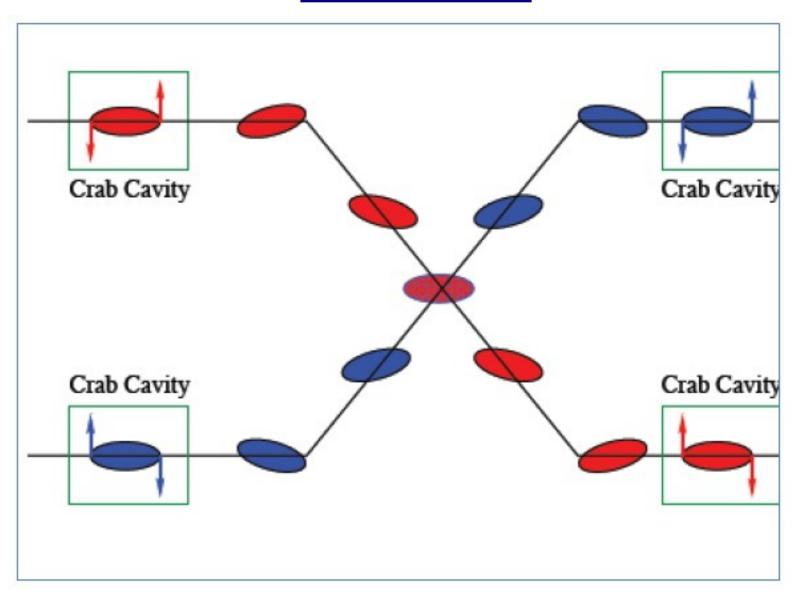
Requires new, Nb₃Sn technology

Current LHC, operation with crossing angle





HL-LHC, crossing angle compensation using crab cavities



Crab Cavity

- Create a oscillating transverse electric field
- Kick head and tail of the bunch in opposite directions
- Serving to mitigate the effect of the crossing angle at the IP

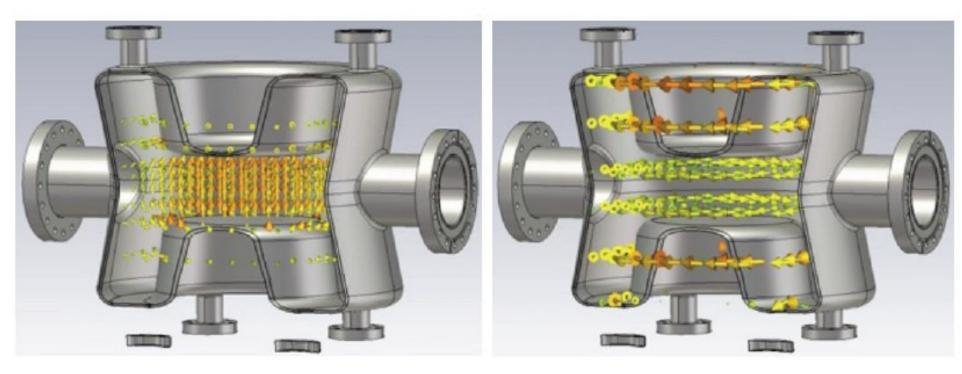
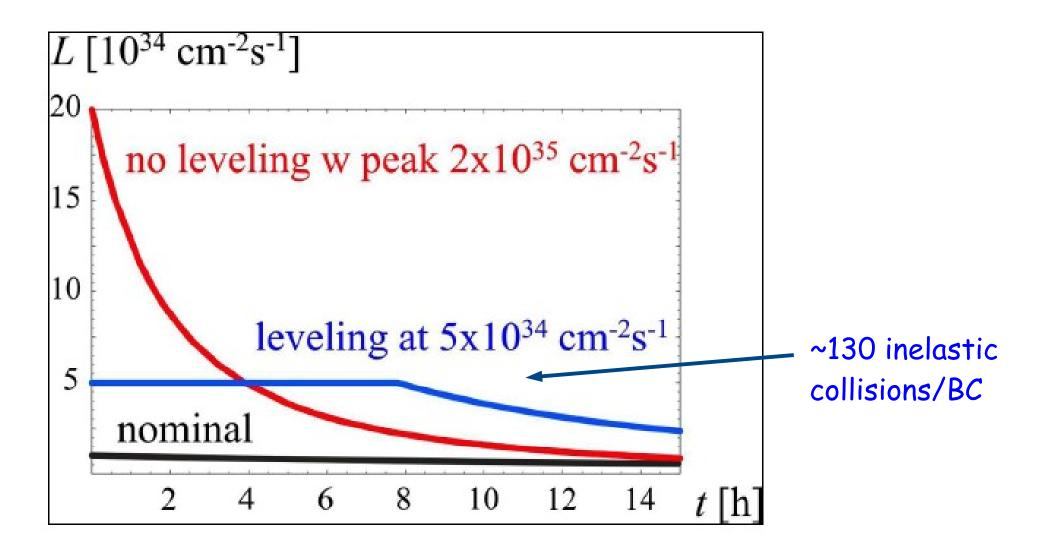
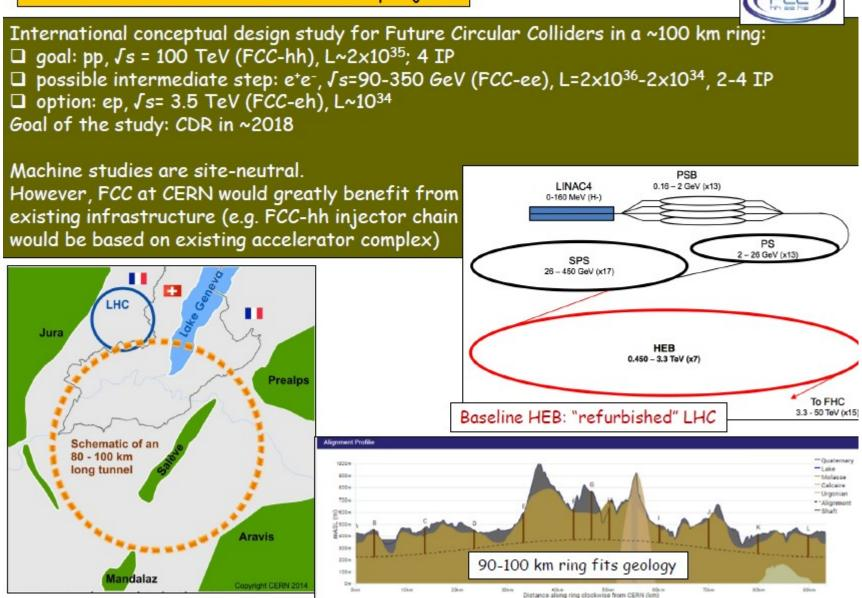


Figure 4. Electric (left) and magnetic (right) field distributions inside the DQWCC.

Luminosity leveling



Circular colliders: the CERN FCC project



Conclusions and outlook

- Elementary particle physics is in very exciting period indeed!
- *LHC Runs 1 and w were very successful!!
- At the moment preparing for Run 3, hopefully early 2022
- Long-term future of particle physics at CERN is bright !!!!

Slides that were not good enough to make it in to the talk

LHC - 2015

- Target energy: 6.5 TeV
 - to be confirmed at end of powering tests!!!
- Bunch spacing: 25 ns
 - strongly favored by experiments (pile-up limit around 50)
- Beta* in ATLAS and CMS: 80 to 40 cm

Energy

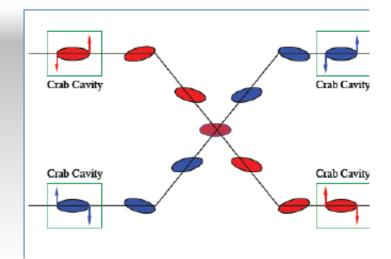
- Lower quench margins
- Lower tolerance to beam loss
- Lower intensity set-up beams
- Hardware closer to maximum (beam dumps, power converters etc.)

25 ns

- Electron-cloud
- UFOs
- More long range collisions
- Larger crossing angle, higher beta*
- Higher total beam current
- Higher intensity per injection

How?

- Beam from injectors
 - High bunch population, low emittance, 25 ns beam
- Lower beta* (~15 cm)
 - New inner triplet magnets wide aperture Nb₃Sn
 - Large aperture NbTi separator magnets
 - Novel optics solutions
- Crossing angle compensation
 - Crab cavities
- Dealing with the regime
 - Collision debris, high radiation
 - High machine availability
 - Beam stability, losses etc.

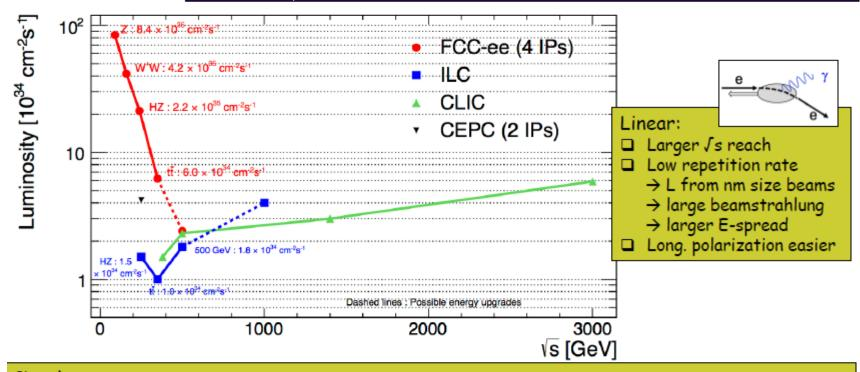


HL-LHC: key 25 ns parameters

Protons per bunch	2.2 x 10 ¹¹
Number of bunches	2750
Normalized emittance	2.5 micron
Beta*	15 cm
Crossing angle	590 microrad
Geometric reduction factor	0.305
Virtual luminosity	2.4 x 10 ³⁵ cm ⁻² s ⁻¹
Levelled luminosity	5 x 10 ³⁴ cm ⁻² s ⁻¹
Levelled <pile-up></pile-up>	140

Future e⁺e⁻ colliders


√s (GeV)	Main physics goals
90	Z-pole precision EW measurements beyond LEP, SLC
160	WW precision physics (mass at threshold)
250	H precision physics (HZ)
~350	H (HZ, Hvv) and top (mass, couplings) precision physics
500-3000	ttH, HH (self-couplings), direct searches for new physics



Circular:

- Large number of circulating bunches → high L (increases at lower \(\infty \) as less SR → spare RF power used to accelerate more bunches). Note: need top-up injection ring to compensate fast L burn-off (lifetime ~ 30')
- Several interaction regions possible
- Precise E-beam measurement from resonant depolarization

Searches for physics beyond SM



Haven't found anything, but keep searching ...

Structure of the proton II

Inclusive DIS cross section:

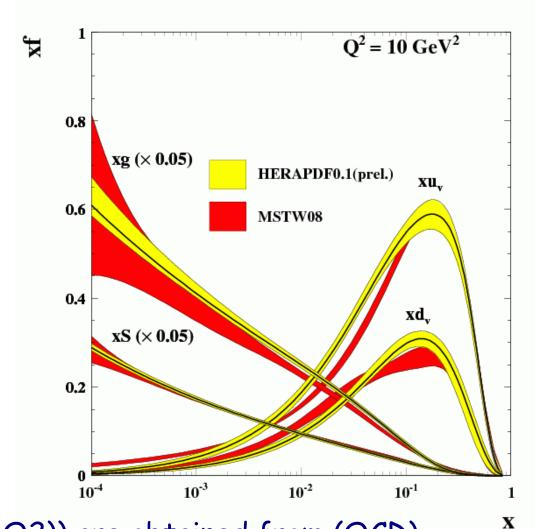
$$\frac{d^2\sigma_{ep\to eX}}{dx\,dQ^2} = \frac{4\pi\alpha^2}{xQ^4}(y^2xF_1(x,Q^2) + (1-y)F_2(x,Q^2))$$

- Q virtuality of exchanged photon
- → x Bjorken x

In Leading Order:

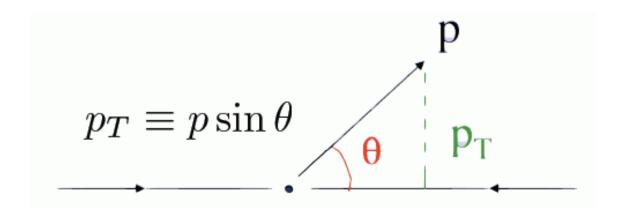
$$F_{2}(x,Q^{2}) = 2xF_{1}(x,Q^{2})$$

$$= x\sum_{q} e_{q}^{2} (q(x,Q^{2}) + \overline{q}(x,Q^{2}))$$



Parton distributions (q(x,Q2)) are obtained from (QCD) fits to cross section of various processes (ep NC, CC, high P_{τ} jet production, ...)

Kinematics of produced particles I



We are interested in momentum of produced particles:

- Could use px,py,pz ...
- Geometry of collision is cylindrical, can use cylindrical coordinates
 - **→** P, θ, φ
- Physics is symmetric in phi
- The fact that collisions are not collisions between pointlike particles complicates kinematic analysis
 - → Total longitudinal momentum of elementary collision is not known
 - \rightarrow Transversal momentum(P_{τ}) is conserved (and used very often)

Produced particles - kinematics II

→ Usually do not use P and θ , but rapidity:

$$y = \frac{1}{2} \ln \left(\frac{E + p_Z}{E - p_Z} \right)$$

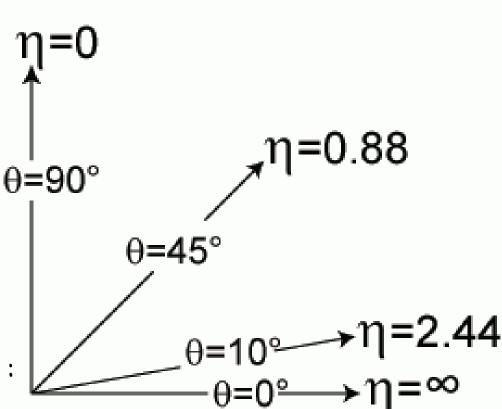
Rapidity interval ∆y and P_T are invariant with respect to Lorentz boosts along beam direction!

$$m_T^2 = m^2 + p_T^2$$

$$E = m_T \cosh(y) \qquad p_z = m_T \sinh(y)$$

• For zero mass particles (or high p) rapidity is equal to pseudorapidity η :

$$\eta = -\ln\left(\tan\left(\frac{\theta}{2}\right)\right)$$



Production of massive particles

Two partons (with x1, x2) inside of two protons (with p proton A, p proton B) collide, create a heavy (new!) particle with mass M and rapidity y_M

$$M^{2} = (x_{1} p_{proton A} + x_{2} p_{proton B})^{2}$$
 $x_{1} x_{2} = \frac{M^{2}}{S}$

- Higher x means higher M
- ◆ To produce mass of 100 GeV with accelerator running at 14 TeV requires x=0.007
- \bullet To produce mass of 5 TeV requires x = 0.36

$$p_{zM} = m_T sh(y_M) \rightarrow M sh(y_M) \qquad x_1 = \left[\frac{M}{\sqrt{s}}\right] \exp(y_M)$$

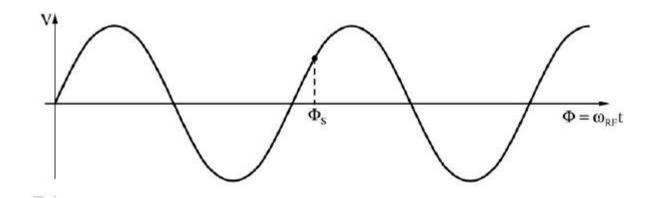
$$p_{zM} = p_{z part on 1} - p_{z part on} = (x_1 - x_2) \frac{\sqrt{s}}{2} \qquad x_2 = \left[\frac{M}{\sqrt{s}}\right] \exp(-y_M)$$

 To produce M at zero rapidity we need partons with same x, going to higher rapidities of particle M means one parton at higher x, the other one at smaller x

A consequence of phase stability

Longitudinal stability - particle that comes earlier gets accelerated less:

$$\frac{\partial V}{\partial t} > 0 \Rightarrow \frac{\partial E_Z}{\partial z} < 0$$

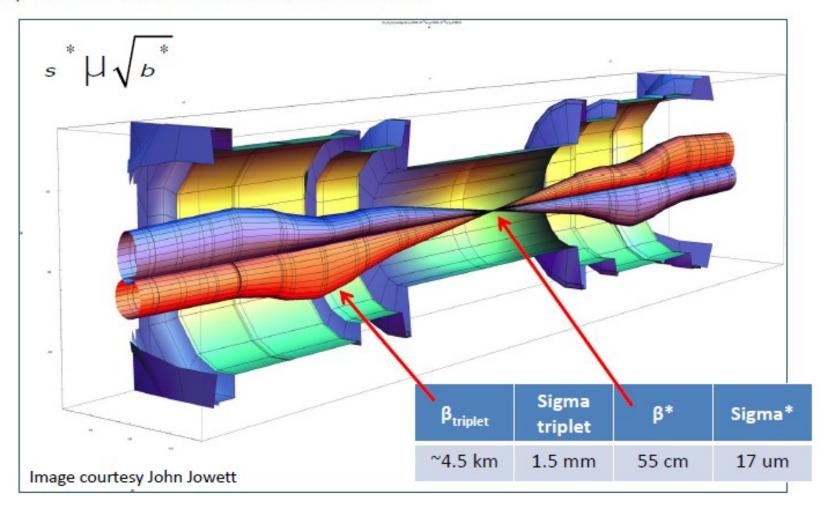


$$\nabla \cdot \vec{E} = 0 \implies \frac{\partial E_x}{\partial x} + \frac{\partial E_z}{\partial z} = 0 \implies \frac{\partial E_x}{\partial x} > 0$$

- Maxwell equations show that this leads to de-focusing in transverse direction...
- Want to keep beam profile small, too ...
- → Need some magnets ...

Squeeze in ATLAS

- Lower beta* implies larger beams in the triplet magnets
- Larger beams implies a larger crossing angle
- Aperture concerns dictate caution



Requirement: Lorentz force increases as a function of distance from design trajectory

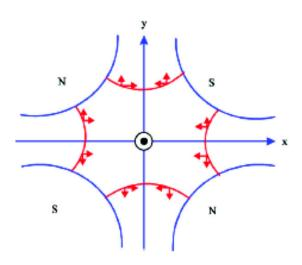
E.g. in the horizontal plane

$$F(x) = q \cdot v \cdot B(x)$$

We want a magnetic field that

$$B_y = g \cdot x$$
 $B_x = g \cdot y$

→ Quadrupole magnet



The red arrows show the direction of the force on the particle

Gradient of quadrupole

$$g = \frac{2\mu_0 nI}{r^2} \left[\frac{T}{m} \right]$$

Normalized gradient, focusing strength

$$k = \frac{g}{p/q} [m^{-2}]$$

The emittance at LHC injection energy 450 GeV: ϵ = 7.3 nm

At 7 TeV:
$$\varepsilon$$
 = 0.5 nm $arepsilon_{7TeV} = arepsilon_{450GeV} rac{\gamma_{450GeV}}{\gamma_{7TeV}}$

Normalized emittance: $\epsilon^* = 3.5 \mu m$ Normalized emittance preserved during acceleration.

And for the beam sizes:


At the location with the maximum beta function ($\beta_{max} = 180$ m):

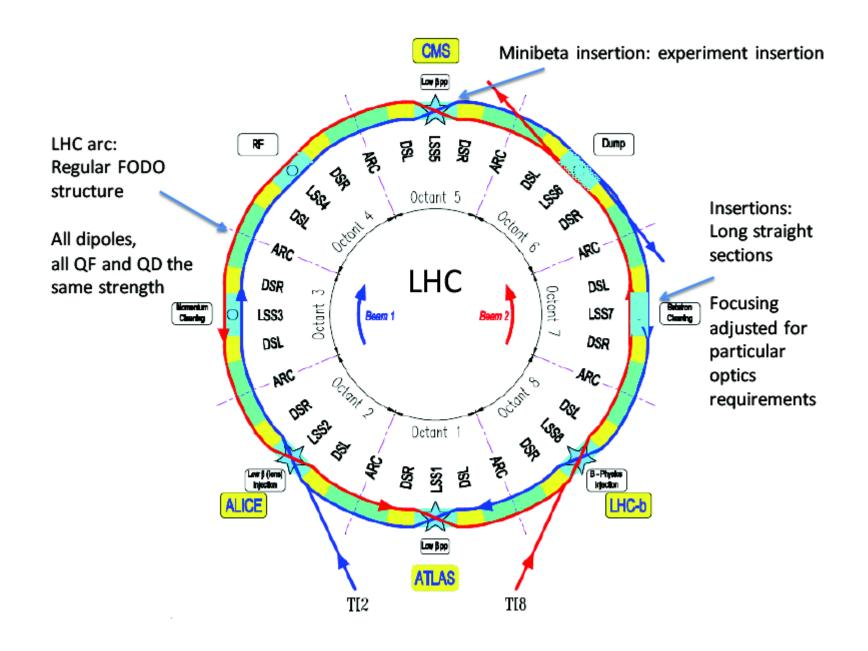
$$\sigma_{450\text{GeV}} = 1.1 \text{ mm}$$

$$\sigma_{7TeV}$$
 = 300 μ m

Aperture requirement: $a > 10 \sigma$

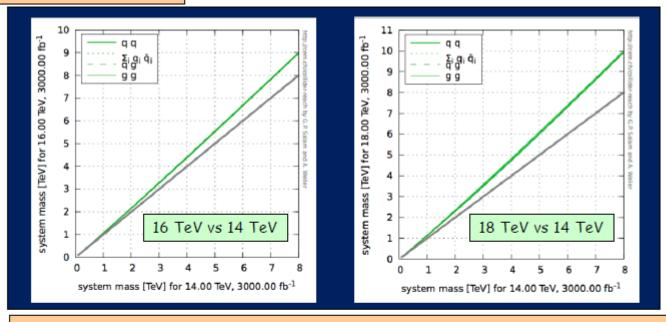
Vertical plane: 19 mm \sim 16 σ @ 450 GeV





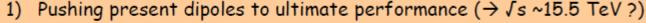
High Energy LHC???

Higher \sqrt{s} in the LHC tunnel?



Various options, with increasing amount of HW changes, technical challenges, cost, and physics reach





- 2) 1) + replacing 30% of present dipoles with higher-field magnets: B=11 T $\rightarrow Js \sim 16.5 \text{ TeV}$ B=14 T $\rightarrow Js \sim 18.5 \text{ TeV}$
- □ HE-LHC: filling existing 16-20 T magnets $\rightarrow \sqrt{s}$ = 26-33 TeV
 - -- strongly motivated if new physics discovered at the LHC/HL-LHC
 - -- demonstration of technology in view of future higher-Epp colliders
 - -- would capitalize on existing tunnel and infrastructure
 - -- magnets might be reused in a bigger tunnel ??



These options are being studied (physics case, technical feasibility, cost, time scale) in time for next round of European Strategy (~2018/2019)