Mapping quark-hadron deconfinement for hot, dense, rotating matter under magnetic field

Gaurav Mukherjee



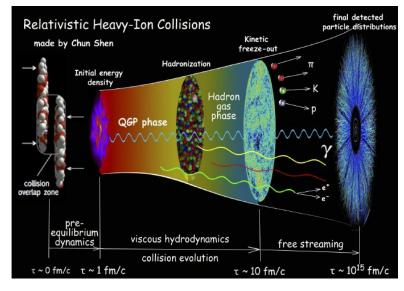
BARC-HBNI, Mumbai



20 August, 2024

Outline of the talk

- Quark-gluon plasma, **confinement-deconfinement**, hadronization
- Ubiquity of **rotation** and **magnetic fields** for different systems and scales
- Augment the planar phase diagram, zooming in on **quark-hadron transition**
- Thermodynamics, equation of state, sound speed, deconfinement temperature
- Results: quark-hadron deconfinement in the augmented QCD phase diagram
- Applicability and outlook: Conclusions




Confinement $^{\sim}$ 1 fm

Deconfinement ~ 10 fm







What happens to confinement-deconfinement in special situations?

Like circumstances leading to swirling currents and strong external fields

Where are such extreme conditions relevant?

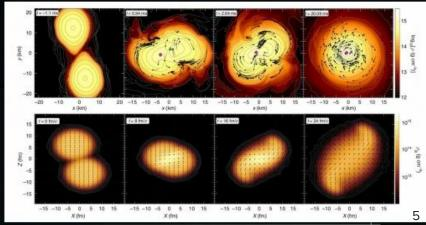
UltraRelativistic Heavy Ion Collisions (URHIC)

- Highly length-contracted heavy ion 'discs' collide to form fireball
- Nuclear matter transitions to QGP phase after collision

Depiction of an Off-central collision

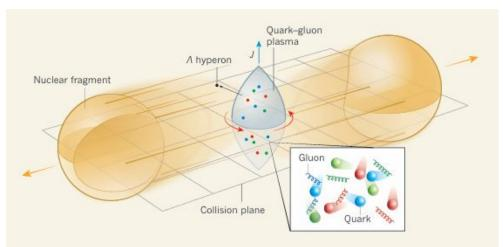
Depiction of a Central collision

- System cools and expands
- Hadronization takes place due to confinement of the QCD color charges

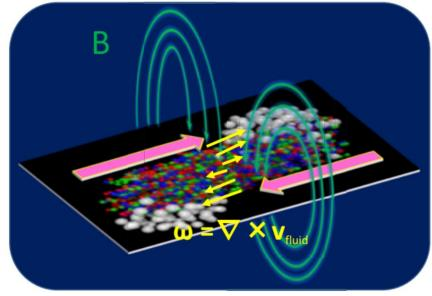


Nature Physics | VOL 15 | OCTOBER 2019 | 1040-1045

Heavy-ion collisions: parallel global rotation and magnetic field for a generic non-central impact

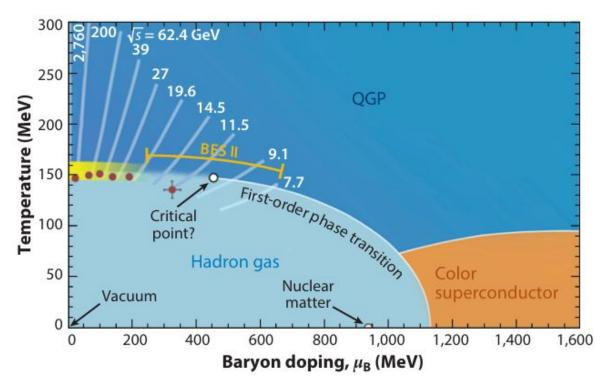


Nature 548, 34-35 (2017)



K.Hattori, Y.Yin, Nuclear Physics A 967(2017)768-771

The QCD phase diagram



Busza et al., Annu. Rev. Nucl. Part. Sci. 2018. 68:339–76

What systems traverse the different regions of the phase diagram?

- HICs & the early universe (hot)
- Neutron star cores (cold, dense)
- Neutron star mergers (hot, dense)

How can we probe the phase diagram?

Experimental handle: HIC and experimental control knobs

Aim: a more comprehensive phase diagram (new axes!)

• Explore **QCD phase structure** in (vorticity + magnetic field) augmented setting

Phase diagram to be augmented

- Hot [T], Dense [μ_B]
- Vorticity [ω], Magnetic field [eB]
- ▶ Magnetic field, $eB \sim 6 m_{\pi}^2 \sim 0.12 \text{ GeV}^2$
- ▶ Angular velocity, $\omega \sim 0.1 \text{ fm}^{-1} \sim 0.02 \text{ GeV}$

To get the full picture, where rotation parametrized by *vorticity* or *angular velocity*, and *magnetic field* may be *non-zero simultaneously* and included along with the *temperature* and net *baryon density* axes

Strategy to identify deconfinement

• A drastic rise in thermodynamic quantities (like the **entropy density**) at deconfinement:

Hagedorn limiting temperature

[See: K. Fukushima, Phys. Lett. B 695 (2011) 387–391]

- Hadro-chemical freeze-out curves determined by universal freeze-out conditions
 - Framework of statistical hadronization

aka Hadron Resonance Gas or HRG model

- Dip in the squared speed of sound vs. temperature
- Unique temperatures where minima occur
- Crossover nature does not let the speed of sound go all the way to zero

Statistical Hadronization Model aka Hadron Resonance Gas Model

Thermodynamics from partition function

$$\frac{P}{T^4} = \frac{1}{T^3} \frac{\partial \ln[Z(V, T, \mu)]}{\partial V}$$

$$\ln[Z(T, V, \boldsymbol{\mu})] \approx \sum_{i \in \text{mesons}} \ln[Z_{m_i}(T, V, \boldsymbol{\mu}_Q, \boldsymbol{\mu}_S)] + \sum_{i \in \text{baryons}} \ln[Z_{m_i}(T, V, \boldsymbol{\mu}_B, \boldsymbol{\mu}_Q, \boldsymbol{\mu}_S)]$$

Nature 561 (2018) 7723, 321-330

Only two free parameters are needed: (T,μ_B) . Volume cancels if particle ratios n_i/n_j are calculated. If yields are fitted, it acts as the third free parameter.

Valid and successful description below the deconfinement temperature

Attractive interactions are mediated via resonances.

Non-interacting hadron resonance gas thus serves as a good approximation for an interacting hadron gas.

Statistical Hadronization model under <u>rotation</u>

A quantum relativistic gas of all known hadrons and resonances under **global rigid rotation** within a cylindrical boundary obeying the causality bound

$$p_i^{\pm} = \pm \frac{T}{8\pi^2} \sum_{\ell=-\infty}^{\infty} \int dk_r^2 \int dk_z \sum_{\nu=\ell}^{\ell+2S_i} J_{\nu}^2(k_r r)$$
$$\times \log \left\{ 1 \pm \exp[-(\varepsilon_{\ell,i} - \mu_i)/T] \right\}$$
$$\varepsilon_{\ell,i} = \sqrt{k_r^2 + k_z^2 + m_i^2} - (\ell + S_i)\omega$$

Rotation induces an effective chemical potential

Causality bound: a constraint from the finite speed of light

$$R \omega \leq 1$$
$$\varepsilon \geq \frac{\xi_{\ell,1}}{R} \geq \xi_{\ell,1} \omega$$

Boundary condition important

$$\int dk_r^2 \to \int_{(\Lambda_\ell^{\rm IR})^2} dk_r^2$$
$$\Lambda_\ell^{\rm IR} = \xi_{\ell,1} \omega$$

Y.Fujimoto, K.Fukushima, Y.Hidaka, Physics Letters B 816 (2021) 136184

Deconfining phase boundary under rotation

Y. Fujimoto, K. Fukushima and Y. Hidaka

Physics Letters B 816 (2021) 136184

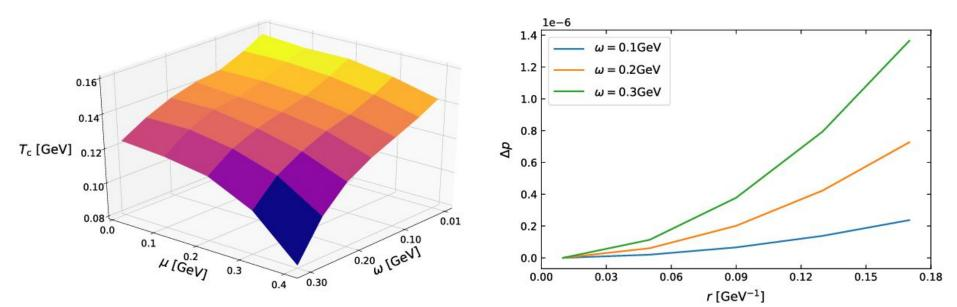


Fig. 2. Deconfinement transition surface as a function of the baryon chemical potential μ and the angular velocity ω .

Fig. 3. Δp as a function of *r* for three different values of ω .

Inhomogeneity from centrifugation

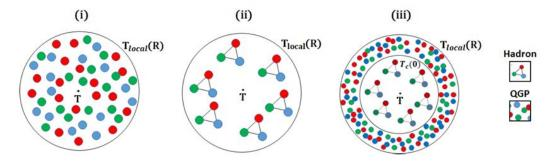


Fig. 2. Configurations of rotating QCD matter in the region $0 < \rho < R$. i) QGP without phase transition for $T > T_c(0)$. ii) Only hadronic matter for $T_c(0) > T_{local}(R)$. iii) Phase transition at ρ_c when $T_{local}(\rho_c) = T_c(0)$.

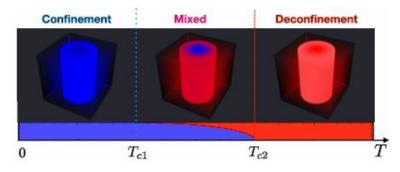


FIG. 7. Illustration of the confining, mixed, and deconfining phases of the uniformly rotating system at finite temperature.

Braga, Junqueira, Physics Letters B 848 (2024) 138330

Spatial **inhomogeneity** in the confined and deconfined phases from rotation even in a continuous crossover transition may manifest

Chernodub, Physical Review D 103, 054027 (2021)

Statistical Hadronization model under magnetic field

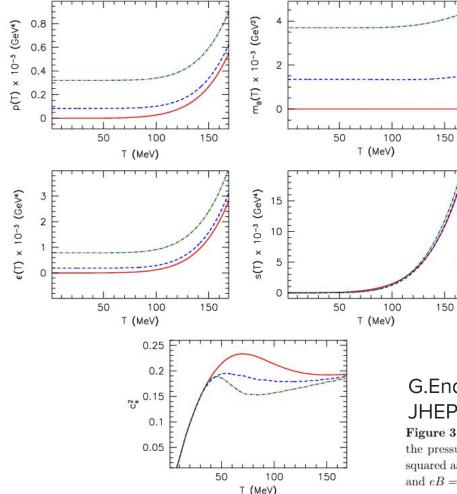
A quantum relativistic gas of all hadrons and resonances embedded in a **uniform, static magnetic field**

$$f_{c}(s) = \mp \sum_{s_{z}} \sum_{k=0}^{\infty} \frac{qB}{2\pi} \int \frac{dp_{z}}{2\pi} \left(\frac{E(p_{z}, k, s_{z})}{2} + T \log(1 \pm e^{-E(p_{z}, k, s_{z})/T}) \right)$$
Landau levels
$$E(p_{z}, k, s_{z}) = \sqrt{p_{z}^{2} + m^{2} + 2qB(k + 1/2 - s_{z})},$$
$$f_{n}(s) = \mp \sum_{s_{z}} \int \frac{d^{3}\mathbf{p}}{(2\pi)^{3}} \left(\frac{E_{0}(\mathbf{p})}{2} + T \log(1 \pm e^{-E_{0}(\mathbf{p})/T}) \right)$$

Vacuum part needs renormalization

$$f^{\text{vac}}(s) = f(s)|_{T=0}, \qquad f^{\text{therm}}(s) = f(s) - f^{\text{vac}}(s)$$

G.Endrodi, JHEP04(2013)023



To evade divergences and renormalization calculations we can choose the entropy density and squared speed of sound to impose suitable criteria that yield the deconfinement temperature

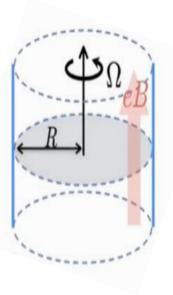
Caveats:

No finite transverse boundary, Landau quantization may not be suitable for s=3/2 or higher spin particles

G.Endrodi, JHEP04(2013)023

Figure 3. The equation of state in the HRG model. Shown are (from left to right and downwards) the pressure, the magnetization, the energy density, the entropy density and the speed of sound squared as functions of the temperature, for eB = 0 (solid red lines), $eB = 0.2 \text{ GeV}^2$ (dashed blue) and $eB = 0.3 \text{ GeV}^2$ (dot-dashed green). 15

Statistical Hadronization model under parallel rotation and magnetic field

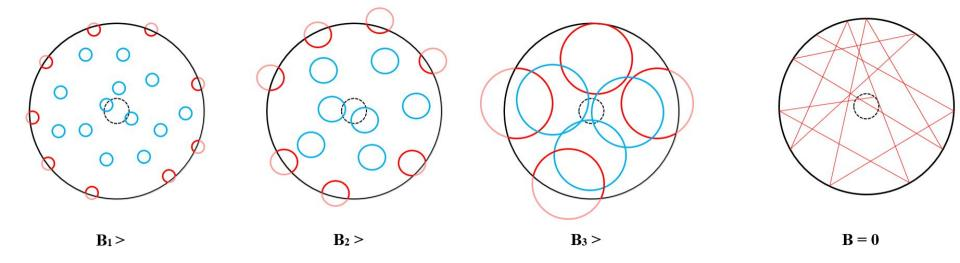


Rotation : transverse size finite

Magnetic field : Landau quantization when boundary effects can be neglected, that is, when the magnetic length is much smaller than the system size

These constraints restrict the validity of the model results to certain regimes of the various parameters.

Fortunately physical systems of interest are expected to lie in this parameter space



$$1/\sqrt{|QB|} \ll R \leq 1/\omega$$

c = 1

Causality mandates boundary to maintain Tangential velocity < Speed of light Bulk physics unaffected by boundary for Strong enough magnetic fields As magnetic length, $l_{\rm R}$ << system size Boundary conditions make finite-size effects important only when $l_{system} \leq l_B$ which corresponds to a very narrow sliver $(0 < eB \leq 0.0064 \text{ GeV}^2 \text{ for } l_B \sim l_{system} = 12.5 \text{ GeV}^{-1} \text{ or } 2.5 \text{ fm})$ in the phase space that we will investigate. Also, these distortions occur due to the so-called edge states and become essentially irrelevant in the deep interior, i.e., $r \ll R$, of the system where only the bulk states dominate . Depicted above, schematically Statistical Hadronization Model, aka Hadron Resonance Gas model in the presence of global vorticity & external in-medium magnetic field

 $1/\sqrt{|QB|} \ll R \leq 1/\omega.$

Landau quantization and Causality bound, Thermodynamic potential or free energy density

$$f_{i,c}^{b/m} = \mp \frac{T}{\pi R^2} \int \frac{dp_z}{2\pi} \sum_{n=0}^{\infty} \sum_{l=-n}^{N-n} \sum_{s_z=-s_i}^{s_i} \ln(1 \pm e^{-(\varepsilon_{i,c} - q_i \omega(l+s_z) - \mu_i)/T}),$$
(10)

where the dispersion relation contains the Landau levels

$$\varepsilon_{i,c} = \sqrt{p_z^2 + m_i^2 + |Q_i B|(2n - 2s_z + 1)} \quad . \tag{11}$$

$$f_{i,n}^{b/m} = \mp \frac{T}{8\pi^2} \int_{(\Lambda_l^{\rm IR})^2} dp_r^2 \int dp_z \sum_{l=-\infty}^{\infty} \sum_{\nu=l}^{l+2s_i} J_{\nu}^2(p_r r) \times \ln(1 \pm e^{-(\varepsilon_{i,n} - (l+s_i)\omega - \mu_i)/T}),$$
(12)

where the free part of the energy dispersion is given by

$$\varepsilon_{i,n} = \sqrt{p_r^2 + p_z^2 + m_i^2}$$
 (13)

Landau quantized spectra and the Dimensional reduction of Phase space

$$p_{\perp}^2 = |QB|(2n+1-2s_z), \ dp_x dp_y \rightarrow 2\pi p_{\perp} dp_{\perp} = 2\pi |QB| dn$$

$$\int \frac{dp_x dp_y}{(2\pi)^2} \to \frac{|QB|}{2\pi} \sum_{n=0}^{\infty} \tag{1}$$

Landau degeneracy lifted due to Rotation

$$N = \frac{|QB|S}{2\pi}, \quad S = \pi R^2$$

$$\int \frac{dp_x dp_y}{(2\pi)^2} \to \frac{1}{\pi R^2} \sum_{n=0}^{\infty} \sum_{l=-r}^{N-r}$$

(2) 18

Results: μ , ω , eB, all finite

Entropy density rises sharply and

Squared speed of sound dips rapidly

at deconfinement. These signal the

onset of deconfinement and can be

used as a proxy for the phase transition,

yielding the pseudo-critical or deconfinement

temperature estimate.

Physics Letters B846(2023)138228

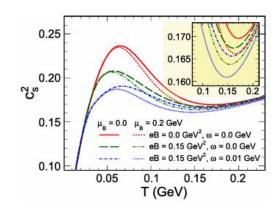


Fig. 1. The variation of the squared speed of sound as a function of temperature with a magnified view of the region where the minima occur in the inset.

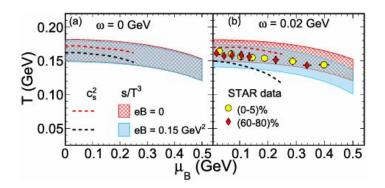


Fig. 2. QCD phase diagrams, *T* vs. μ_B for eB = 0 (red band or curve) and $eB = 0.15 \text{ GeV}^2$ (blue band or curve) and (a) for $\omega = 0$ GeV and (b) for $\omega = 0.02$ GeV. The deconfinement transition zones depicted as (i) bands constrained by $s/T^3 = 4$ (lower edge) and 7 (upper edge), and (ii) curves obtained from the minima of qQ vs. *T* as shown in Fig. 1.

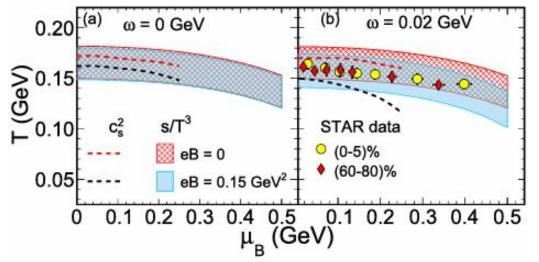


Fig. 2. QCD phase diagrams, *T* vs. μ_B for eB = 0 (red band or curve) and $eB = 0.15 \text{ GeV}^2$ (blue band or curve) and (a) for $\omega = 0$ GeV and (b) for $\omega = 0.02$ GeV. The deconfinement transition zones depicted as (i) bands constrained by $s/T^3 = 4$ (lower edge) and 7 (upper edge), and (ii) curves obtained from the minima of c_s^2 vs. *T* as shown in Fig. 1.

In Fig. 2, we have also shown data points for chemical freezeout extracted from as experimental particle yields and ratios for two centrality classes, (0-5)% and (60-80)%. When such fitting analyses incorporate rotation and magnetic field as additional quasi-control parameters (μ , ω and eB, all dependent on collision energy and impact parameter or centrality), our phenomenological results may be better interpreted. The comparison might lead to not only T – μ freeze-out data serving as 'thermometer' and 'baryo-meter' but also possibly augment them with capabilities of 'magnetometer' and 'anemometer' to estimate the magnitudes of magnetic field and rotational motion prevalent in a HIC fireball. The degree of the relative influences of μ , ω and eB might be constrained from other observable phenomena, for measured polarization example to independently constrain ω , etc.

Augmented QCD phase diagram

Physics Letters B 846 (2023) 138228

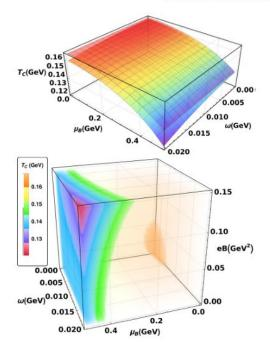
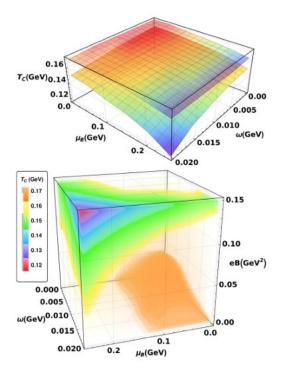
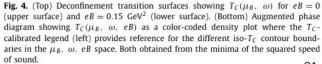


Fig. 3. (Top) Deconfinement transition surfaces showing $T_C(\mu_B, \omega)$ for eB = 0 (upper surface) and $eB = 0.15 \text{ GeV}^2$ (lower surface). (Bottom) Augmented phase diagram showing $T_C(\mu_B, \omega, eB)$ as a color-coded density plot where the T_C -calibrated legend (left) provides reference for the different iso- T_C contour boundaries in the μ_B, ω, eB space. Both plots obtained from rapid rise in entropy density at $s/T^3 = 5.5$.

Deconfinement temperature is lowered when baryon chemical potential, angular velocity and magnetic field take up finite values. These parameters seem to reinforce each other at high values where the decrease in the transition temperature is most prominent.

GM, D. Dutta, D.K.Mishra Physics Letters B846(2023)138228





Research findings and implications

- Drop in the deconfinement temperature significant
- Thermal model (augmented) may be used as freeze-out probes and serve as thermometer, baryo-meter (chemical freeze-out parameters) as well as anemometer and magnetometer
- Quasi-control parameters (dependent on collision energy, impact parameter or centrality) can be independently constrained from other observables
- Potentially longer lifetime for the deconfined phase due to descent of the deconfinement crossover region



THE ROBINSON ANEMOMETER.




Conclusions

- HICs produce the hottest, densest, most vortical fluids in the strongest magnetic fields **deconfined matter under extreme and exotic conditions**
- Effects of **rotation and magnetic field** are potentially important
- Interesting insights were revealed and exciting new possibilities may open up
- Definitive answers awaited. Much more to look forward to with LHC, RHIC, FAIR, NICA, etc.

• Implications for early universe at the quark-hadron epoch are also accessible

phy.res.gaurav.m@gmail.com

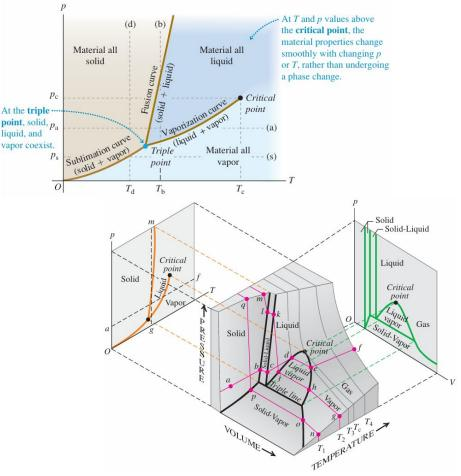


Thank you

Contact:

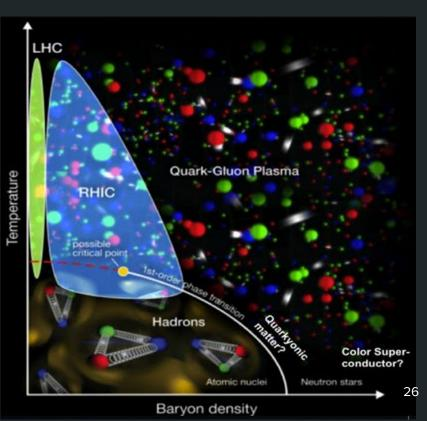
Backup slides

Mapping the Phases of quotidian (normal) & quantum (quark or QCD) matter



QCD phases: quark-gluon plasma (hot & dense), hadronic and nuclear matter

"Melting hadrons, boiling quarks"



Transient nature of the magnetic field created by spectator nucleons

In this mechanism,

Spectator protons fly past the collision zone, creating very strong field in the overlap region where the fireball QGP droplet forms, but it is rapidly decaying

How long can the magnetic field last?

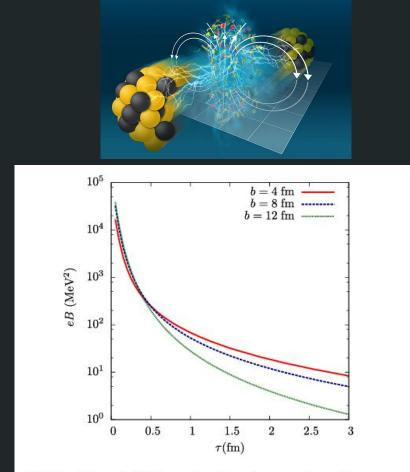


FIG. 1. Magnetic field as a function of proper time τ for three different values of the impact parameter *b*. From Kharzeev, McLerran, and Warringa, 2008.

Can other mechanisms extend the lifetime of the magnetic field?

Can we experimentally detect its signatures?

Yes!

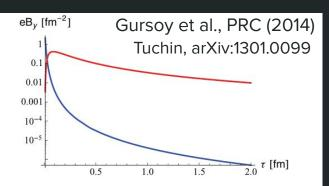


FIG. 2. (Color online) Magnetic field B_y perpendicular to the reaction plane produced by the spectators in a heavy ion collision with impact parameter b = 7 fm at the LHC. The value of eB_y at the center of the collision, at $\eta = 0 = x_{\perp}$, is plotted as a function of τ . The blue curve shows how rapidly B_y at $\eta = 0 = x_{\perp}$ would decay as the spectators recede if there were no medium present, i.e., in vacuum with $\sigma = 0$. The presence of a conducting medium with $\sigma = 0.023$ fm⁻¹ substantially delays the decay of B_y (red curve). At very early times before any medium has formed, when the blue curve is well above the red curve the blue curve is a better approximation.

Colossal Magnetic Field Detected in Nuclear Matter

February 23, 2024 • Physics 17, 31

Collisions of heavy ions briefly produced a magnetic field 10^{18} times stronger than Earth's, and it left observable effects.

Observation of the Electromagnetic Field Effect via Charge-Dependent Directed Flow in Heavy-Ion Collisions at the Relativistic Heavy Ion Collider M.I. Abdulhamid *et al.* (STAR Collaboration) Phys. Rev. X 14, 011028 (2024) Published February 23, 2024

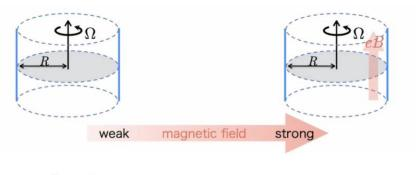
Thermodynamics, Deconfinement and Freeze-out

Once the partition function is known, we can calculate all other

HRG model provides theoretical access to the thermodynamics, confinement-deconfinement transition and also phenomenological to heavy-ion collisions via chemical freeze-out

thermodynamic quantities: $P = \frac{\partial (T \ln Z)}{\partial (T \ln Z)}$ $1 \partial (T \ln Z)$ $1 \partial (T \ln Z)$ n =Busza et al., Annu. Rev. Nucl. Part. Sci. 2018. 68:339–76 300 $s = 62.4 \, \text{GeV}$ 16 39 Noninteracting limit 250 27 19.6 QGP Temperature (MeV) 4.5 12 200 HRG 150 First-order phase transition 8 Critical 100 point? $3p/T^4$ Hadron gas ϵ/T^4 Color 50 Nuclear superconductor $3s/4T^{3}$ Vacuum matter 130 170 210 250 290 330 370 200 400 600 800 1,000 1,200 1,400 0 2600 T (MeV) Baryon doping, $\mu_{\rm B}$ (MeV)

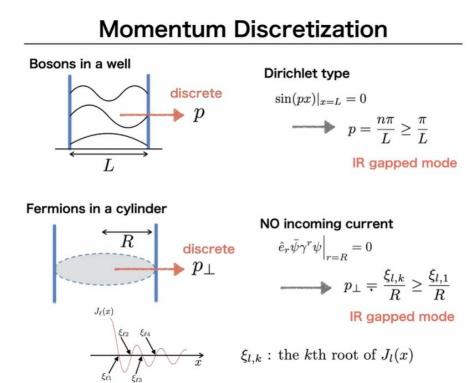
Strong magnetic field or weak rotation and finite size



 $1/\sqrt{|QB|} \ll R \leqslant 1/\omega.$

The above inequalities may be satisfied by values relevant for a wide range of physical systems including HIC fireballs and perhaps even the early universe.

Thus this idealized model could be applicable in hitherto unexplored regimes.



Kazuya Mameda, Rotational effect versus finite-size effect Chen et al., Phys. Rev. D 93 (10) (2016) 104052 ³⁰

Key findings, Conclusions

(and applications)

Simultaneous turning on of both eB and ω appears to significantly amplify the drop in T_C due to μ_B , by nearly 40 to 50 MeV

Accessing the HIC fireball properties by using this approach as a 'thermometer', 'baryometer', 'magnetometer' and 'anemometer'-like tool

The existing parameterization for chemical freeze-out data seems well-suited to be extended to include ω , eB along with T and μ_B

Implications: pronounced lowering of T_C may lead to a longer lifetime for the deconfined phase

This work may also shed some light on whether the two transition (chiral and deconfinement) temperatures stay locked in value or split as we turn on the various parameters to finite values.

HICs probe the phase space traversed by the early universe* *along T-axis, near 0 net baryon density

The *quark-hadron transition region* that we have estimated in the phase diagram is where both

the early universe passed through and

heavy-ion collision fireball droplets *commute*, being created at particle colliders like RHIC, LHC, etc.

Could vortical fields and magnetic fields be present in the early universe too?

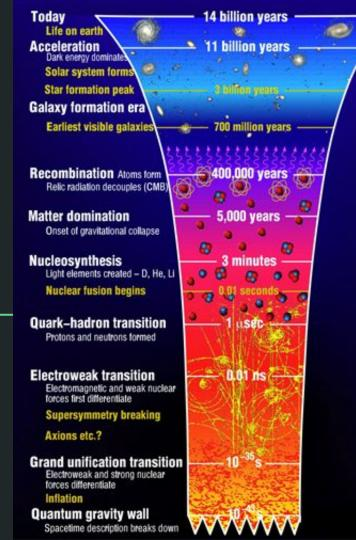
If yes (if they did exist in the microseconds old universe at the quark-hadron epoch), then their influence on the quark-hadron transition temperature could be important and should be taken into account

Observational constraints from the CMB may be obtained

Spatial inhomogeneity due to rotation and anisotropy from magnetic field may be important too

Evolution of the Universe: The Epochs

Modern Cosmology provides high-precision data to support this picture



Conclusions

- We have an estimated quark-hadron deconfinement region in the QCD phase diagram that is augmented to incorporate the effects of parallel vorticity and magnetic field under ideal conditions
- This suggests in strong vortical and magnetic fields the confinement-deconfinement happens at somewhat cooler temperatures
- Heavy-ion phenomenological consequences should be important
- Experimentalists have partial control over proxies for the vorticity and magnetic field generated in HICs
- To connect with the problem of cosmological magnetogenesis and study the impact of the lowered transition temperature on the quark-hadron epoch and cosmological observables, more work is needed

Acknowledgements

Collaborators:

Dipanwita Dutta, Dipak Kumar Mishra

Heavy-ion collisions to early universe (quark-hadron epoch):

Can the theoretical framework be legitimately applied throughout? If yes, what are the parameter ranges for each case? Where does the model break down?

- 1. Homogeneity and Isotropy
- 2. Locally violated?
- 3. On what scales?
- 4. Dynamics and evolution to present times

References

https://atlas.cern/Discover/Physics

https://www.youtube.com/watch?v=m21016M8BgU&t=675s

https://cerncourier.com/a/going-with-the-flow/

https://phys.org/news/2011-05-cosmic-magnetic-fields.html

https://www.caltech.edu/about/news/caltech-astronomers-unveil-distant-protogalaxy-connected-cosmic-web-47459

https://www.americanscientist.org/article/the-cosmic-web

https://www.ctc.cam.ac.uk/outreach/origins/big_bang_three.php