

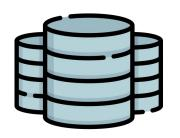
Benchmarking Distributed Analysis at the Jülich HPC Center

Joseph Boulis

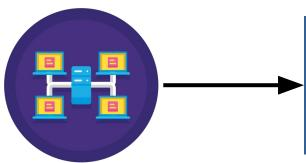
Axel Naumann, Maria Girone



Introduction & Background









HEP huge amount of data

Advancement of grid computing & European HPCs

RDataFrame

Why benchmarking?



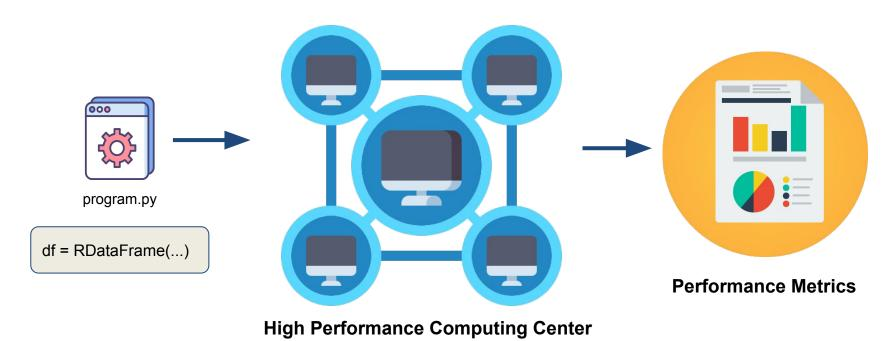
Areas of improvement





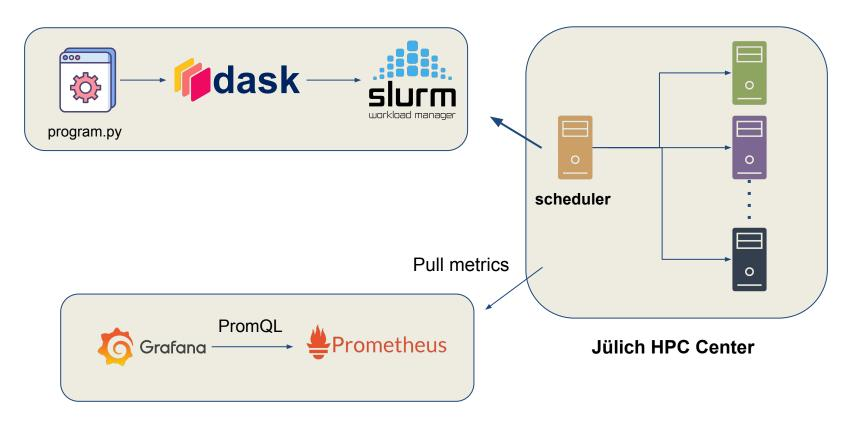
Take informed Decision

The Concept





Architecture





Challenges



Lack of Documentation



Different HPC Policies

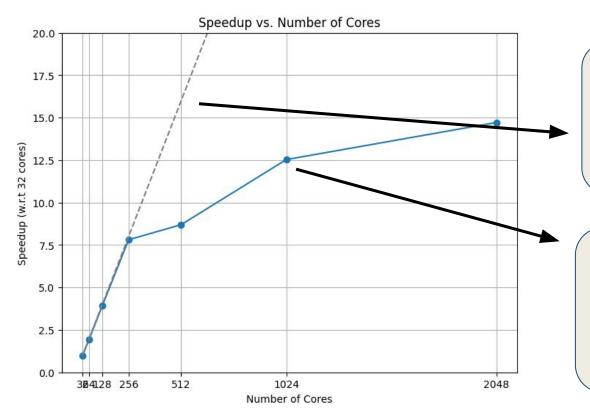
- Limits for job submissions
- Limits for internet access



Time consuming



Benchmark



Ideal Case:

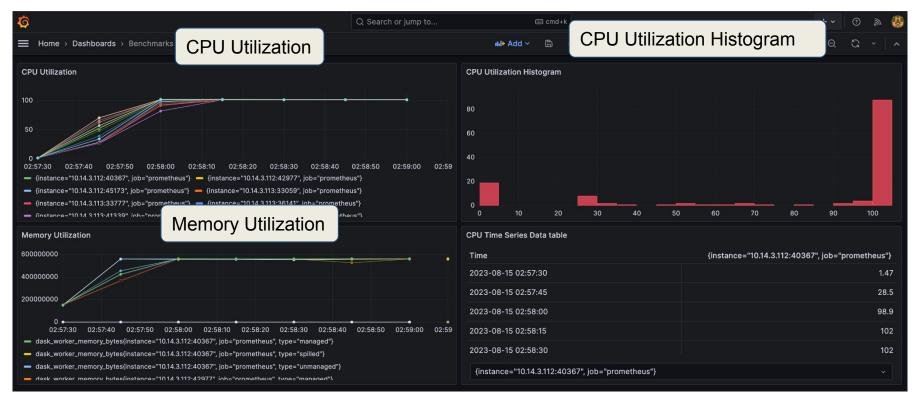
- Different physics events are statistically independent.
- Parallelising the computation on different data chunks is a valid approach.

Benchmark:

- 8 TB data on SSD local storage
- Increasing nodes from 2 to 64
- Julich Computing Center
- 1 node = 64 cores



Grafana Dashboard





Future Work



Fetching data remotely



Testing with different data formats (Ex: RNTuple)



Testing on heterogeneous computing resources



Testing on other HPCs (Ex: LUMI)



Thank You! Questions?

joseph.boulis@cern.ch josephhany78@gmail.com

