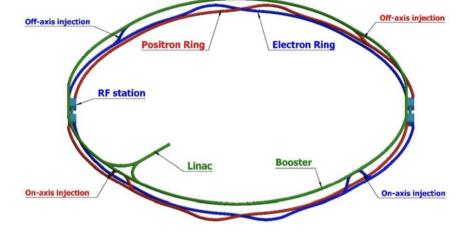


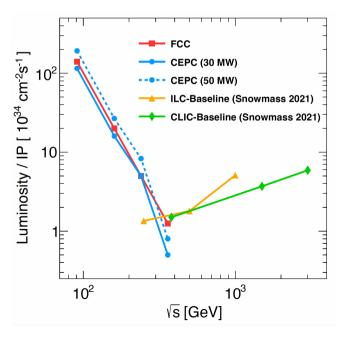
Mangi

#### **Outline**

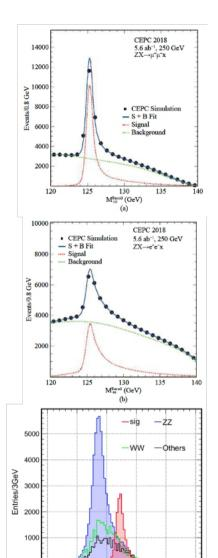
- CEPC Physics & Requirements
- Jet origin identification & Scaling laws at LLM



- 1-1 correspondence reconstruction
- Color Singlet identification
- Discussion



# CEPC Physics: 4 Million Higgs + 4 Tera Z...



14/01/25



Chinese Physics C. Vol. 43, No. 4 (2019) 043002

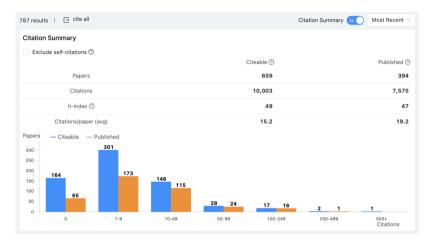


Table 2.1: Precision of the main parameters of interests and observables at the CEPC, from Ref. [1] and the references therein, where the results of Higgs are estimated with a data sample of 20 ab<sup>-1</sup>. The HL-LHC projections of 3000 fb<sup>-1</sup> data are used for comparison. [2]

Higgs			W,Z and top		
Observable	HL-LHC projections	CEPC precision	Observable	Current precision	CEPC precision
$M_H$	20 MeV	3 MeV	$M_W$	9 MeV	0.5 MeV
$\Gamma_H$	20%	1.7%	$\Gamma_W$	49 MeV	2 MeV
$\sigma(ZH)$	4.2%	0.26%	$M_{\text{top}}$	760 MeV	O(10) MeV
$B(H \rightarrow bb)$	4.4%	0.14%	$M_Z$	2.1 MeV	0.1 MeV
$B(H \to cc)$	-	2.0%	$\Gamma_Z$	2.3 MeV	0.025 MeV
$B(H \to gg)$	-	0.81%	$R_b$	$3 \times 10^{-3}$	$2 \times 10^{-4}$
$B(H \to WW^*)$	2.8%	0.53%	$R_c$	$1.7 \times 10^{-2}$	$1 \times 10^{-3}$
$B(H \to ZZ^*)$	2.9%	4.2%	$R_{\mu}$	$2 \times 10^{-3}$	$1 \times 10^{-4}$
$B(H \to \tau^+\tau^-)$	2.9%	0.42%	$R_{\tau}$	$1.7\times10^{-2}$	$1 \times 10^{-4}$
$B(H \to \gamma \gamma)$	2.6%	3.0%	$A_{\mu}$	$1.5 \times 10^{-2}$	$3.5  imes 10^{-5}$
$B(H \rightarrow \mu^{+}\mu^{-})$	8.2%	6.4%	$A_{\tau}$	$4.3 \times 10^{-3}$	$7 \times 10^{-5}$
$B(H \to Z\gamma)$	20%	8.5%	$A_b$	$2 \times 10^{-2}$	$2 \times 10^{-4}$
$Bupper(H \rightarrow inv.)$	2.5%	0.07%	$N_{\nu}$	$2.5 \times 10^{-3}$	$2 \times 10^{-4}$

Scientific Significance quantified by CEPC physics studies, via full simulation/phenomenology studies:

- Higgs: Precisions exceed HL-LHC ~ 1 order of magnitude.
- EW: Precision improved from current limit by 1-2 orders.
- Flavor Physics, sensitive to NP of 10 TeV or even higher.
- Sensitive to varies of NP signal.

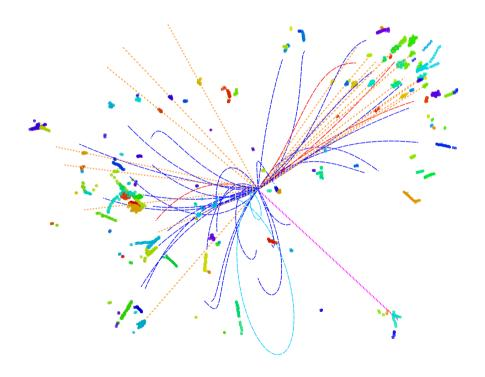
White papers +

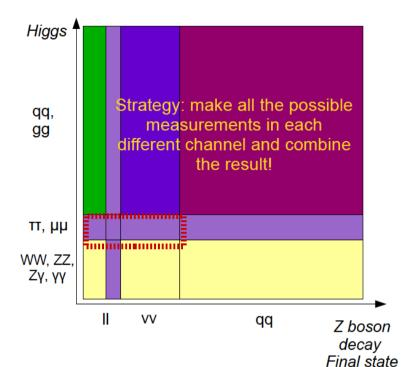
~300 Journal/AxXiv citables

•••

## Performance requirements

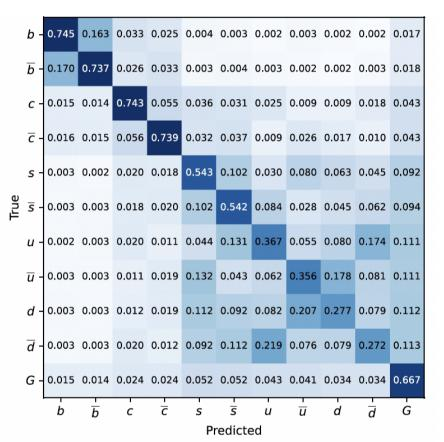
- To reconstruct all Physics Object, especially Jets
  - Z & W: ~ 70% goes to a pair of jets
  - Higgs: ~97% final state with jets (ZH events)
  - Top:  $t \rightarrow W + b$

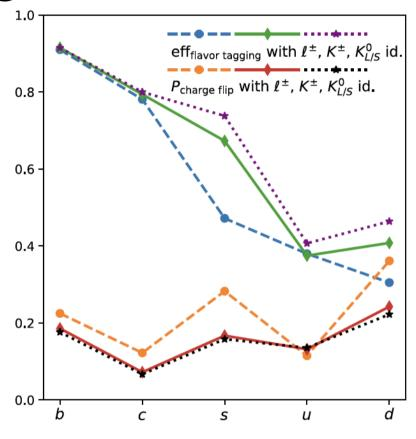




- Look inside the jet: 1-1 correspondence reco.
  - ~ confusion free PFA
  - Larger acceptance...
  - Excellent intrinsic resolutions
  - Extremely stable...
- Be addressed by state-of-art detector design, technology, and reconstruction algorithm!

#### Jet origin id

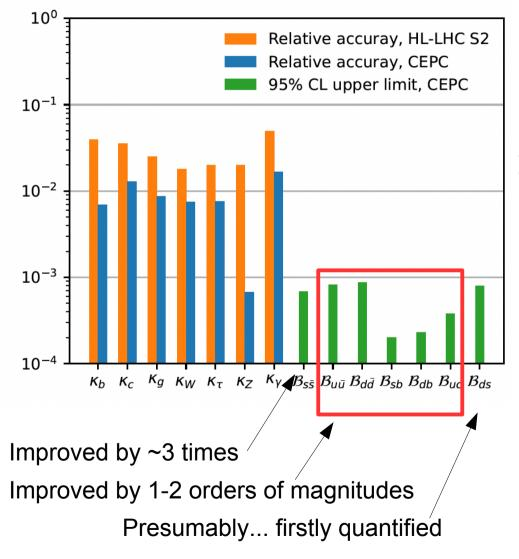


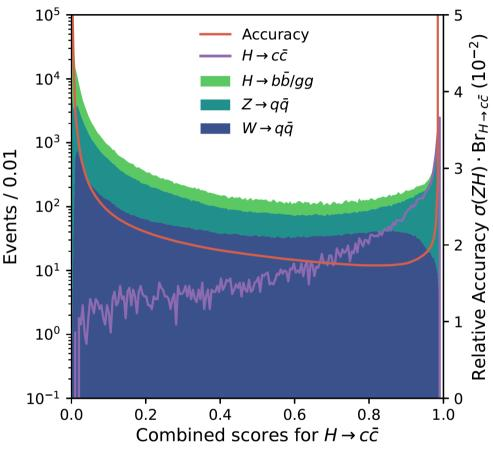


- 11 categories (5 quarks + 5 anti quarks + gluon) identification, realized at Full Simulated di-jet events at CEPC CDR baseline with Arbor + ParticleNet
- Published in PRL 132, 221802 (2024). Comment from the referee: "demonstrate the world-leading performance of tagger", "a "game changer" and opens new horizons for precision flavor studies at all future experiments."

14/01/25

### Impact on Physics: Higgs & W





- Compared to Conventional :
  - vvH, H $\rightarrow$ cc: 3%  $\rightarrow$  1.7%
  - Vcb:  $0.75\% \rightarrow 0.5\%$ 
    - Applicable to Vcs, Vts, etc.

FCC WS@CERN

6

14/01/25

# Updated result on $\sin^2 \theta_{eff}^{\,l}$ measurement

**Table 2.** Sensitivity S of different final state particles.

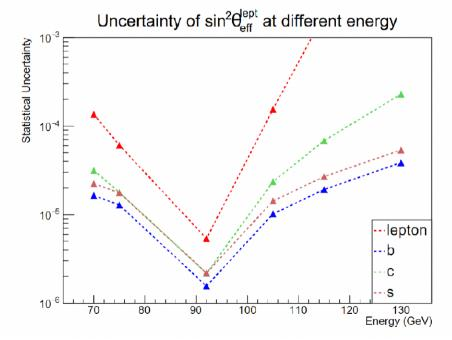
$\sqrt{s}$ /GeV	$S$ of $A_{FB}^{e/\mu}$	$S$ of $A_{FB}^d$	$S$ of $A_{FB}^u$	$S$ of $A_{FB}^s$	$S$ of $A_{FB}^c$	$S$ of $A_{FB}^b$
70	0.224	4.396	1.435	4.403	1.445	4.352
75	0.530	5.264	2.598	5.269	2.616	5.237
92	1.644	5.553	4.200	5.553	4.201	5.549
105	0.269	4.597	1.993	4.598	1.994	4.586
115	0.035	3.956	1.091	3.958	1.087	3.942
130	0.027	3.279	0.531	3.280	0.520	3.261

**Table 3.** Cross section of process  $e^+e^- \rightarrow f\bar{f}$  calculated using the ZFITTER package. Values of the fundamental parameters are set as  $m_Z = 91.1875 \text{ GeV}$ ,  $m_t = 173.2 \text{ GeV}$ ,  $m_H = 125 \text{ GeV}$ ,  $\alpha_x = 0.118$  and  $m_W = 80.38 \text{ GeV}$ .

$\sqrt{s}/\text{GeV}$	$\sigma_{\mu}/{ m mb}$	$\sigma_d/{ m mb}$	$\sigma_u/{ m mb}$	$\sigma_{s}/\mathrm{mb}$	$\sigma_c/{ m mb}$	$\sigma_b/{ m mb}$
70	0.039	0.032	0.066	0.031	0.058	0.028
75	0.039	0.047	0.073	0.046	0.065	0.043
92	1.196	5.366	4.228	5.366	4.222	5.268
105	0.075	0.271	0.231	0.271	0.227	0.265
115	0.042	0.135	0.122	0.135	0.118	0.132
130	0.026	0.071	0.068	0.071	0.066	0.069

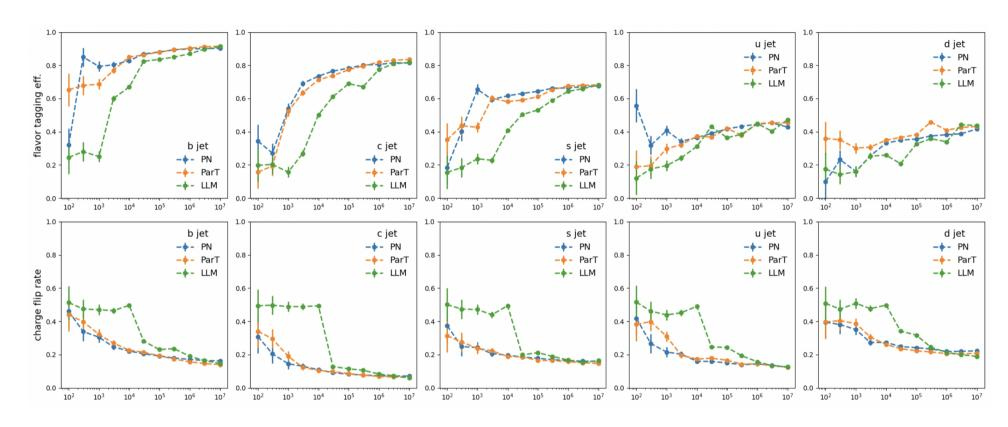
Verify the RG behavior... using ~1 month of data taking

Expected statistical uncertainties on  $\sin^2\theta_{eff}^l$  measurement. (Using one-month data collection,  $\sim 4e12/24~Z~events$  at Z pole)



$\sqrt{s}$	b	С	S
70	$1.6 \times 10^{-5}$	$3.2 \times 10^{-5}$	$2.2 \times 10^{-5}$
75	$1.3\times10^{-5}$	$1.8\times10^{-5}$	$1.8\times10^{-5}$
92	$1.6 \times 10^{-6}$	$2.2\times10^{-6}$	$2.2\times10^{-6}$
105	$1.0\times10^{-5}$	$2.4\times10^{-5}$	$1.4\times10^{-5}$
115	$1.9 \times 10^{-5}$	$6.8 \times 10^{-5}$	$2.7 \times 10^{-5}$
130	$3.9 \times 10^{-5}$	$2.3\times10^{-4}$	$5.4\times10^{-5}$

### From specialized Models to LLM



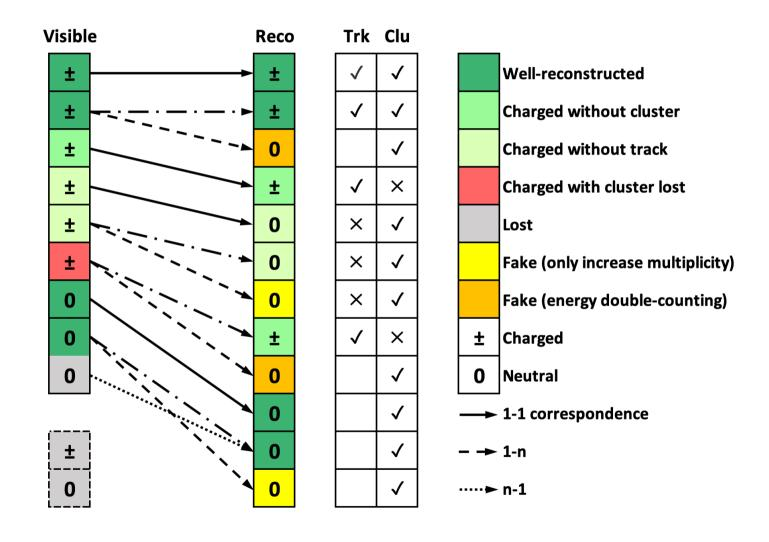
- Comparable result with different scaling behavior
- Para. Numbers: PN 360k, ParT 2.4M, BINBBT(Large Language Base Model) 150 M



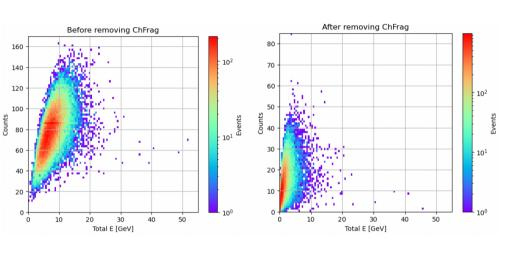


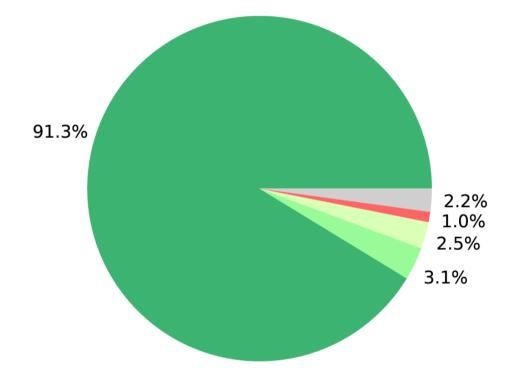
More details at: https://arxiv.org/pdf/2412.00129

# 1-1 correspondence: ultimate Mapping between visible & reco




# Confusion: frag. Identification & veto



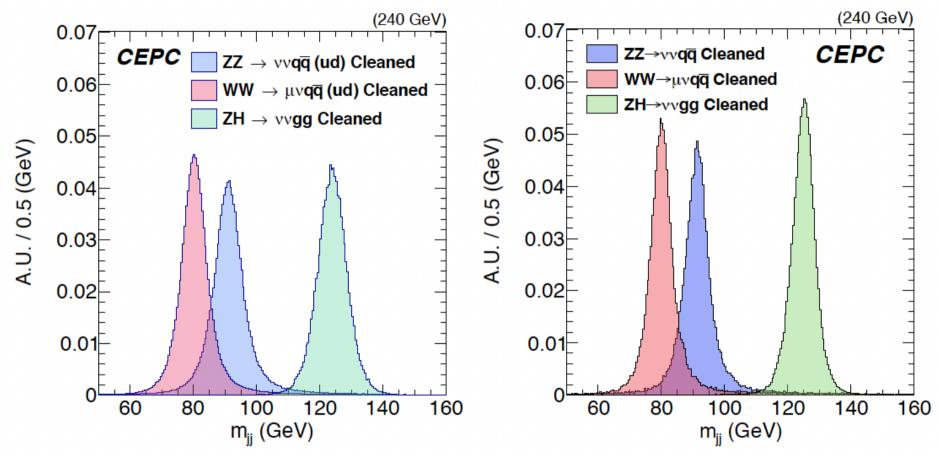


Fake particle originated Confusion reduced by 1 order of magnitude, at nominal vvH, H→gg event

Ignoring the remaining fragments with total E < 1 GeV, more than 95% of the visible energy preserves 1-1 correspondence



#### BMR of 2.75% reached

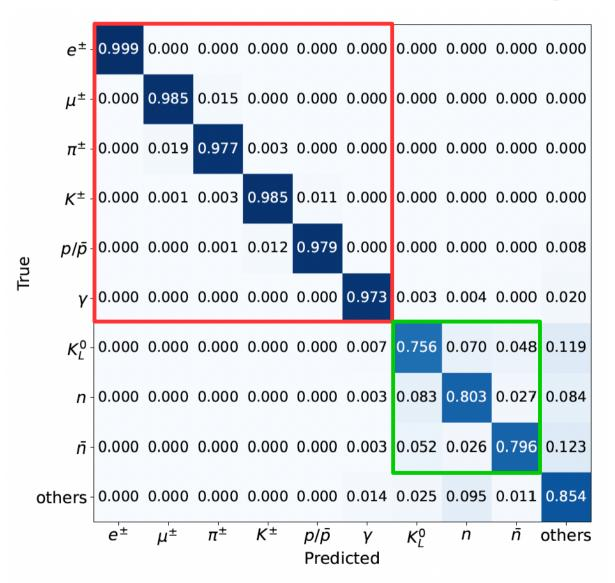


Detector change: BMR  $3.7 \rightarrow 3.4$ ;

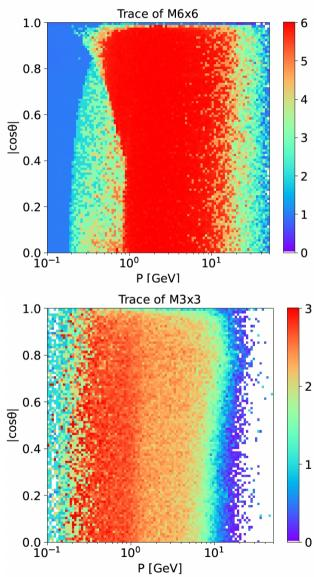
Al enhanced reconstruction:  $3.4 \rightarrow 2.8$ .

Impact from Beam induced background + impact on objects inside jet reco: to be evaluated.

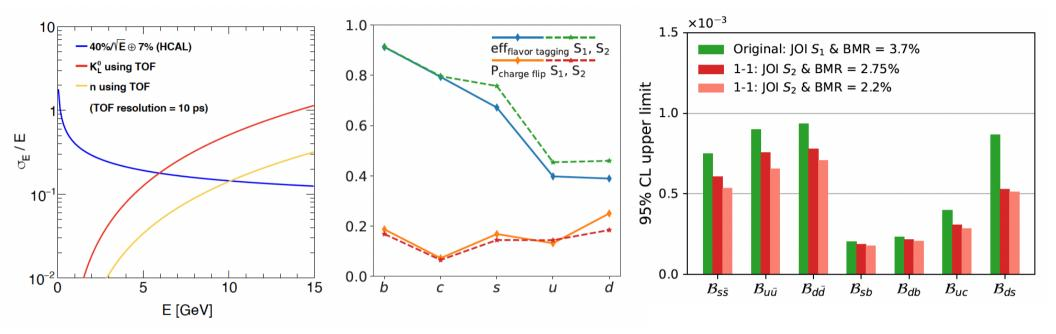
### Pid: differential performance



14/01/25



#### Perspectives with 1-1 correspondence



- ToF enhanced energy measurement: BMR: 2.8 → 2.2-2.4
  - Need excellent CALO + ToF ~ o(10 ps)
  - Assume Low energy neutrons & secondary particles can be tamed... still very challenge...
- Strongly Boost the light quark ID.
- Benchmark precision improved... up to nearly two times.

# Color Singlet Identification



Published for SISSA by  $\underline{\underline{\mathcal{Q}}}$  Springer

RECEIVED: March 11, 2022 REVISED: September 9, 2022 ACCEPTED: November 11, 2022 PUBLISHED: November 16, 2022

JHEP11(2022)100

The Higgs  $\rightarrow b\bar{b}, c\bar{c}, gg$  measurement at CEPC

#### Yongfeng Zhu, Hanhua Cui and Manqi Ruan

Institute of High Energy Physics, Chinese Academy of Sciences, 19B Yuquan Road, Beijing 100049, China University of Chinese Academy of Sciences, 19A Yuquan Road, Beijing 100049, China

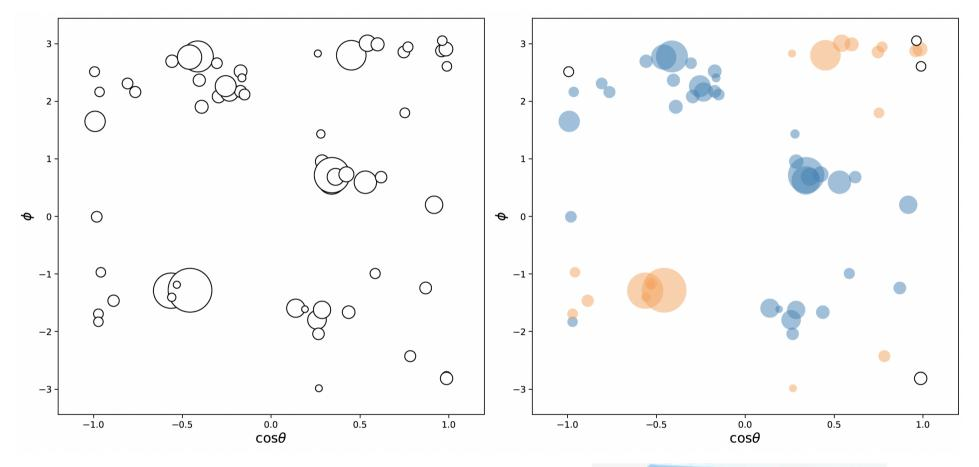
E-mail: ruanmq@ihep.ac.cn

Z decay mode	$H \to b \bar b$	$H \to c\bar{c}$	$H \to gg$
$Z \rightarrow e^+e^-$	1.57%	14.43%	10.31%
$Z \to \mu^+ \mu^-$	1.06%	10.16%	5.23%
$Z \to q\bar{q}$	0.35%	7.74%	3.96%
$Z  o  u ar{ u}$	0.49%	5.75%	1.82%
combination	0.27%	4.03%	1.56%

**Table 3**. The signal strength accuracies for different channels.

- H→cc & gg measurements at qqH channel is much worse vvH channels, despite the former has 3.5 times more signal statistic
- Reason: Failure of Color Singlet Identification to distinguish the decay products of each Color Singlet
  - Z & H for 240/250 GeV Higgs factory
  - Which Higgs boson for Higgs self-coupling measurements (i.e., at vvHH events at 500 GeV, etc)

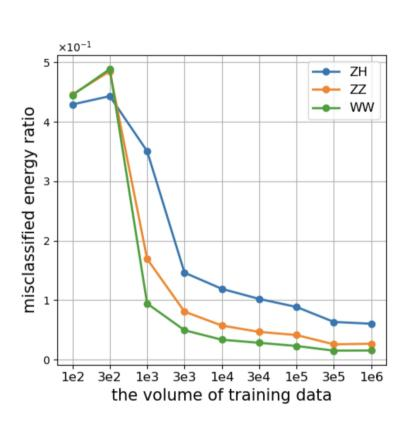
### CSI: to group the final state particle

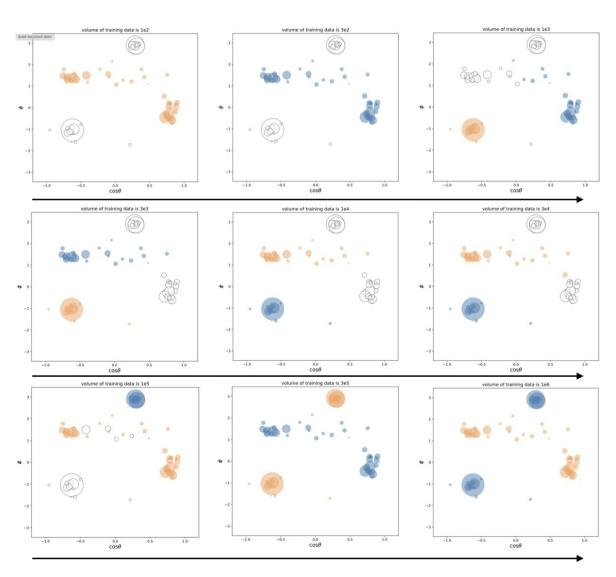




14/01/25

# Scaling behavior



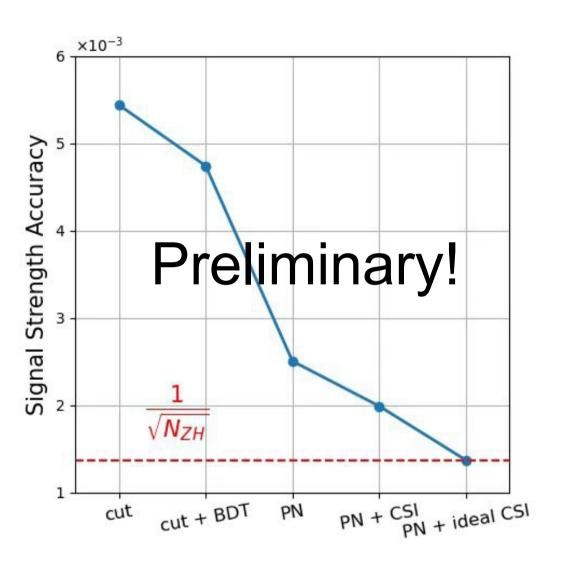


# A toy analysis: identify full hadronic ZH signal from ZZ + WW background

- Cut based
- BDT
- 1-1 correspondence
- 1-1 correspondence with reconstructed CSI
- 1-1 correspondence with truth level CSI

 5.6 iab: 540k ZH + 3.1M ZZ + 47 M WW full hadronic events

#### Comparison of different analysis methods



PN ~ holistic event description via 1-1

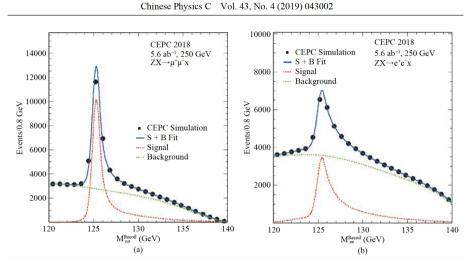


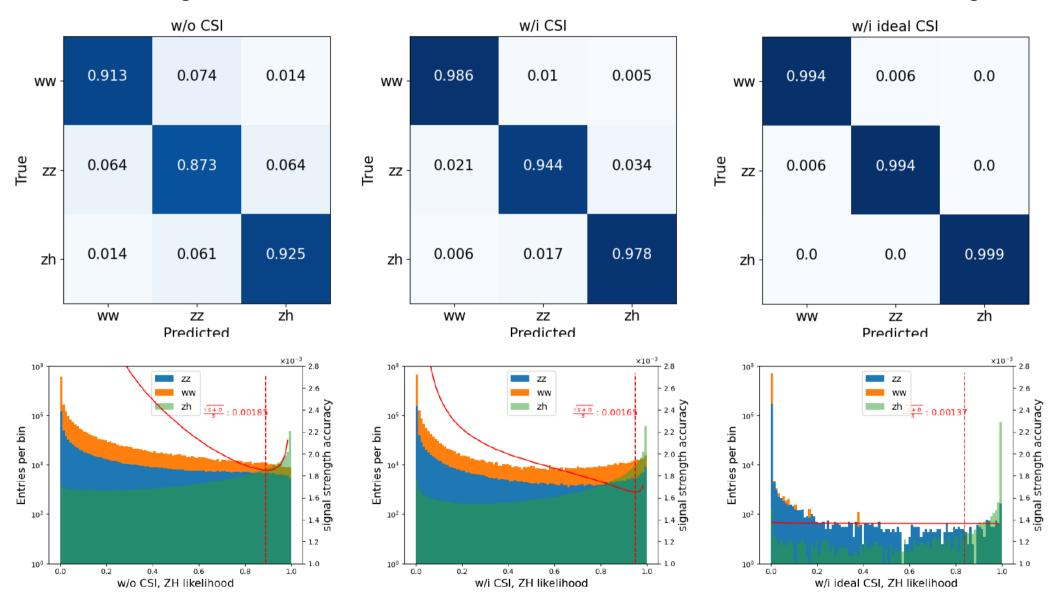
Table 5. Estimated measurement precision for the Higgs boson mass  $m_H$  and the  $e^+e^- \to ZH$  production cross section  $\sigma(ZH)$  from a CEPC dataset of 5.6 ab<sup>-1</sup>.

Z decay mode	$\Delta m_H/{ m MeV}$	$\Delta \sigma(ZH)/\sigma(ZH)$
$e^+e^-$	14	1.4%
$\mu^+\mu^-$	6.5	0.9%
$qar{q}$	_	0.6%
combination	5.9	0.5%

#### **Optimistic Guesses:**

Applied to Higgs recoil analysis with qqH channel, sigma(ZH) measurements could be improved by more than 2 times...

## Analysis with 1-1 & CSI: Preliminary!



### Meta questions

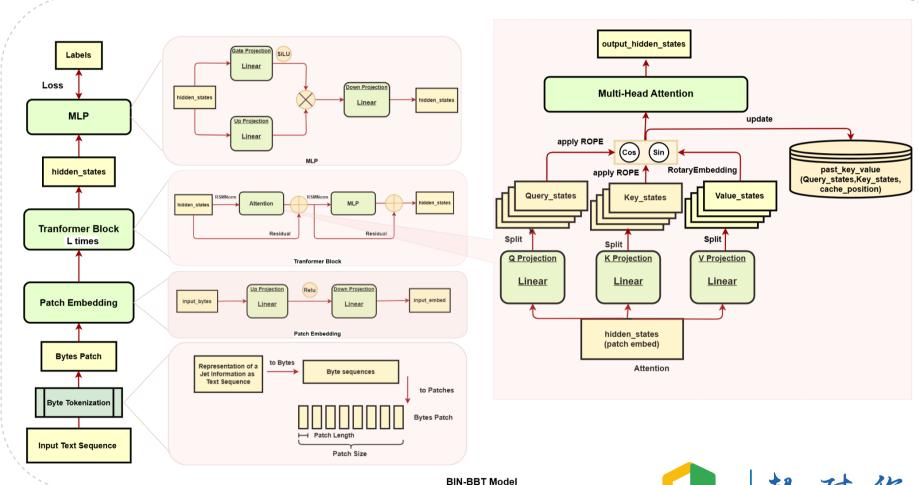
- Problem categorization
  - Identification problem: JoI, Pid, 1-1 correspondence (from Arbor)
  - Grouping problem: Color singlet id, tracking, clustering, ...
  - Assessment/regression problem: such as energy/momentum/time estimation, fitting
  - What's the most suited corresponding AI architecture, or general AI, and Why?
- Al for HEP, and HEP for Al (HEP → Science)
  - HEP, as a mature & vivid field, has the potential to impact the AI development, i.e., interpretability analysis
- Be relax, and have fun!...

# Summary

- Higgs factory: extremely rich physics requires excellent performance
- Trilogy: Significantly enhance the discovery power & alter the experiments design
  - Jet Origin ID: 'see' quark & gluon as lepton & photon
    - ... A "game changer" and opens new horizon for precise flavor studies at all future experiments...
  - 1-1 correspondence, at least at Higgs factory: Should & Could
    - New paradigm for analyses:
      - Forget about artificial variable definition feed all the reconstructable
      - Provide much more detailed info for system monitoring & systematic control
  - Color Singlet Id: decently addressed
- Bottleneck Shifts & Lots to be explored
  - Confusion → Det. Acceptance
  - Clever variable selection → High Quality MC: better QCD modeling, high precision calculation, detector calibration – monitoring, event building...
  - Particle Physics Provides excellent benchmarks to quantify the AI performance & interpretability study...

# Back up

# Recent update: from specialized Models to LLM

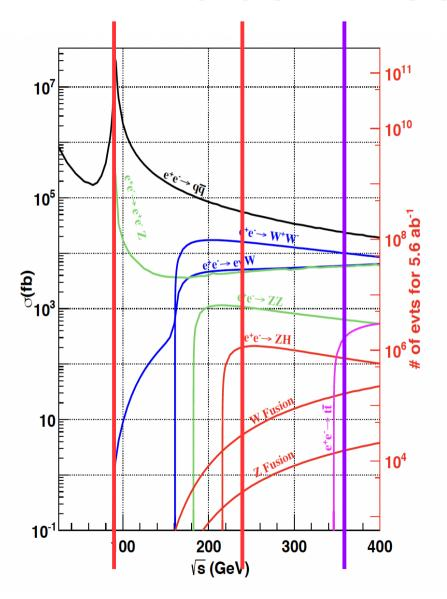


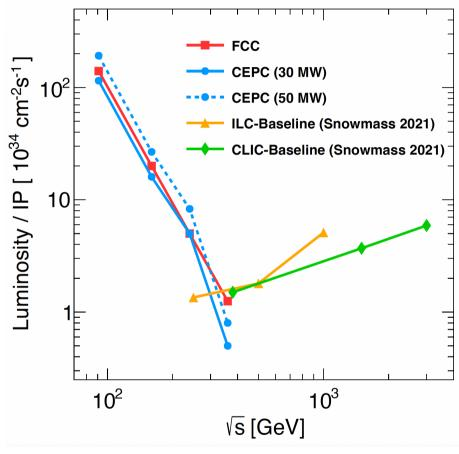
 New tokenization method to address numeric problems at LLM





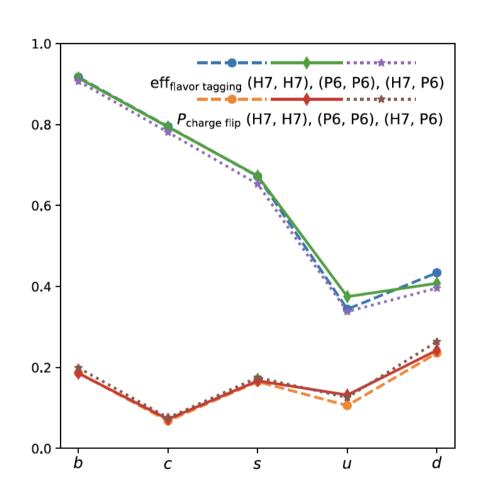
#### Yields ~ Xsec \* Lumi \* Time

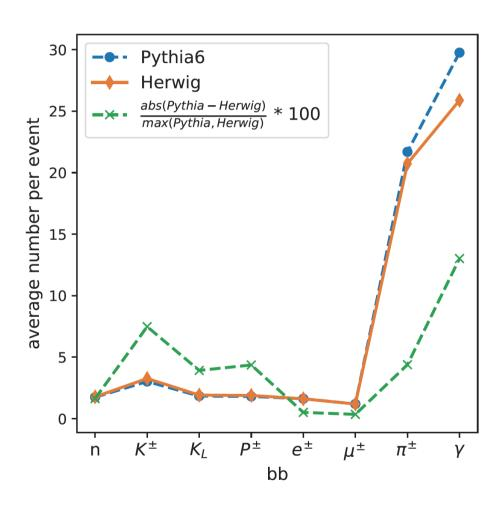




- 4 Million Higgs (10 years)
- ~ 1 Giga W (1 year) + 4 Tera Z (2 years)
- Upgradable: Top factory (500 k ttbar)

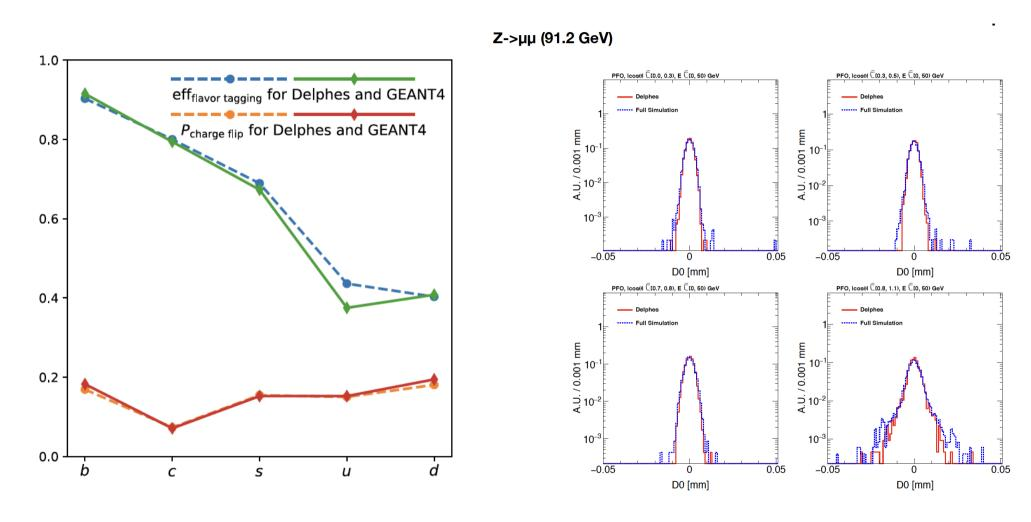
#### V.S. Hadronization models





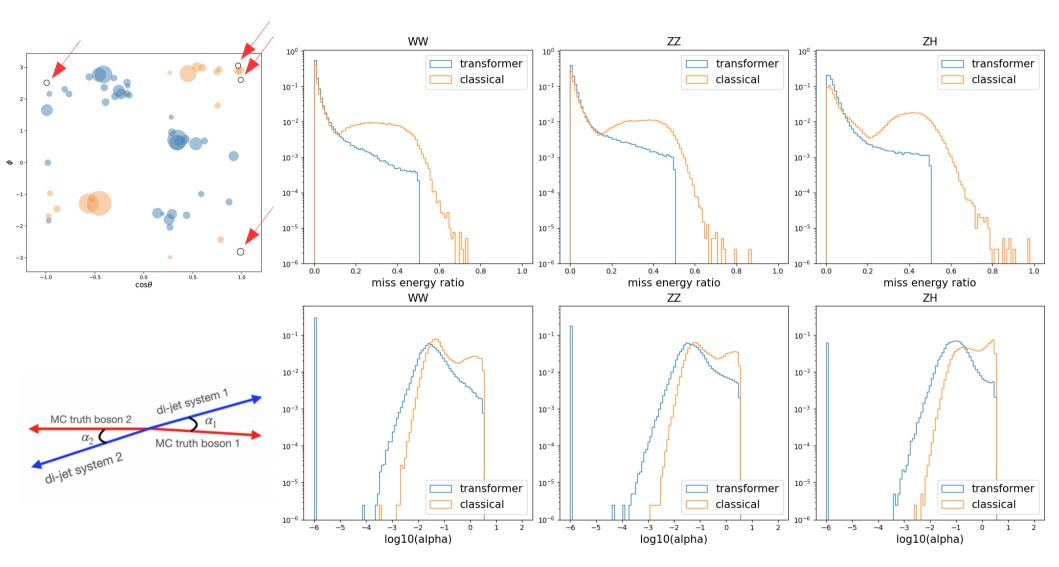
Different hadronization model have significantly different predictions...

#### Fast/Full Simulation



• Delphes ~ Perfect PFA (1 − 1 correspondence.. )

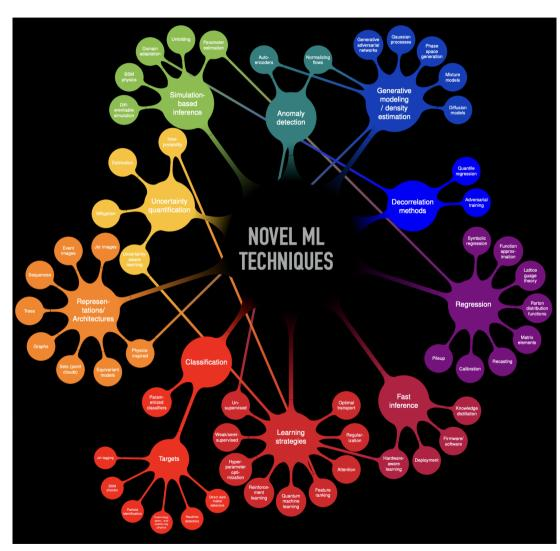
# CSI: classical VS AI (Transformer)



Classical: Jet Clustering + Matching with min(Chi-2)

14/01/25 FCC WS@CERN

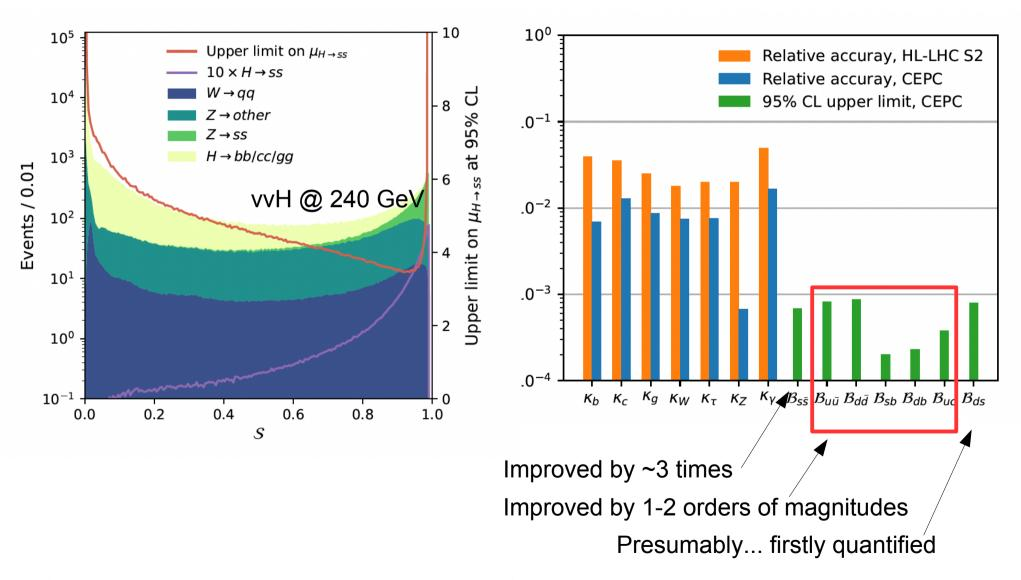
#### AI & HEP



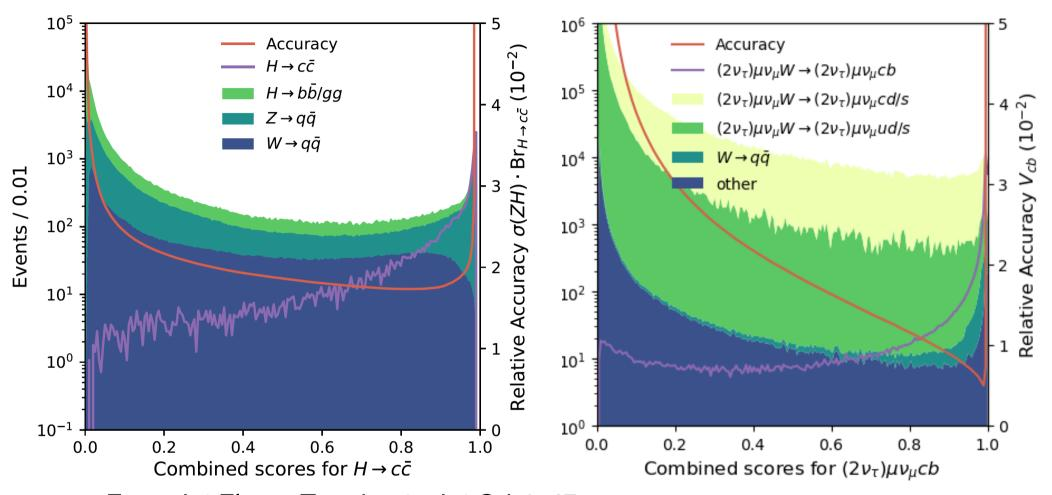
Plot from Javier Mauricio Duarte's talk at ICHEP 2024

- HEP: data intensive + clear, meaningful & interpretable processing
  - Pioneering for neural network application, i.e., in tracking in 1980s
- An irresistible trend:
  - 17/48 parallel talks of Computing &
     Data handling session at ICHEP 2024 are relevant to AI: 11 machine learning, 3 deep learning, 3 neural network
  - Many domestic discussions & efforts
- CEPC is actively implementing AI to its data processing:
  - Trigger + DAQ...
  - Simulation: Fast sim.
  - Reconstruction: PFA, Jet Origin id, etc
  - Analysis

#### Benchmark analyses: Higgs rare/FCNC



#### More benchmarks



- From Jet Flavor Tagging to Jet Origin ID:
  - vvH, H→cc: 3% → 1.7%
  - Vcb: 0.75% → 0.5% (other CKM elements on the target list)

14/01/25

#### 1-1 Correspondence

Holistic description of physics events

Efficient & interpretable information compression: (o(1E5) Hits  $\rightarrow$  o(100) reco particles)

- ~ Confusion Free PFA + Excellent Particle identification
- ~ New method for the detector monitoring & measurements



Search...
Help | Adva

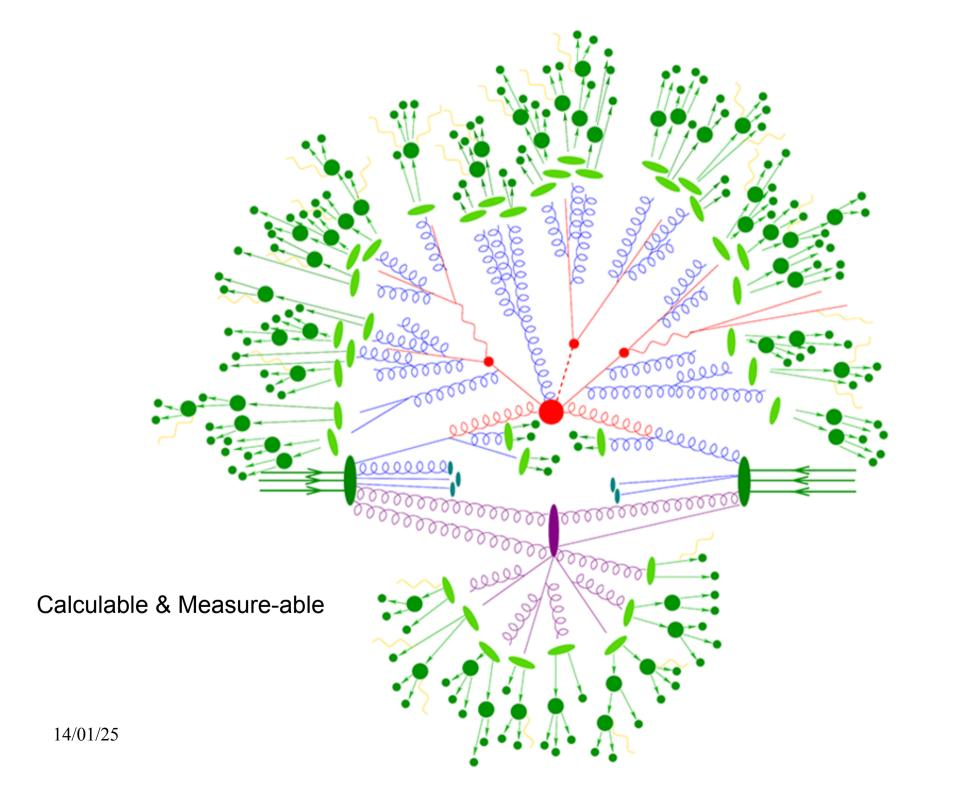
**High Energy Physics - Experiment** 

[Submitted on 11 Nov 2024]

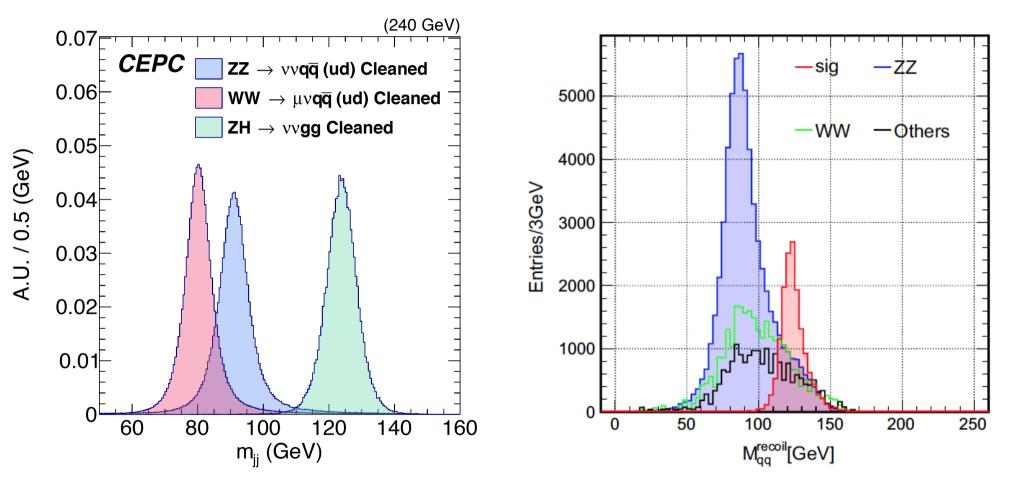
#### One-to-one correspondence reconstruction at the electron-positron Higgs factory

Yuexin Wang, Hao Liang, Yongfeng Zhu, Yuzhi Che, Xin Xia, Huilin Qu, Chen Zhou, Xuai Zhuang, Manqi Ruan

We propose one-to-one correspondence reconstruction for electron-positron Higgs factories. For each visible particle, one-to-one correspondence aims to associate relevant detector hits with only one reconstructed particle and accurately identify its species. To achieve this goal, we develop a novel detector concept featuring 5-dimensional calorimetry that provides spatial, energy, and time measurements for each hit, and a reconstruction framework that combines state-of-the-art particle flow and artificial intelligence algorithms. In the benchmark process of Higgs to di-jets, over 90% of visible energy can be successfully mapped into well-reconstructed particles that not only maintain a one-to-one correspondence relationship but also associate with the correct combination of cluster and track, improving the invariant mass resolution of hadronically decayed Higgs bosons by 25%. Performing simultaneous identification on these well-reconstructed particles, we observe efficiencies of 97% to nearly 100% for charged particles ( $e^{\pm}$ ,  $\mu^{\pm}$ ,  $\pi^{\pm}$ ,  $p/\bar{p}$ ) and photons ( $\gamma$ ), and 75% to 80% for neutral hadrons ( $K_L^0$ , n,  $\bar{n}$ ). For physics measurements of Higgs to invisible and exotic decays, golden channels to probe new physics, one-to-one correspondence could enhance discovery power by 10% to up to a factor of two. This study demonstrates the necessity and feasibility of one-to-one correspondence reconstruction at electron-positron Higgs factories.



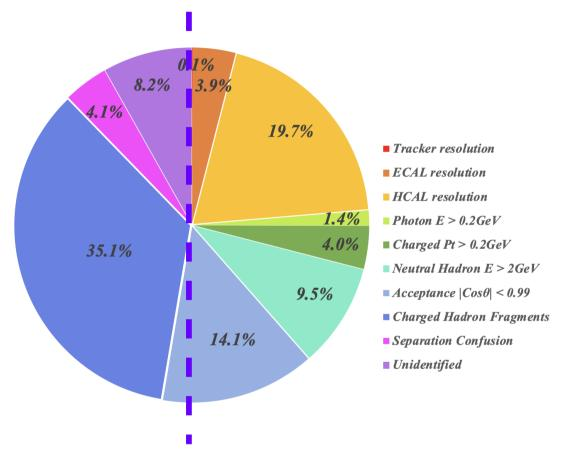
#### Boson Mass Resolution: Key Per. Para



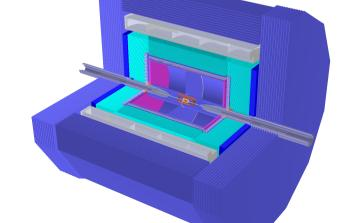
Higgs factory: need BMR < 4% (critical for qqH & qqZ separation using recoil mass to di-jet) Strongly motivated to improve BMR to 3% or even lower, especially for NP & Flavor CDR baseline (left plot): BMR = 3.75%

14/01/25 FCC WS@CERN 33

#### BMR decomposition @ CDR baseline

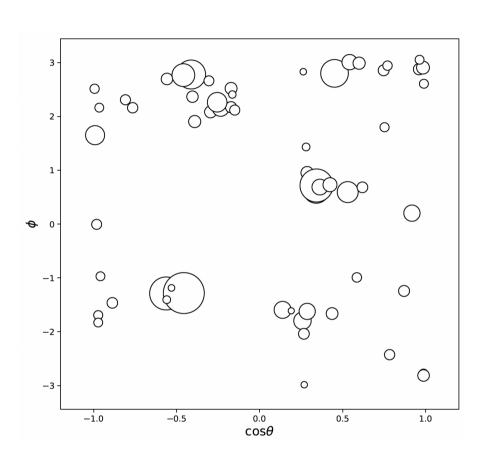


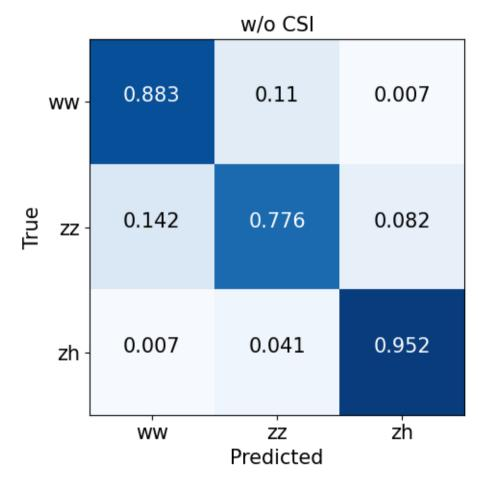
- 1<sup>st</sup> HCAL resolution dominant the uncertainties from intrinsic detector resolution: need better HCAL → usage of GSHCAL
- 2<sup>nd</sup> Leading contribution:
   Confusion from shower
   Fragments (fake particles),
   need better Pattern Reco.



CDR baseline - GRPC HCAL

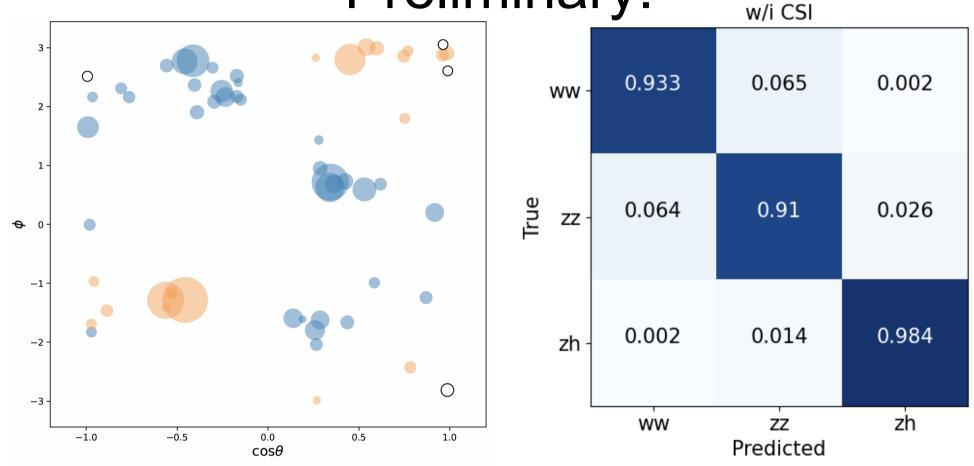
### Analysis with 1-1 corresponding





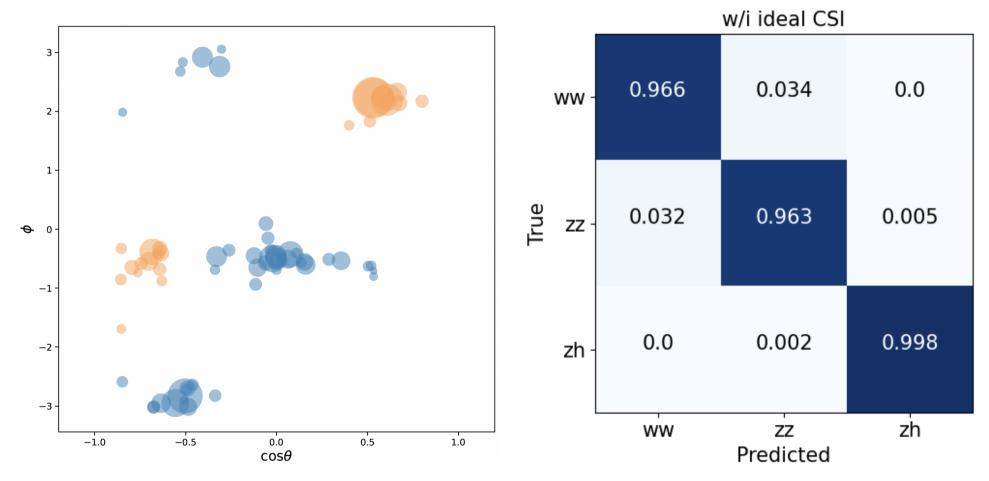
Input all the reconstructed particles... and distinguish ZH,
 WW & ZZ events

# Analysis with 1-1 + CSI (reco) – Preliminary!



 Input all the reconstructed particles, each associated with one reconstructed CSI index.

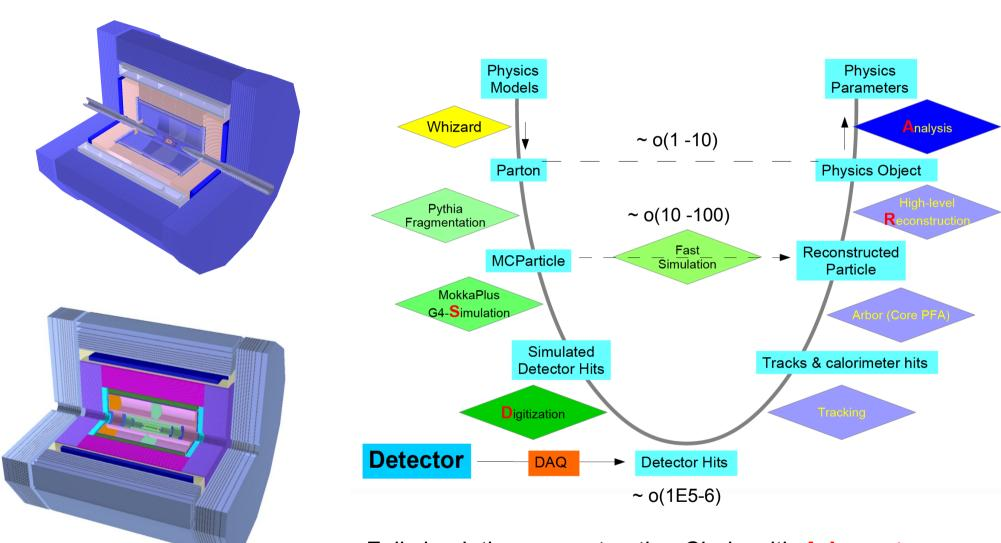
# Analysis with 1-1 + CSI (truth)



- If mark the CSI origin of each final state particle according to truth level info... almost background free with eff. ~ 1.
- Left plot: a reconstructed event with perfect CSI, not truth labeled.

14/01/25 FCC WS@CERN 37

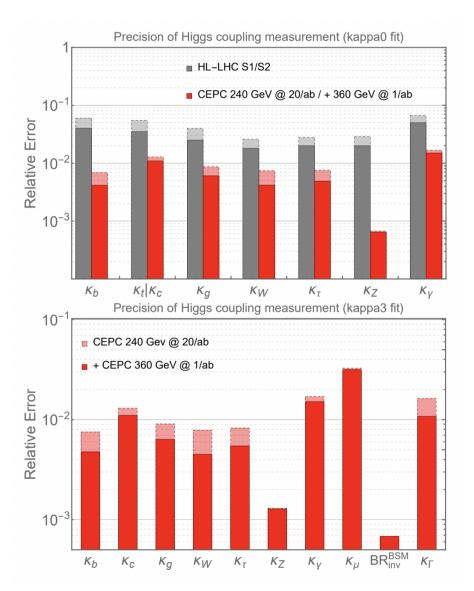
#### **CEPC Detector & Reconstruction**



Full simulation reconstruction Chain with Arbor, etc

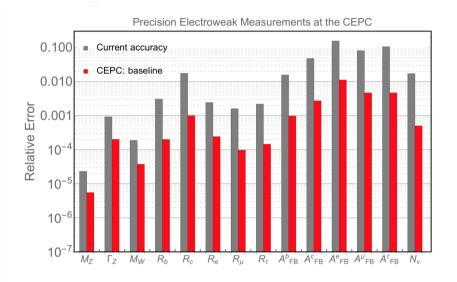
# Higgs & Snowmass White Paper

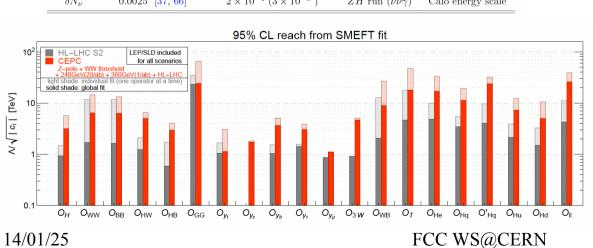
	$240{ m GeV},20~{ m ab}^{-1}$		$360{ m GeV},1~{ m ab}^{-1}$		
	ZH	vvH	ZH	vvH	eeH
inclusive	0.26%		1.40%	\	\
H→bb	0.14%	$\boldsymbol{1.59\%}$	0.90%	1.10%	4.30%
Н→сс	2.02%		8.80%	16%	20%
H→gg	0.81%		3.40%	4.50%	12%
$H{ ightarrow}WW$	0.53%		2.80%	4.40%	6.50%
$H{ ightarrow}ZZ$	4.17%		20%	21%	
H  o  au au	0.42%		2.10%	4.20%	7.50%
$H  o \gamma \gamma$	3.02%		11%	16%	
$H  o \mu \mu$	6.36%		41%	57%	
$H  o Z \gamma$	8.50%		35%		
$\boxed{ \text{Br}_{upper}(H \to inv.)}$	0.07%				
$\Gamma_H$	1.65%		1.10%		

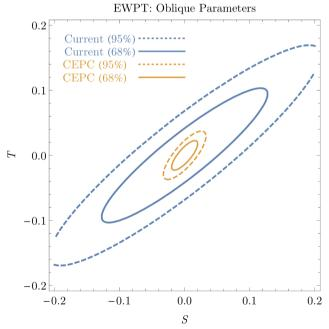


#### EW measurements & SMEFT

Observable	current precision	CEPC precision (Stat. Unc.)	CEPC runs	main systematic
$\Delta m_Z$	2.1 MeV [37–41]	0.1  MeV (0.005  MeV)	Z threshold	$E_{beam}$
$\Delta\Gamma_Z$	$2.3 \ \mathrm{MeV} \ [37-41]$	$0.025~{ m MeV}~(0.005~{ m MeV})$	Z threshold	$E_{beam}$
$\Delta m_W$	9 MeV [42–46	$0.5~\mathrm{MeV}~(0.35~\mathrm{MeV})$	WW threshold	$E_{beam}$
$\Delta\Gamma_W$	49 MeV [46–49]	$2.0~\mathrm{MeV}~(1.8~\mathrm{MeV})$	WW threshold	$E_{beam}$
$\Delta m_t$	$0.76~\mathrm{GeV}~[50]$	$\mathcal{O}(10)~\mathrm{MeV^a}$	$t\bar{t}$ threshold	
$\Delta A_e$	$4.9 \times 10^{-3}$ [37, 51–55]	$1.5 \times 10^{-5} \ (1.5 \times 10^{-5})$	$Z$ pole $(Z \to \tau \tau)$	Stat. Unc.
$\Delta A_{\mu}$	$0.015 \ [37, 53]$	$3.5\times 10^{-5}\ (3.0\times 10^{-5})$	$Z$ pole $(Z \to \mu\mu)$	point-to-point Unc.
$\Delta A_{ au}$	$4.3 \times 10^{-3} \ [37, 51-55]$	$7.0\times 10^{-5}\ (1.2\times 10^{-5})$	$Z$ pole $(Z \to \tau \tau)$	tau decay model
$\Delta A_b$	0.02 [37, 56]	$20 \times 10^{-5} \ (3 \times 10^{-5})$	Z pole	QCD effects
$\Delta A_c$	0.027 [37, 56]	$30\times 10^{-5}\ (6\times 10^{-5})$	Z pole	QCD effects
$\Delta \sigma_{had}$	37 pb [37–41]	$2~\mathrm{pb}~(0.05~\mathrm{pb})$	Z pole	lumiosity
$\delta R_b^0$	0.003 [37, 57–61]	$0.0002 (5 \times 10^{-6})$	Z pole	gluon splitting
$\delta R_c^0$	0.017 [37, 57, 62–65]	$0.001~(2 \times 10^{-5})$	Z pole	gluon splitting
$\delta R_e^0$	0.0012  [37-41]	$2\times 10^{-4}\ (3\times 10^{-6})$	Z pole	$E_{beam}$ and t channel
$\delta R_{\mu}^{0}$	0.002 [37–41]	$1\times 10^{-4}\ (3\times 10^{-6})$	Z pole	$E_{beam}$
$\delta R_{ au}^0$	0.017 [37–41]	$1 \times 10^{-4} \ (3 \times 10^{-6})$	Z pole	$E_{beam}$
$\delta N_{ u}$	0.0025 [37, 66]	$2\times 10^{-4}\ (3\times 10^{-5}\ )$	$ZH$ run $(\nu\nu\gamma)$	Calo energy scale

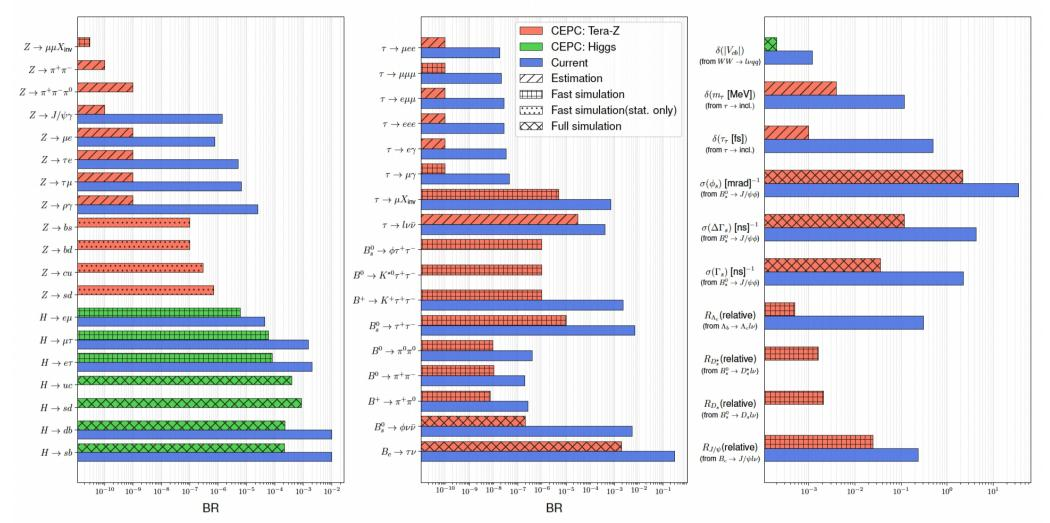







FCC WS@CERN 40

#### Flavor Physics



See the non-seen: i.e, Bc→tauv, Bs→Phivv Orders of magnitudes improvements (1 – 2.5 orders...). Access New Physics with energy scale of 10 TeV, or even above

# New Physics white paper



Contents extends from 40 pages → 200 pages...

Yu Gao, Xuai Zhuang

# Arbor Tree topology of particle shower

Ori. Idea from Henri Videau @ ALEPH

Eur. Phys. J. C (2018) 78:426 https://doi.org/10.1140/epjc/s10052-018-5876-z THE EUROPEAN
PHYSICAL JOURNAL C



Special Article - Tools for Experiment and Theory

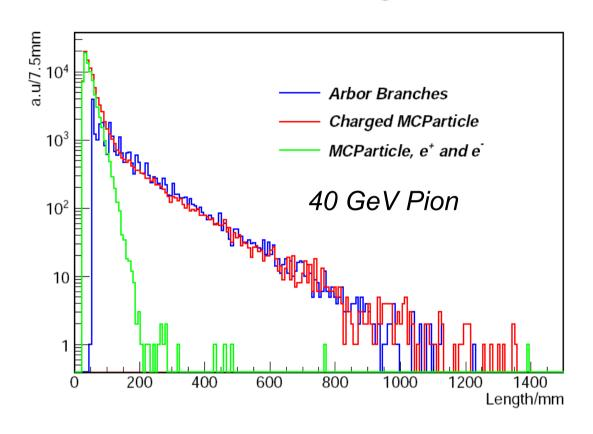
#### Reconstruction of physics objects at the Circular Electron Positron Collider with Arbor


Manqi Ruan<sup>1,a</sup>, Hang Zhao<sup>1</sup>, Gang Li<sup>1</sup>, Chengdong Fu<sup>1</sup>, Zhigang Wang<sup>1</sup>, Xinchou Lou<sup>6,7,8</sup>, Dan Yu<sup>1,2</sup>, Vincent Boudry<sup>2</sup>, Henri Videau<sup>2</sup>, Vladislav Balagura<sup>2</sup>, Jean-Claude Brient<sup>2</sup>, Peizhu Lai<sup>3</sup>, Chia-Ming Kuo<sup>3</sup>, Bo Liu<sup>1,4</sup>, Fenfen An<sup>1,4</sup>, Chunhui Chen<sup>4</sup>, Soeren Prell<sup>4</sup>, Bo Li<sup>5</sup>, Imad Laketineh<sup>5</sup>

- <sup>1</sup> Institute of High Energy Physics, Beijing, China
- <sup>2</sup> Laboratoire Leprince-Ringuet, Ecole Polytechnique, Palaiseau, France
- <sup>3</sup> Department of Physics and Center of high energy and high field physics, National Central University, Taoyuan City, Taiwan
- <sup>4</sup> Iowa State University, Ames, USA
- <sup>5</sup> Institute de Physique Nucleaire de Lyon, Lyon, France
- <sup>6</sup> Institute of High Energy Physics, Chinese Academy of Sciences, Beijing, China
- Physics Department, University of Texas at Dallas, Richardson, TX, USA
- 8 University of Chinese Academy of Sciences (UCAS), Beijing, China

20 GeV Klong reconstructed @ ILD Calo
Curves indicating expected particle
trajectories (from MC-truth)

# Validation: Arbor Branch Length Vs MC Truth






Arbor: successfully tag sub-shower structure

Samples: Particle gun event at ILD HCAL (readout granularity 1cm<sup>2</sup> & layer thickness 2.65cm)

Length:

Charged MCParticle: spatial distance between generation/end points


Arbor branch: sum of distance between neighboring cells



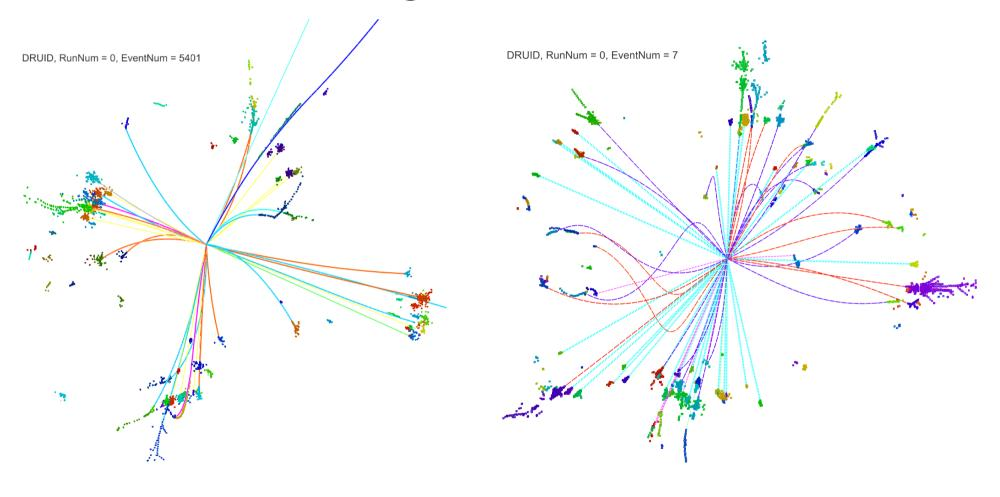


CMS Experiment at LHC, CERN Data recorded: Thu Jan 1 01:00:00 1970 CEST

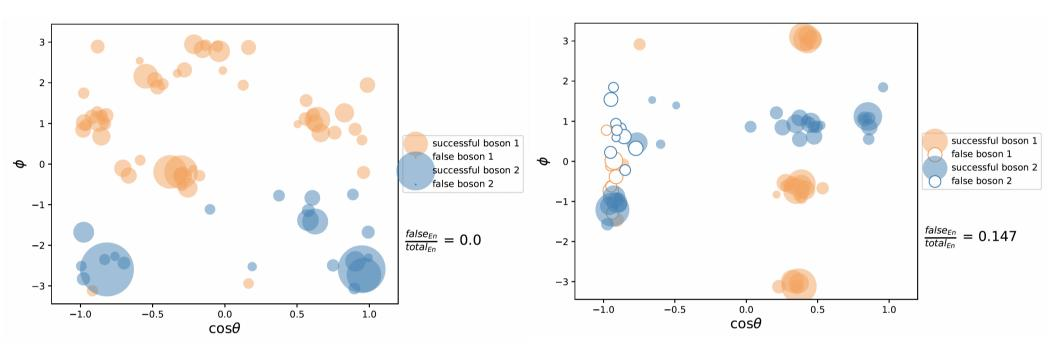
Run/Event: 1 / 1201 Lumi section: 13



# Color Singlet Identification

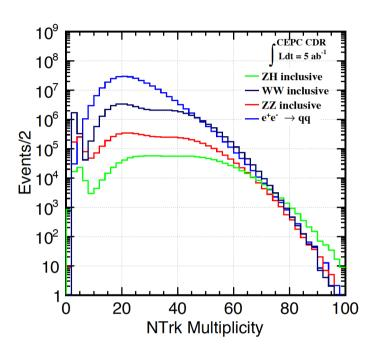


# Color Singlet Identification



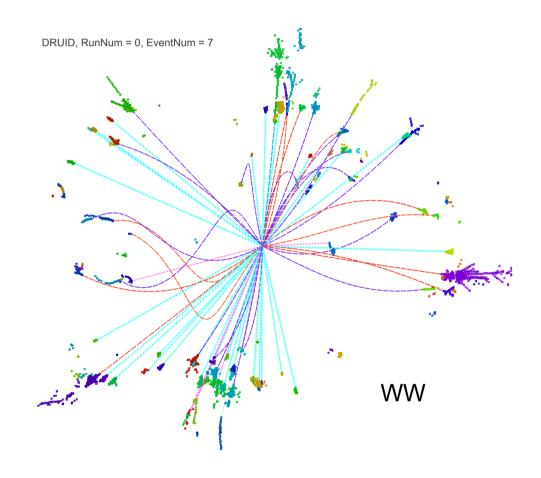
- CSI: identify the color single origin of each final state particle
- Grouping problem: essential for the physics measurements with multi-jet events, i.e., measurements with full hadronic ZH events
- Al might well strongly enhance its performance: compared to conventional jet clustering & matching

#### BM-III: full hadronic WW-ZZ separation

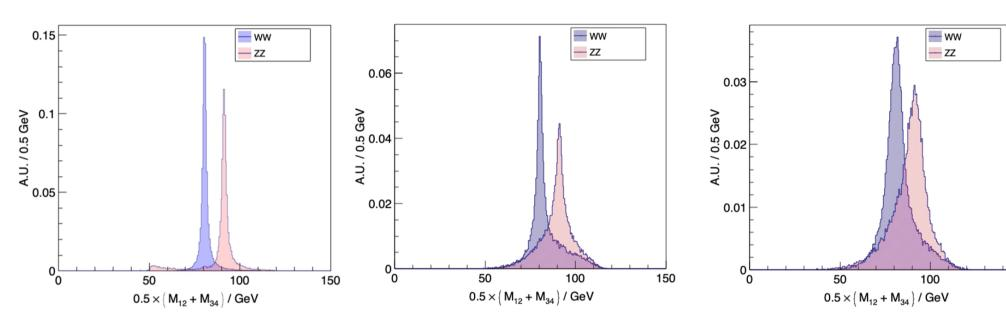




- Typical multiplicity ~ o(100)
- WW-ZZ Separation: determined by
  - Intrinsic boson mass/width
  - Jet confusion from color single reconstruction jet clustering & pairing
  - Detector response



# Jet confusion: the leading term



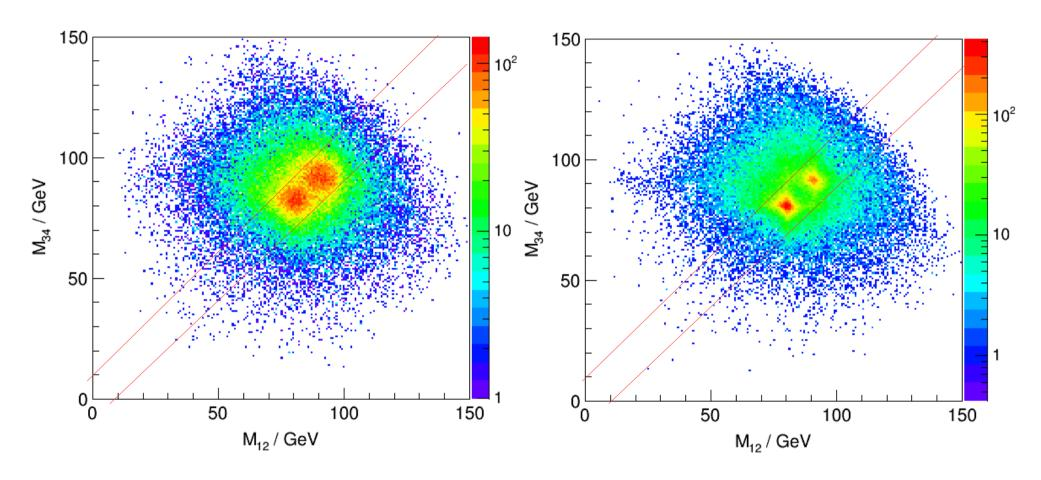
- Separation be characterized by
- Final state/MC particles are clustered into Reco/Genjet with ee-kt, and paired according to chi2
- overlapping ratio =  $\sum_{bins} min(a_i, b_i)$

150

$$\chi^2 = \frac{(M_{12} - M_B)^2 + (M_{34} - M_B)^2}{\sigma_B^2}$$

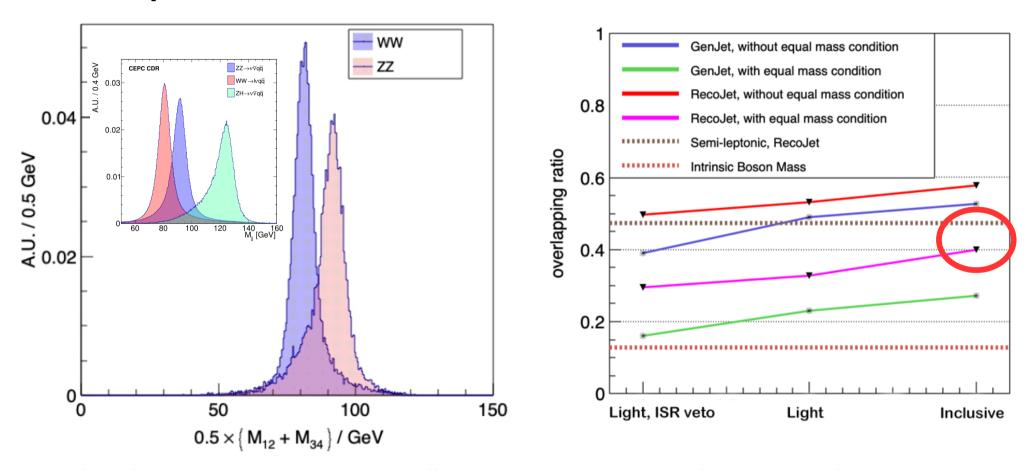
- WW-ZZ Separation at the inclusive sample:
  - Intrinsic boson mass/width lower limit: Overlapping ratio of 13%
  - + Jet confusion Genjet: Overlapping ratio of 53%
  - + Detector response Recojet: Overlapping ratio of 58%

#### Reconstructed mass of the two di-jet system



Equal mass condition |M12 - M34| < 10 GeV: At the cost of half the statistic, the overlapping ratio can be reduced from 58%/53% to 40%/27% for the Reco/Genjet

#### Separation of full hadronic WW-ZZ event



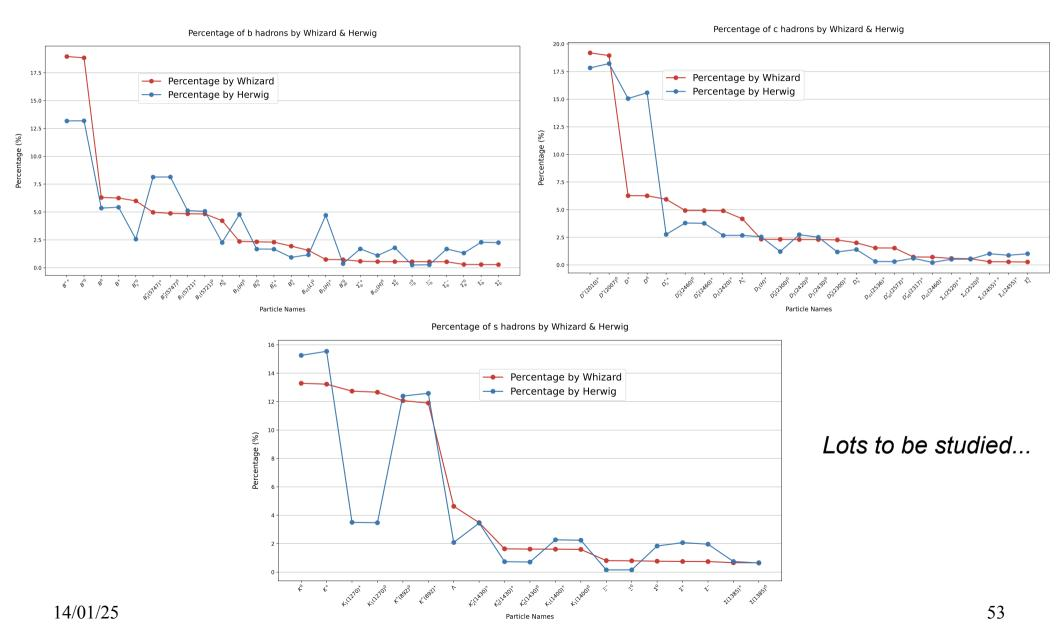
The CEPC Baseline could separate efficiently the WW-ZZ with full hadronic final state.

Critical to develop color singlet reconstruction: improve from the naive Jet clustering & pairing.


Quantified by differential overlapping ratio.

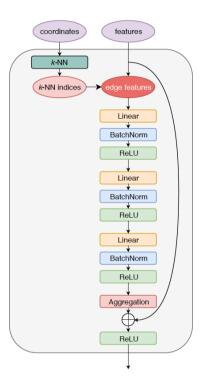
Control of ISR photon/neutrinos from heavy flavor jet is important.

# Fragmentation comparison



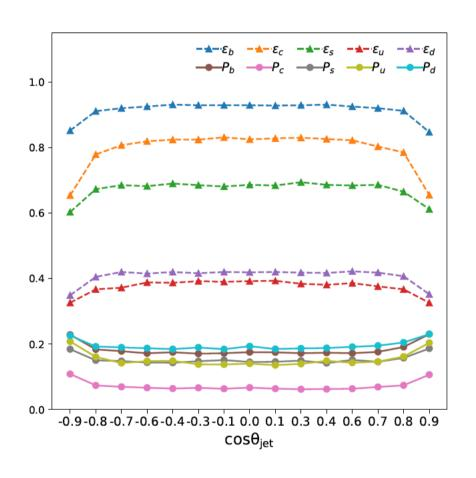
#### Geo. & Tools

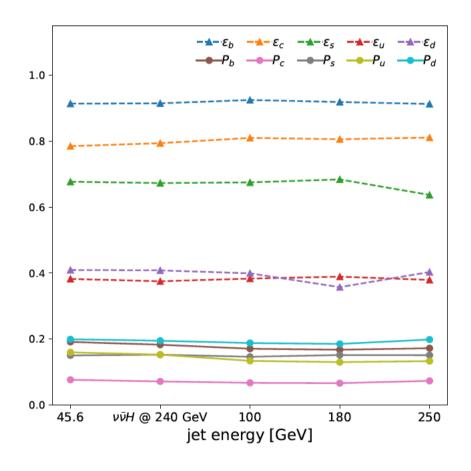




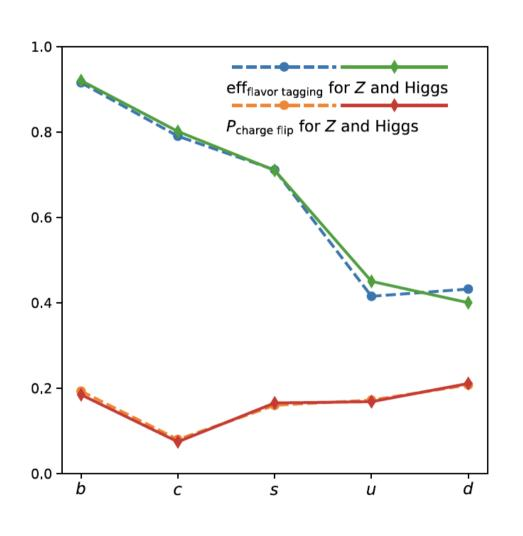
- Jet origin identification: 11 categories (5 quarks + 5 anti quarks + gluon)
- Full Simulated vvH, Higgs to two jets sample at CEPC baseline configuration: CEPC-v4 detector, reconstructed with Arbor + ParticleNet (Deep Learning Tech.)
  - Input: measurable information of all reconstructed jet particles (~ 10 float)
  - Output: 10(11)-likelihoods to different categories
- 1 Million samples each, 60/20/20% for training, validation & test 14/01/25 FCC WS@CERN

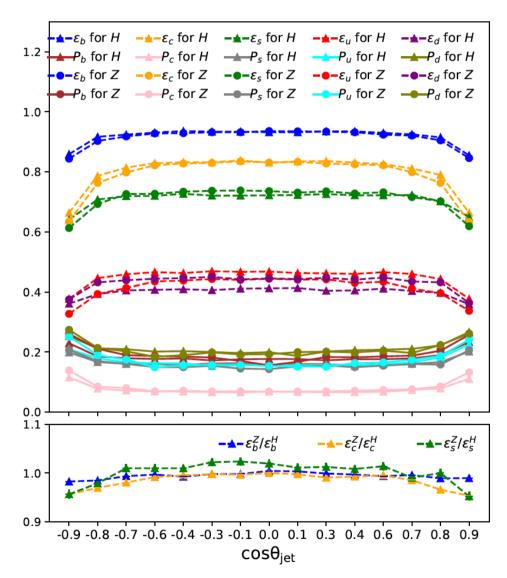
#### Performance V.S. Jet Kinematics





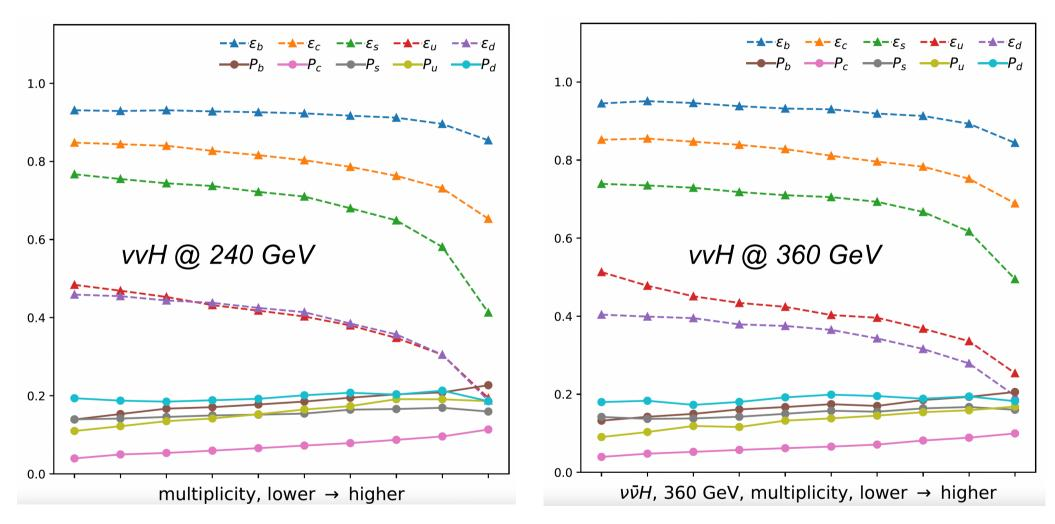
# Performance @ Z and Higgs





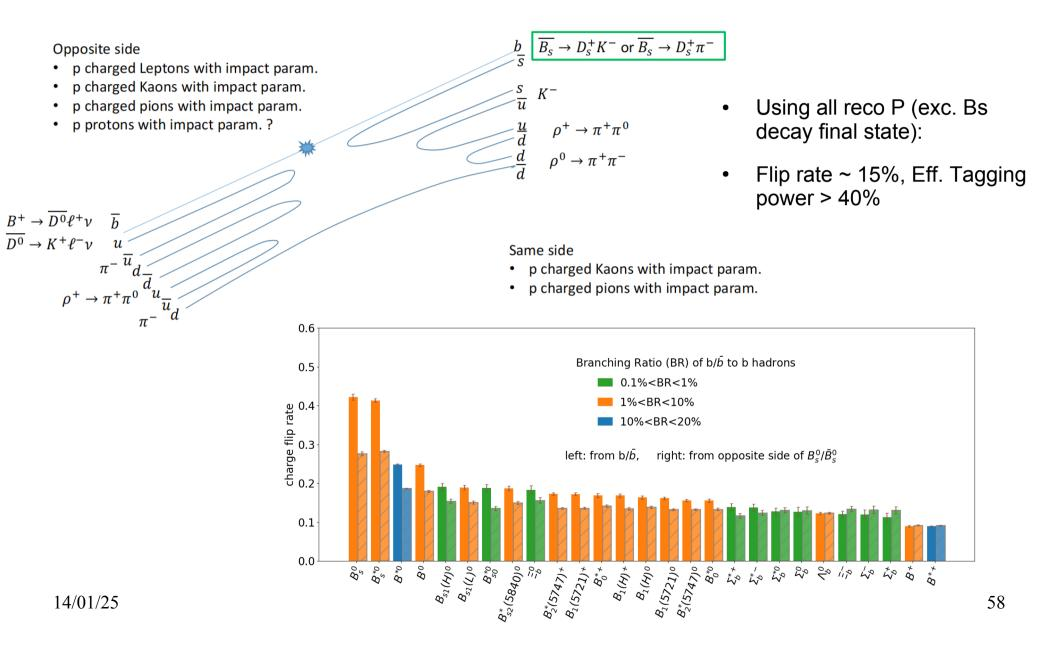
M10 instead of M11

### V.S. Multiplicity

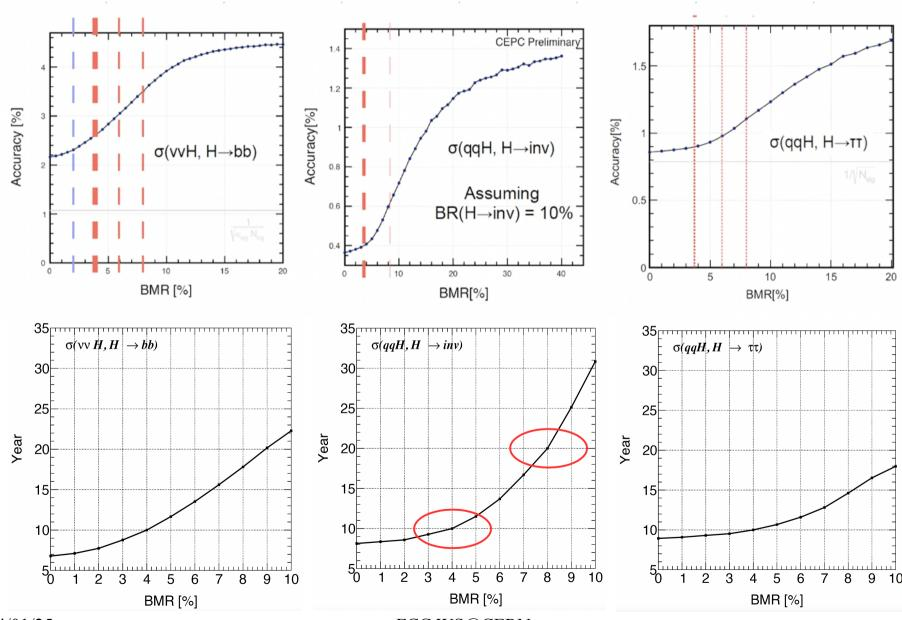


...many patterns need further understanding & towards further optimization...

## B-charge flip rate: Bs oscillations



#### BMR: impact on critical measurements



14/01/25

FCC WS@CERN

#### s-jets: dependency on Leading hadron

