### PEEP

# Proton Energizer of Electrons in Plasma

### Introduction to our initial Workshop CERN September 30, October 1, 2024

Allen Caldwell Max Planck Institute for Physics



Max-Planck-Institut für Physil



## What's Driving Us

Provide accelerator concept for future HEP projects:

- Higgs Factory as next HEP machine (ILC, CLIC, FCC-ee, CEPC, HALHF, C<sup>3</sup>,..., PEEP?)
- eP/eA Collider as QCD Frontier machine (EIC, LHeC, VHEeP, ..., PEEP2?)
- Energy frontier collider (Muon Collider, FCC-hh, CEPC-hh, ..., PEEP3?)

**EIC is happening.** Mature concepts exist for the Higgs Factory. But

New approach can be an attractive option also for the Higgs Factory and high energy eP/eA colliders if it provides a path to future frontier machines. That's our line of attack ...

Selling point: proton-driven PWFA scales well as energy increases

This workshop: discuss some of the issues if this approach is to be competitive

### Laser Wakefield Acceleration

### Acceleration is <u>DEPLETION-LIMITED</u>

i.e., the lasers do not have enough energy to accelerate a bunch of particles to very high energies

e.g.,

$$10^{10} \text{ electrons} \cdot 10^{12} \text{ eV} \cdot 1.6 \cdot 10^{-19} \text{ J/eV} = kJ$$

This is orders of magnitude larger than laser energy today<sup>1</sup>.

If use several lasers – need to have relative timing in the 10's of fs range

<sup>1</sup> with useful repetition rate; i.e., not the NIF laser

## Beam driven PWA

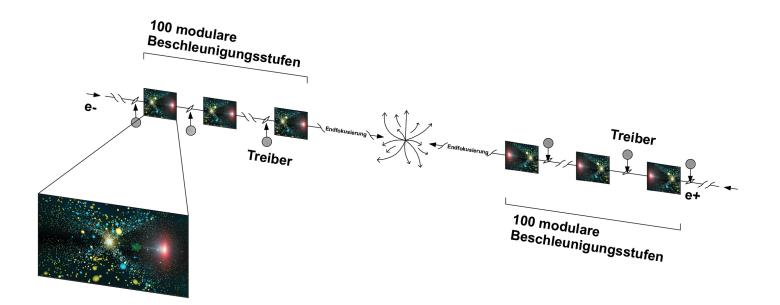
**driving force:** Space charge of drive beam displaces plasma electrons.

But there is a transformer limit theorem for symmetric drive beams:

$$R = \frac{\Delta T^{\text{witness}}}{\Delta T^{\text{drive}}} \le 2 \quad \text{T is the kinetic energy}$$

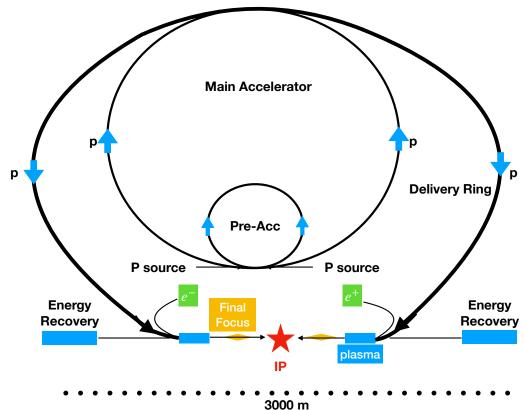
Can be somewhat overcome with drive beam shaping

Result: many stages required to produce a 1TeV electron beam from known electron beams (E.g., SLAC had 45 GeV) or laser drivers.



So why not use protons?

High energy proton beams available today



Basic idea:

- Accelerate protons in conventional circular accelerator
- Transfer energy to electrons in a plasma section
- WRT RF acceleration, much more compact footprint, ecological impact reduced
- can approach  $E_e \approx E_p$

### **Basic Aspects**

Compact driver required ! Today's proton beams have

 $\sigma_z \approx 10 - 30 \text{ cm}$ 

Initial study: assume existing bunches can be compressed: Caldwell, Lotov, Pukhov, Simon, Nature Physics 5, 363 - 367 (2009)

Drive beam: p<sup>+</sup>

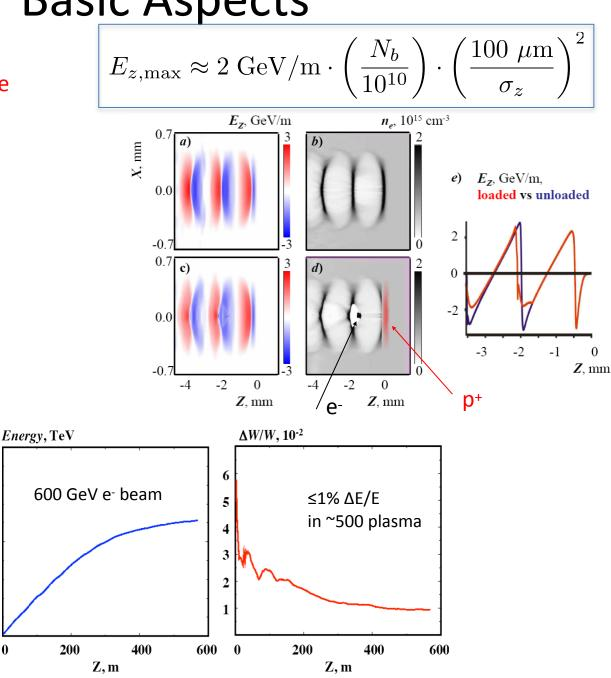
E=1 TeV, N<sub>p</sub>=10<sup>11</sup>  $\sigma_{r}$ =100 µm, $\sigma_{r}$ =0.43 mm  $\sigma_{\rm A}$ =0.03 mrad,  $\Delta$ E/E=10%

1.0

0.5

0.0

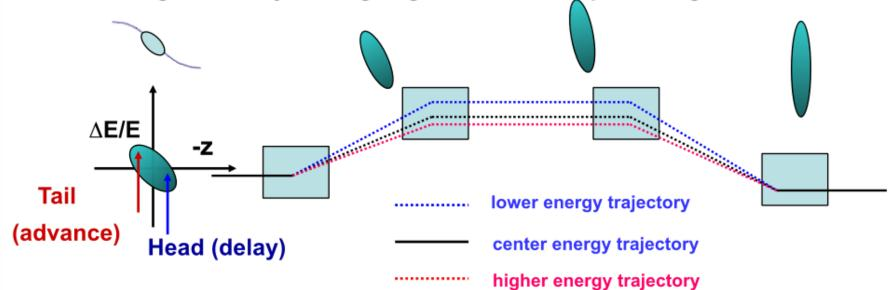
0



# Magnetic bunch compression (BC)

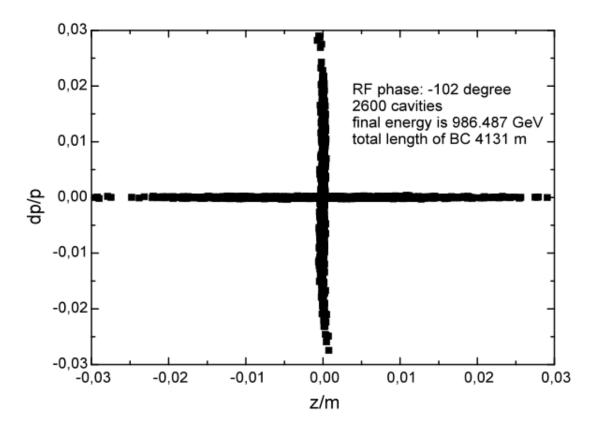
### Beam compression can be achieved:

- (1) by introducing an energy-position correlation along the bunch with an RF section at zero-crossing of voltage
- (2) and passing beam through a region where path length is energy dependent: this is generated by bending magnets to create dispersive regions.



To compress a bunch longitudinally, trajectory in dispersive region must be shorter for tail of the bunch than it is for the head.

## Phase space of beam



See A. Caldwell, G. Xia et al., Preliminary study of proton driven plasma wakefield acceleration, Proceedings of PAC09, May 3-8, 2009, Vancouver, Canada

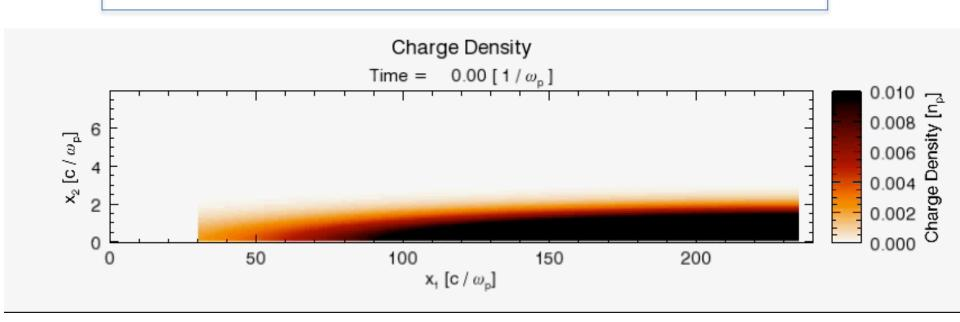
6/23/09

LPWA09 Workshop, Kardamili Greece, June 22-26, 2009 17

## **Modulated Proton Beam**

AWAKE Solution ! microbunches are generated by the interaction between the bunch and the plasma. The microbunches are naturally spaced at the plasma wavelength, and act constructively to generate a strong plasma wake. Investigated both numerically and analytically.

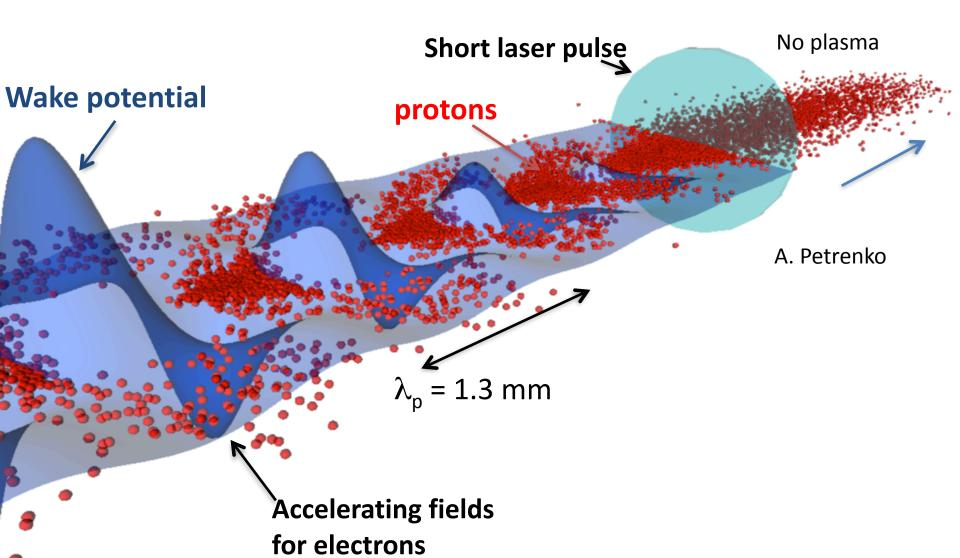
N. Kumar, A. Pukhov, and K. V. Lotov, Phys. Rev. Lett. **104**, 255003 (2010)



Propagation of a 'cut' proton bunch in a plasma. From Wei Lu, Tsinghua University

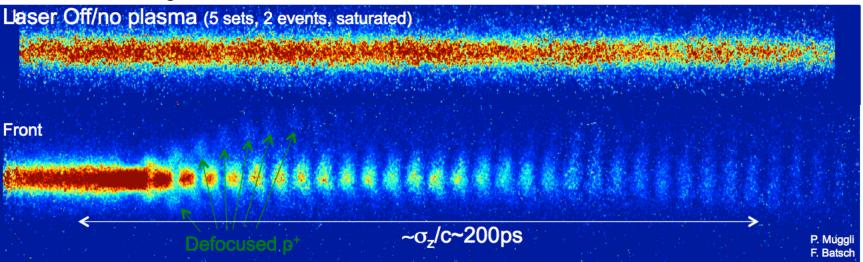
## Seeded self-modulation

The self-modulation can be seeded by a sharp start of the beam (or beam-plasma interaction).



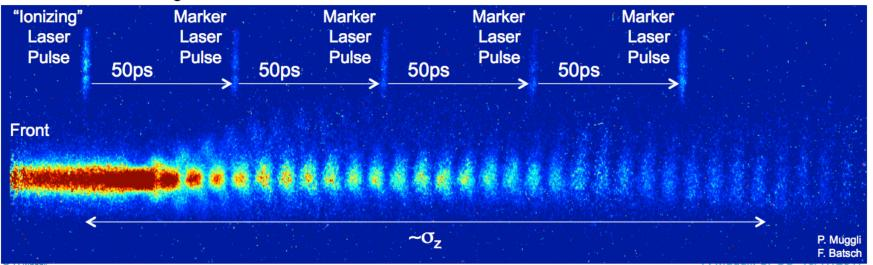
## **Observation of SSM**

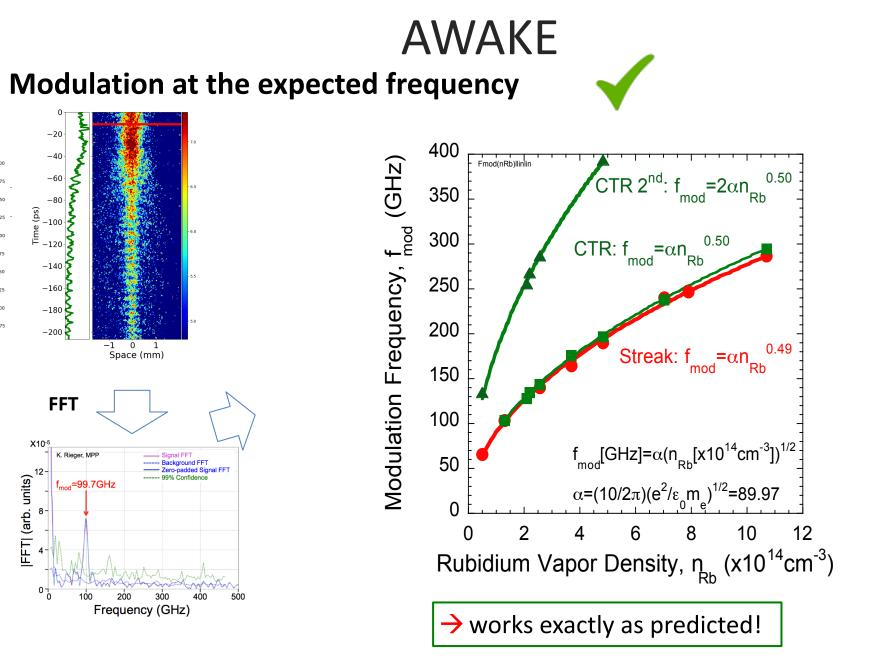
Streak camera Images



#### Streak camera Images

10 events each





## **Electron Injection**

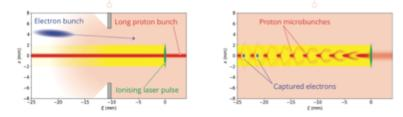
To optimize trapping & acceleration of electrons in the wake of the protons, should match the wake phase velocity to the electron velocity.

For best e-beam parameters, inject electrons after the phase velocity has stabilized.

Pukhov et al., Phys. Rev. Lett. **107**, 145003 (2011)

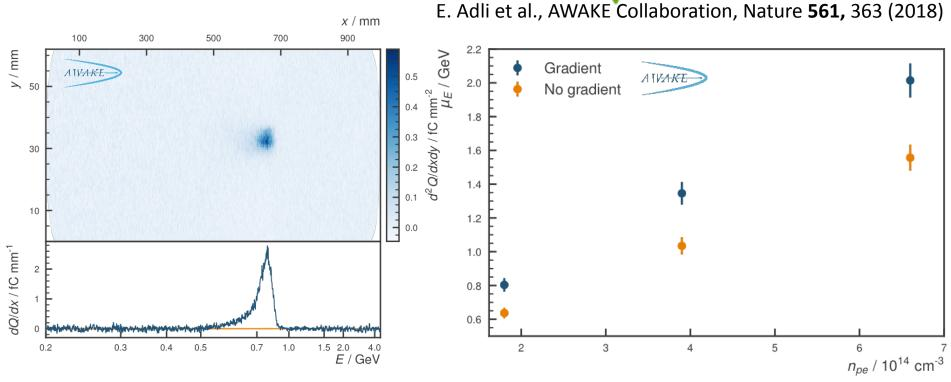
$$(v_{ph}-c)/c, x10^{-4}$$
 (b)  
 $(v_{ph}-c)/c, x10^{-4}$  (b)  
 $(v_{ph}-c)/c, x10^{-4}$  (c)  
 $(v_{$ 

With single plasma cell - side injection



### AWAKE

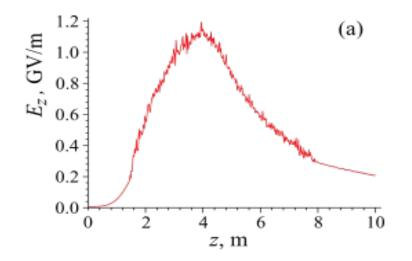
### **Electron Acceleration Results**



Electron acceleration in a proton-driven plasma wakefield works !

With todays existing proton bunches via seeded self-modulation!

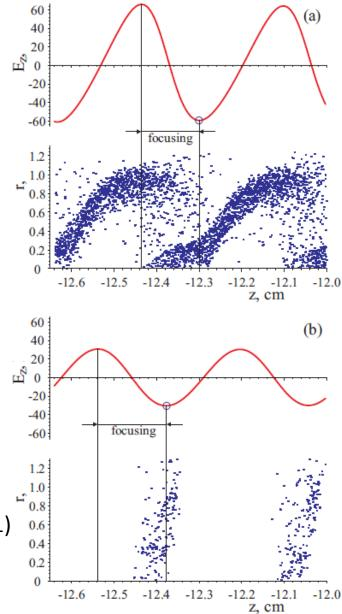
### **Freezing the Modulation**



... wakefield amplitude quickly drops after the beam gets modulated.

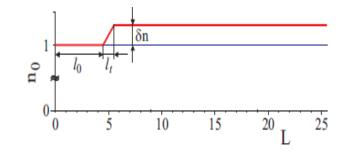
Reason: defocusing regions keep on moving along the beam and destroys the bunches.

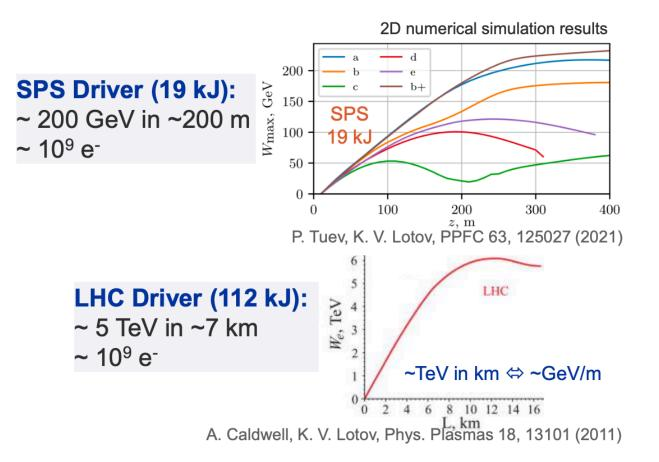
A. Caldwell, K. V. Lotov, Phys. Plasmas 18, 13101 (2011)



### **Freezing the Modulation**

Remedy: control of the wave phase by the plasma density profile





### Run 2 (2021-)

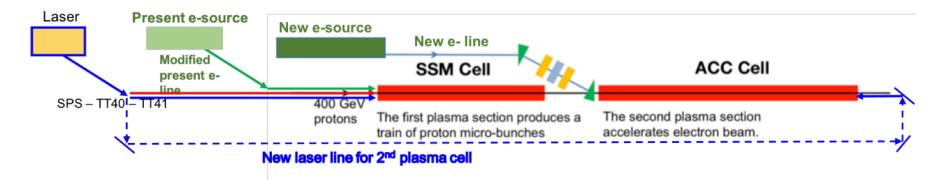
Goals:

stable acceleration of bunch of electrons with high gradients over long distances

'good' electron bunch emittance at plasma exit

Be prepared to start particle physics experiment after Run 2

#### Baseline design



Four phases:

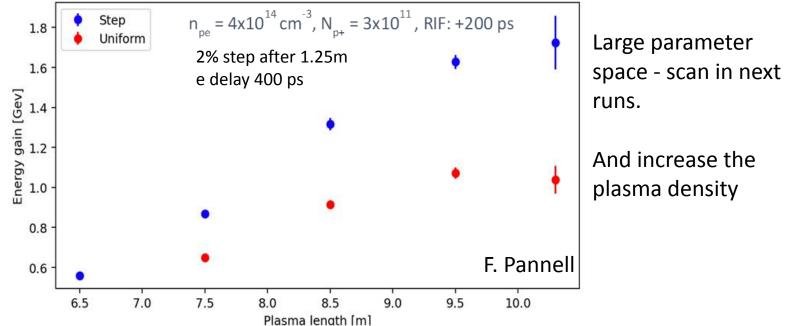
- a) seeding the SSM with an electron bunch (2021-2022)
- b) plasma cell with density step to freeze the modulation structure (2023-2024)
- c) inject electrons & accelerate without emittance blowup (2028-)
- d) implement scalable plasma cell technologies (2028-)

### Preliminary Results Run 2b

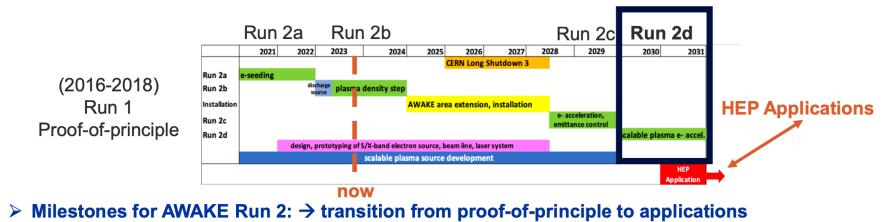


Plungers installed every meter

- better alignment
- can vary plasma length and directly measure gradient



### **Clear Time Line Towards an Accelerator**



M. Turner, SPSC Nov 2023

#### • Physics with a high energy electron beam

- search for dark photons in beam dump experiments
- Fixed target experiments in new energy regime

Energy & Flux important luminosity determined by target properties. Much more relaxed parameters for plasma accelerator

- Physics with an electron-proton or electron-ion collider
  - Low luminosity version of LHeC
  - Very high energy electron-proton, electron-ion collider

New energy regime means new physics sensitivity even at low luminosities !

### **Beyond AWAKE**

AWAKE approach will provide mid-term particle physics opportunities

Longer-term:

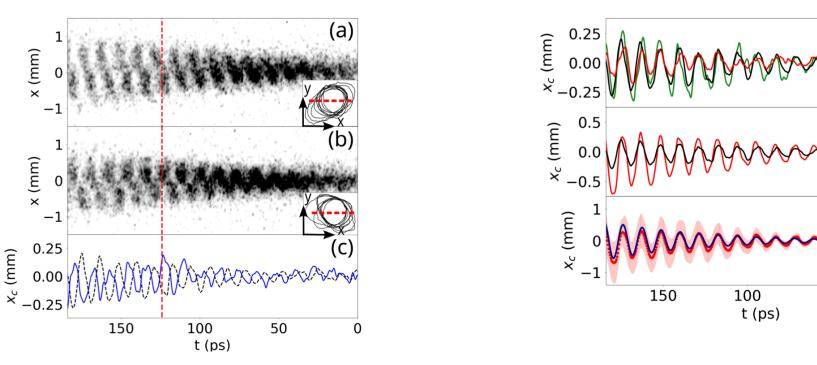
- for collider applications, need scheme to reach interesting luminosity
- only fraction of protons in bunch contribute to generating useful wakefield limiting energy efficiency
- long proton bunches susceptible to hosing instability. May limit full use of proton bunch
- acceleration of electrons using many micro bunches requires very uniform plasma

Investigate:

- high repetition rate proton accelerator  $\rightarrow$  luminosity
- short proton bunches  $\rightarrow$  eases plasma requirements, more efficient use of protons

### Hosing - experimental study

### Using electron bunch seeding



Hosing of a Long Relativistic Particle Bunch in Plasma

T. Nechaeva et al., AWAKE Collaboration Phys. Rev. Lett. 132, 075001 (2024) Triggering the hosing instability can be avoided with aligned seeding.

(a)

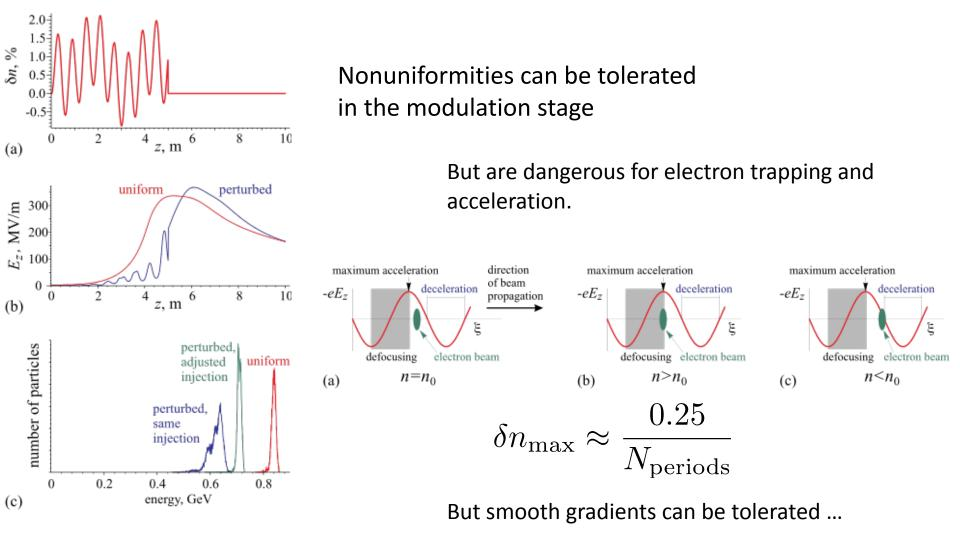
(b)

(c)

0

50

## **Plasma Uniformity**




Lotov, Pukhov, Caldwell, Phys. of Plasmas, 20, 013102 (2013)

## Plasma Uniformity

Challenge: produce long plasmas (hundreds of meters/kilometers) with very uniform density

### Candidates:

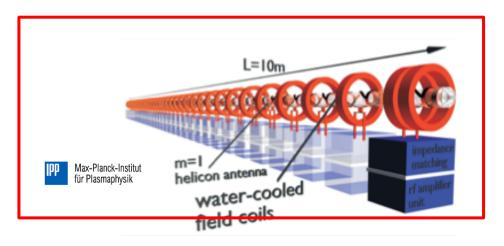


Discharge

IST - Lisbon, CERN and Imperial College

Helicon

Max Planck IPP, U. Wisconsin, EPFL, CERN

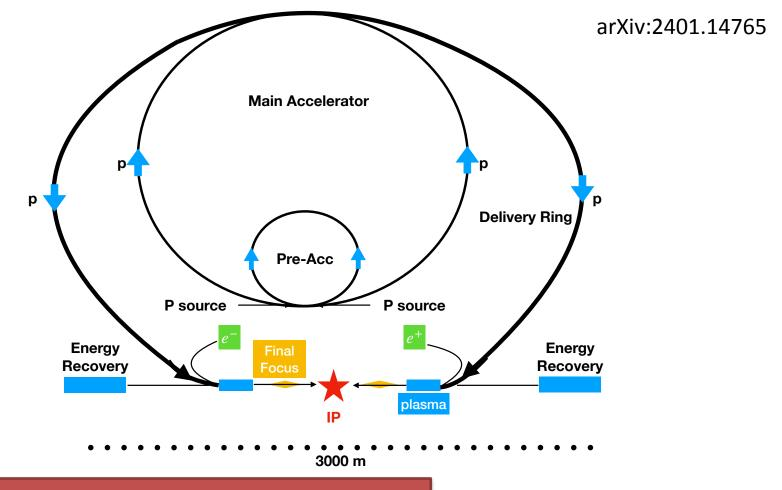


Both technologies allow to reach the wanted plasma densities. Uniformity still to be confirmed.

### Preliminary Investigation of a Higgs Factory based on Proton-Driven Plasma Wakefield Acceleration

J. Farmer,<sup>1, \*</sup> A. Caldwell,<sup>1, †</sup> and A. Pukhov<sup>2, ‡</sup>

<sup>1</sup>Max-Planck-Institut für Physik, München, Germany <sup>2</sup>Heinrich-Heine-Universität Düsseldorf, Düsseldorf, Germany



take Higgs Factory as concrete example and 'generate buzz'

Based on:

- Fast cycling proton synchrotron concept discussed at FNAL for muon/neutrino production
- Assuming short proton bunches could be somehow achieved

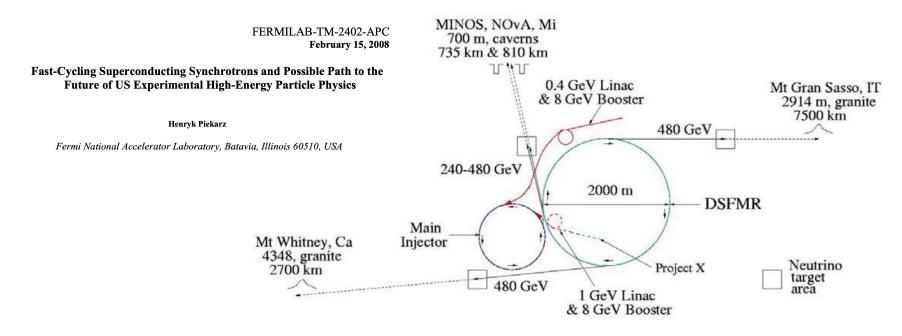
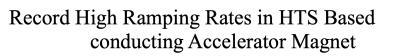


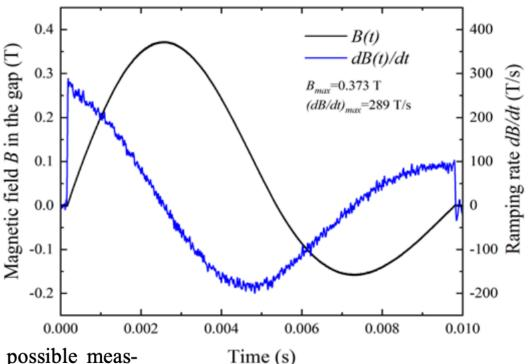
Fig.4. Proposed arrangement of DSFMR at the Fermilab accelerator complex



H. Piekarz, S. Hays, B. Claypool, M. Kufer and V. Shiltsev

IEEE Trans.Appl.Supercond. 32 (2022) 6, 1-4

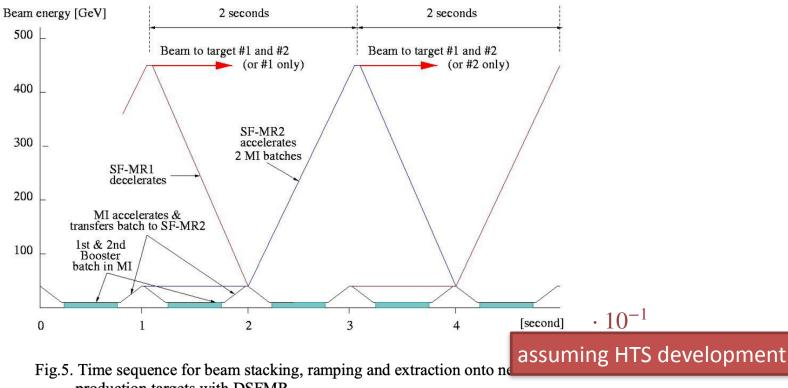
Our future work includes as accurately as possible measurements of the test magnet cable cryogenic power losses. We also will upgrade the magnet power supply to double the discharge voltage of the capacitor bank. This will allow to increase operating current to 2 kA, and the B-field in magnet gaps up to 0.8 T. With such upgrade the dB/dt ramping rates of up to 600 T/s should be achievable allowing to determine cryogenic power losses with higher precision and make projection of required cryogenic support for the future large accelerators more reliable.



Assuming HTS magnets for accelerators become reality, magnet cycling time can be (small) fraction of 1s.

We assume 0.2s cycling time.

Piekarz, FERMILAB-TM-2402-APC



production targets with DSFMR.

We further take the number of bunches and proton/bunch from the Piekarz paper  $n = 10^3$   $N_p = 10^{11}$ and  $E_p = 400 \text{ GeV}$   $\sigma_z = 150 \ \mu\text{m}$   $\Delta E_p / E_p = 0.1$ Details in John's talk

A completely different concept based on a FFAG design is being developed by Ferdinand Willeke which

- Provides a high rep rate
- Produces short proton bunches

A big part of this meeting will be dedicated to discussions after hearing from Ferdinand and the follow-up studies done at CERN. See talks by Ferdi & Jake Flowerdew

## Electrons/Positrons

We did not do any work on the electron/positron source or the beam delivery to the IP

Assumed input normalized emittance  $\epsilon_T = 100 \text{ nm}$  and  $N_e = 2 \cdot 10^{10} \text{ el/positrons}$  per bunch

Emittance preservation (within ~10%) during plasma acceleration shown for electrons For positrons .... will be challenging

### see talks by Alexander Pukhov, John Farmer, Severin Diederich

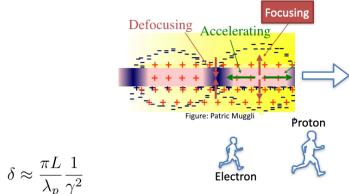
For our beam delivery and luminosity estimates, we took parameters from the ILC assuming that the round beams coming out of the plasma can be manipulated as needed to produce the flat beams. Clearly another point that needs to be investigated

see talk Vera Cilento

### Plasma

We assumed that we can have a 50 kHz rate of proton bunches in the plasma (extract one bunch from the ring every revolution)

The plasma length needed is ca 180m, plasma needs to be tapered in density to offset dephasing  $n_e = 3 - 6 \cdot 10^{14} \text{ cm}^{-3}$ .

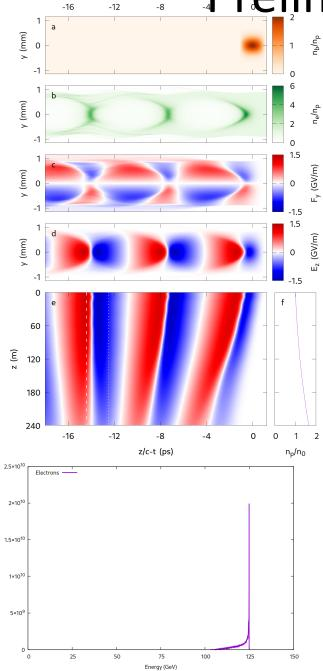


Considerations: secondary ionization, ion motion, scattering and emittance growth ...

### see talk Nelson Lopes for first ideas

## **Preliminary Investigation**

0



z/c-t (ps)

Proton Accelerator Parameter	Symbol	Unit	Value
Proton energy	$E_p$	${ m GeV}$	400
Refill Time	$\tau$	s	0.2
Bunch population	$N_p$	$10^{10}$	10
Number of bunches	n		1000
Longitudinal RMS	$\sigma_z$	$\mu m$	150
Transverse RMS	$\sigma_{x,y}$	$\mu m$	240
Normalized transverse emittance	$\epsilon_{T,p}$	μm	$3-75\ \mu m$
Power Usage	P	MW	150
Plasma Parameters	Symbol	Unit	Value
$e^-$ cell Length	$L_{e^-}$	m	240
$e^+$ cell Length	$L_{e^+}$	m	240
density - upstream	$  n_p$	$10^{14} { m cm}^{-3}$	3.2
density - downstream	$n_p$	$10^{14} { m ~cm^{-3}}$	5.2
$e^{\pm}$ Bunch Parameters	Symbol	Unit	Value
Injection Energy	$E_{e,in}$	${ m GeV}$	1
Final Energy	$E_e$	${ m GeV}$	125
Bunch population	$N_{e^{\pm}}$	$10^{10}$	2
Normalized transverse emittance	$\epsilon_{T,e}$	$\mathbf{n}\mathbf{m}$	100
Hor. beta fn.	$\beta_x^*$	$\mathbf{m}\mathbf{m}$	13
Ver. beta fn.	$\beta_y^*$	$\mathbf{m}\mathbf{m}$	0.41
Hor. IP size.	$egin{array}{c} eta_y^* & & \ \sigma_x^* & \ \sigma_y^* & \ \end{array}$	$\mathbf{n}\mathbf{m}$	73
Ver. IP size.	$\sigma_y^*$	nm	13
	C 1 1	Unit	Value
$e^-e^+$ Collider Parameter	Symbol	Ome	( arao
$e^-e^+$ Collider Parameter Center-of-Mass Energy	$E_{\rm cm}$	GeV	250
	- °		

- - - --

### Comments

Clearly many open issues to be resolved, but

- proton accelerator tunnels exist
- protons can be accelerated in circular accelerators to 7 TeV today : driver energy not a limitation so single stage acceleration of leptons in principle possible
- scaling to higher energies should be a big advantage



2D numerical simulation results

- ee or  $\gamma\gamma$  collider can be considered
- eP, eA & QCD as exciting intermediate project

## This Workshop

Present the preliminary concepts and get feedback from experts!

- high rep rate proton bunch acceleration/compression?
- emittance preservation for positrons in plasma?
- round beams in plasma and flat beams at IP?
- plasma boundary conditions can be met?

• ...

We are looking forward to lots of discussion!

### https://indico.cern.ch/event/1458898/timetable/#20240930

On **Tuesday, 1 October**, **major traffic disruptions** are expected on the **roads around the Meyrin site** from **10.30 a.m. to 12 noon** and from **4.30 to 6 p.m**. including the Route de Meyrin and roads between the CERN Meyrin site and Geneva airport.

These disruptions may also affect **bus 68** and **tram 18** to and from CERN.