Particle Detectors 2/2

Werner Riegler, CERN, werner.riegler@cern.ch

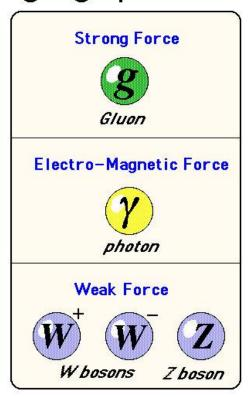
W. Riegler/CERN

The 'Standard Model'


matter particles

	1st gen.	2nd gen.	3rd gen.
Q U A R K	up down	charm S strange	top bottom
L E P T O N	ve e neutrino e electron	νμ μ neutrino μ muon	ντ τ neutrino τ

guage particles



scalar particle(s)



The 'Standard Model'

$$\begin{split} L_{GSW} &= L_0 + L_H + \sum_l \left\{ \frac{g}{2} \, \overline{L}_l \gamma_\mu \vec{\tau} L_l \vec{A}^\mu + g' \bigg[\, \overline{R}_l \gamma_\mu R_l + \frac{1}{2} \, \overline{L}_l \gamma_\mu L_l \, \bigg] B^\mu \right\} + \\ &+ \frac{g}{2} \sum_q \, \overline{L}_q \gamma_\mu \vec{\tau} L_q \, \vec{A}^\mu + \\ &+ g' \bigg\{ \frac{1}{6} \sum_q \, \left[\overline{L}_q \gamma_\mu L_q + 4 \, \overline{R}_q \gamma_\mu R_q \, \right] + \frac{1}{3} \sum_{q'} \, \overline{R}_{q'} \gamma_\mu R_{q'} \bigg\} B^\mu \end{split}$$

$$\begin{split} L_{H} &= \frac{1}{2} (\partial_{\mu} H)^{2} - m_{H}^{2} H^{2} - h \lambda H^{3} - \frac{h}{4} H^{4} + \\ &+ \frac{g^{2}}{4} (W_{\mu}^{+} W^{\mu} + \frac{1}{2 \cos^{2} \theta_{W}} Z_{\mu} Z^{\mu}) (\lambda^{2} + 2\lambda H + H^{2}) + \\ &+ \sum_{l,q,q'} (\frac{m_{l}}{\lambda} \bar{l} l + \frac{m_{q}}{\lambda} \bar{q} q + \frac{m_{q'}}{\lambda} \bar{q}' q') H \end{split}$$

Over the last century this "Standard Model" of Fundamental Physics was discovered by shaying Radioactivity Cosnic Roys Porticle Collisions (Accelerators)

A lorge variety of Detectors and experimental techniques home been developed during this time.

$$E = Ma^{2}$$

$$E = Mb^{2}$$

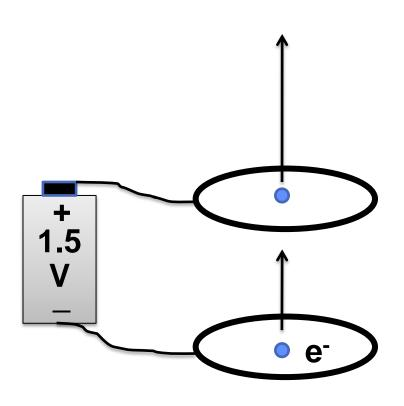
$$E = Mc^{2} = Erergy = Mess$$

$$\vdots$$

$$E = e_0 \cdot 1 \vee 1$$

1 Electron Volt - Evergy on Electron goins as it traverses a Polential Difference of 1V

Build your own Accelerator



$$E_{kin}$$
= 1.5eV =

2 615 596 km/h

Visible Light: 2=500mm, hv ~2.5 eV

Exciled Shobs in Alons: 1-100 keV "X-Rays"

Nuclear Physics: 1-50 MeV

Particle Physics: 1-1000 GeV (LHC 14 TeV)

Higher Measures Energy: 10 20 eV (Casnic Roys)

Lorente Boost:

E.g. Produced by Cosmic Rays (p, He, Li...) colliding with oir in the upper Almosphere ~ 10 km

But we see Muons here on Earth

En ~ 2 GeV, mc2 = 105 MeV -> 7 ~ 19

Relolivity: 3 = 3.7

S = C. 8 = 12.5 km = Earth

Pions: Tot, To - x ~ 2.6. 10 - 8 s, mac2 = 135 MeV 2 GeV - s = 115 m

Pions where discovered in Enulsions exposed to Cosnic Roys on high Mourtains.

~ 180 Selected Particles

7, W, Z, Q, e, M, 3, Ve, Vm, Yz, Tt, To, y, fo (660), 9(20), w (782), y' (858), fo (380), Qo (380), \$\phi(1020), ha (1170), ba (1235), 0,1(1260), f2 (1270), f, (1285), y (1295), T (1300), Q2 (1320), 10 (1370), 1, (1420), w (1420), y (1440), a, (1450), g (1450), 10 (1500), 12 (1525), w (1650), w3 (1670), TC2 (1670), \$ (1680), 93 (1690), 9 (1700), fo (1710), TT (1800), \$ (1850), \$ (2010), a4 (2040), 14 (2050), 12 (2300), 12 (2340), Kt, Ko, Ko, Ko, Ko (892), K, (1270), K, (1400), K* (1410), K, (1430), K, (1430), K* (1680). K, (1770), K, (1780), K, (1820), K, (2045), D, D, D, (2007), D" (2010) , D, (2420), D, (2460), D, (2460) , D, D, D, Ds, (2536) 1, Ds, (2573) 1, B1, B0, B4, B0, B1, Me, (15), J/4(15), Xco (1P), Xca (1P), Xcs (1P), y (25), y (3770), y (4040), y (4160), V (4415), Y (15), Xbo (1P), Xbo (1P), Xbo (1P), Y (25), Xbo (2P), X52 (2P), T (3S), T (4S), T (10860), T (11020), p, n, N (1440), N (1520), N (1535), N (1650), N (1675), N (1680), N (1700), N (1710), N (1720), N (2130), N (2220), N (2250), N (2600), A (1232), A (1600), A (1620), A (1700), A (1905), A (1910), A (1920), A (1930), A (1950), $\Delta(2420)$, Λ , $\Lambda(1405)$, $\Lambda(1520)$, $\Lambda(1600)$, $\Lambda(1670)$, $\Lambda(1690)$, Λ (1800), Λ (1810), Λ (1820), Λ (1830), Λ (1890), Λ (2100), Λ (2110), Λ (2350), Σ^{+} , Σ° , Σ^{-} , Σ (1385), Σ (1660), Σ (1670), $\sum (1750), \sum (1775), \sum (1915), \sum (1940), \sum (2030), \sum (2250), \equiv 0, \equiv 0, = 0$ \equiv (1530), \equiv (1690), \equiv (1820), \equiv (1950), \equiv (2030), Ω , Ω (2250), $\Lambda_{c}^{+}, \Lambda_{c}^{+}, \Sigma_{c}(2455), \Sigma_{c}(2520), \Xi_{c}^{+}, \Xi_{c}^{0}, \Xi_{c}^{+}, \Xi_{c}^{0}, \Xi_{c}$ Ξc(2780), Ξc(2815), Ω°, Λβ, Ξβ, Ξβ, tt

There are Many move

All "	Porhicls with	cs > 1 pm 6 GeV	Level 19		
Particle Mass (nev) Life time x (s) Cx					
T (vā, dī) 140	2.6.10-8	7.8 m		
K = (us, us)		1.2.10-8	3.7 m		
K ° (03, 03)		5.1 · 10-8 8.9 · 10-11	15.5 m 2.7 cm		
Di (cā, ca		1.0.10-12	315 pm		
D° (cū, vē		4.1.10-13	123 pm		
D_s^{t} (cs, cs)	1969	4.9.10-13	14744		
BI (wi,su)	5279	1.7.10-12	502 jum Vertices"		
Bo (ba, as)	5279	1.5-10-12	462 un		
B° (55, 56)	5370	1.5.10-12	438 µm		
$\mathcal{B}_{c}^{t}(c\bar{b},\bar{c}b)$	~6400	~ 5.10-13	150 pm		
p (uva)	938.3	> 1033 Y	~		
n (udd)	939,6	885.75	2.655 · 108 km		
No (uds)	1115.7	2.6.10-10	7.89 cm		
≥ + (vvs)	1189.4	8.0-10-11	2.404 cm		
Z (das)	1137.4	1.5.10-10	4.434 cm		
三°(uss)	1315	2.9.10-10	8.71cm		
= (dss)	1321	1.6.10-10	4.91cm		
Q (sss)	1672	8.2.10-11	2.461 cm		
1 (vac)	2285	~ 2.10-13	60 pm		
Tic (usc)	2466	4.4.10-13	132 pm		
Ec (des)	2472	~1.10-13	29 pm		
10° (ssc)	2638	6.0.10-14	19 mm		
16 (vas)	5620	1.2.10-12	368pm		

From the 'hundreds' of Particles listed by the PDG there are only ~27 with a life time cs > ~ 1 pm i.e. they can be seen as 'tracks' in a Detector.

~ 13 of the 27 have cs < 500 pm i.e. only~mm range at GeV Energies.

→ "short" Ivochs measured with Emulsions or Verlex Detectors.

From the ~14 remaining posticles e^{\pm} , μ^{\pm} , γ , π^{\pm} , K° , p^{\pm} , n

are by far he most frequent ones

A porticle Delector null be able to identify and measure Energy and Momenta of Hese 8 porticles.

Bosics

Invariant Mass:

$$LAB: \frac{m_1, \vec{p}_1, E_1}{m_2, \vec{p}_2, E_2}$$

Reblivity:
$$\tilde{a} = \begin{pmatrix} a & 0 \\ \tilde{a} \end{pmatrix}$$
 $\hat{b} = \begin{pmatrix} b & 0 \\ \tilde{b} \end{pmatrix}$ $\hat{a}\hat{b} = a_0b_0 - \tilde{a}\tilde{b}$

$$E = mc^2 \gamma , \ \tilde{p} = m\tilde{v}\gamma$$

$$\tilde{p} = \begin{pmatrix} E \\ S \\ D \end{pmatrix}, \ \tilde{p}_A = \begin{pmatrix} E_1 \\ S \\ D \end{pmatrix}, \ \tilde{p}_Z = \begin{pmatrix} E_2 \\ S \\ D \end{pmatrix}$$

$$\hat{p} = \tilde{p}_{a} + \tilde{p}_{r} \quad \text{Every} + \text{Monelon Conservation}$$

$$\hat{p}^{2} = (\tilde{p}_{a} + \tilde{p}_{r})^{2} \implies \hat{p} \, \hat{p} = \tilde{p}_{a} \, \hat{p}_{a} + \tilde{p}_{r} \, \hat{p}_{r} + 2 \, \tilde{p}_{a} \, \tilde{p}_{r}$$

$$M^{2}c^{2} = m_{n}^{2}c^{2} + m_{r}^{2}c^{2} + 2 \left(\frac{\epsilon_{n}\epsilon_{r}}{c^{2}} - \rho_{n}\rho_{r} \, \cos \theta \right)$$

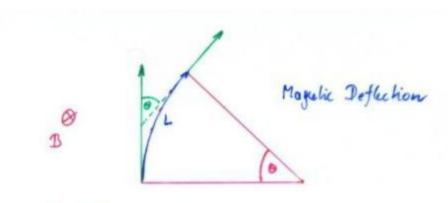
- · Measuring Momenta ont Energies OR
- · Messiving Momenta and identifying Porticles gives the Mess of the original Porticle

Momentum Measurement

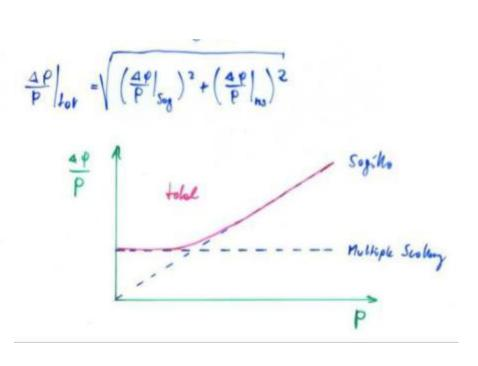
Magnetic Spectrometer: A charged particle describes a circle in a magnetic field:

Limit → **Multiple Scattering**

Multiple Scattering



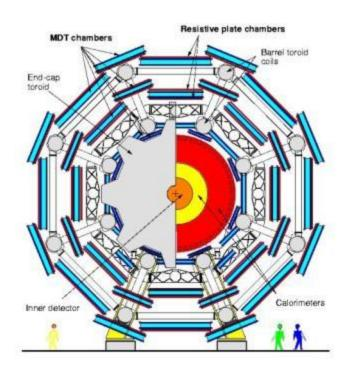
$$\frac{\Delta P}{P} = \frac{\Delta \Theta}{\Theta} = \frac{\Theta_0}{\Theta} = \frac{0.05}{33 \text{ figlibity}} \sqrt{\frac{L}{x_0}}$$

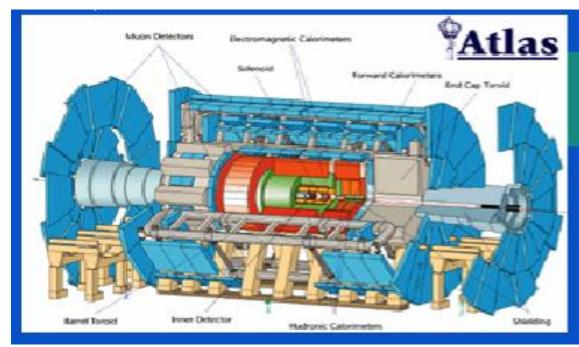


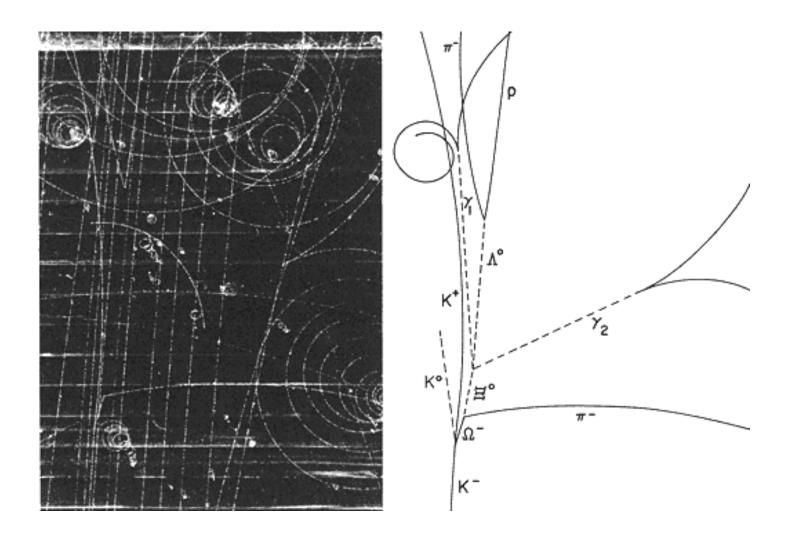
Multiple Scattering

ATLAS Muon Spectrometer: N=3, sig=50um, P=1TeV, L=5m, B=0.4T

 $\Delta p/p \sim 8\%$ for the most energetic muons at LHC







$$e^{\pm}$$
 me = 0.511 MeV

 μ^{\pm} m_n = 105.7 MeV ~ 200 me

 γ m_r = 0, $Q = 0$
 π^{\pm} m_n = 139.6 MeV ~ 270 me

 k^{\pm} m_k = 493.7 MeV ~ 1000 me

 p^{\pm} m_p = 938.3 MeV ~ 2000 me

 k^{\pm} m_k = 497.7 NeV k^{\pm} Q=0

 k^{\pm} m_k = 338.6 MeV k^{\pm} k^{\pm} MeV k^{\pm} The k^{\pm} k^{\pm} MeV k^{\pm} k^{\pm} MeV k^{\pm} k^{\pm} k^{\pm} MeV k^{\pm} k^{\pm

Tracking:

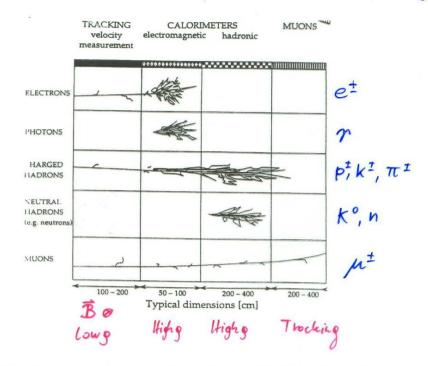
Momentum by bending in the B-field Secondary vertices

Calorimeter:

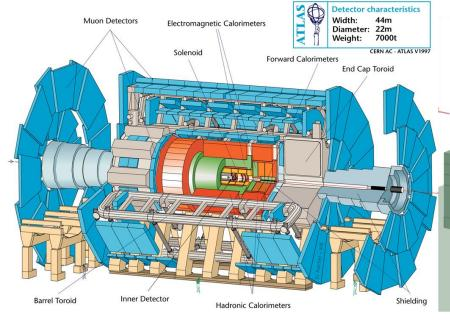
Energy by absorption

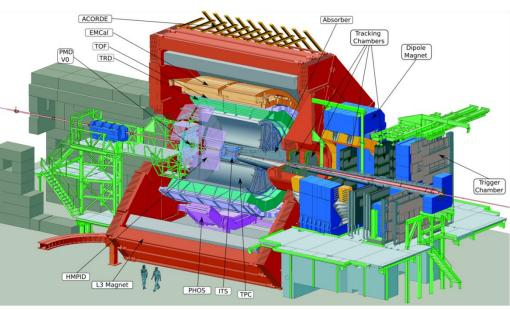
Muons:

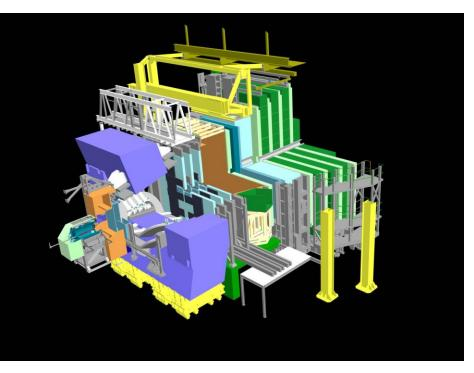
Only particles passing through calorimeters

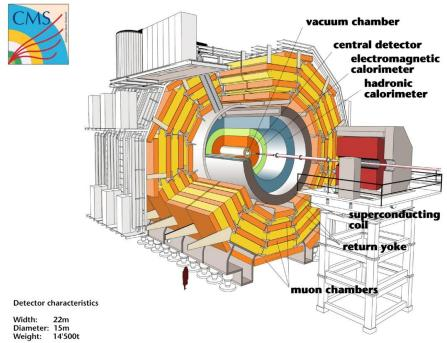


- · Electrons ionite and show Bremsstrakly ove to the small mass
- · Photons don't ionize but show Peir Production in high & Makerial. From Ken on equal to ex
- · Chorged Hodrons ionite and show Hadron Shower in Gerse hobrial.
- · Neutral Hodrors don't ionite and show Hadron Shower in Bense Moderial
- · Myons ionise and don't shower









Verlex Delector **ALEPH** Muon Chambers Inner Tracking Chanter
Time Projection Chanter HEAL Electromagnic Coloninela Hadron Coloninela Muon Detectors

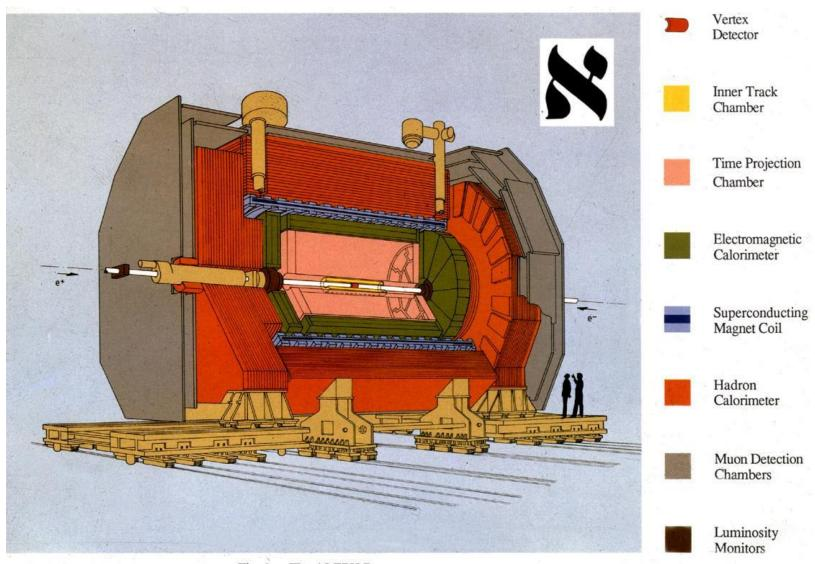
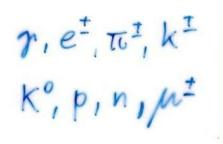
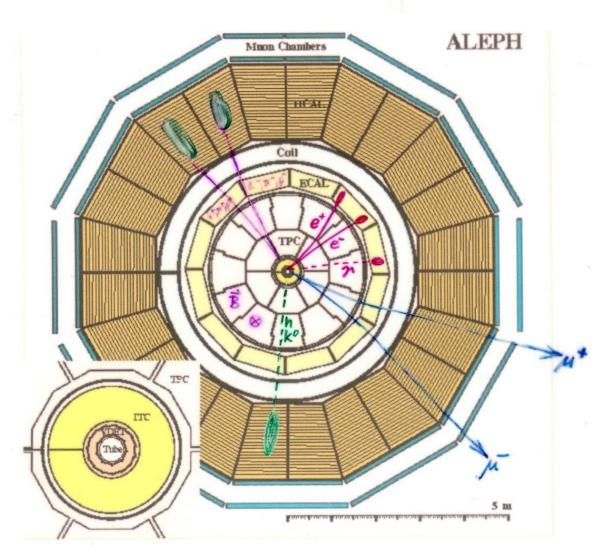
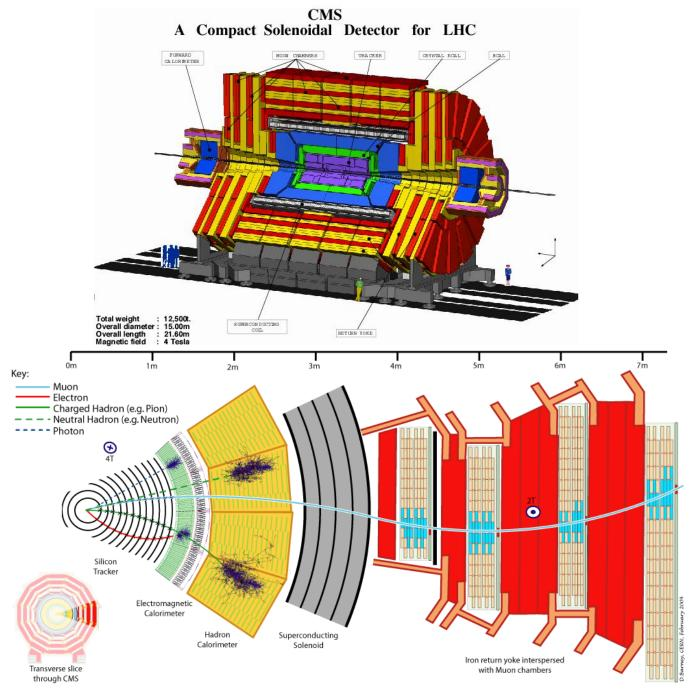


Fig. 1 - The ALEPH Detector

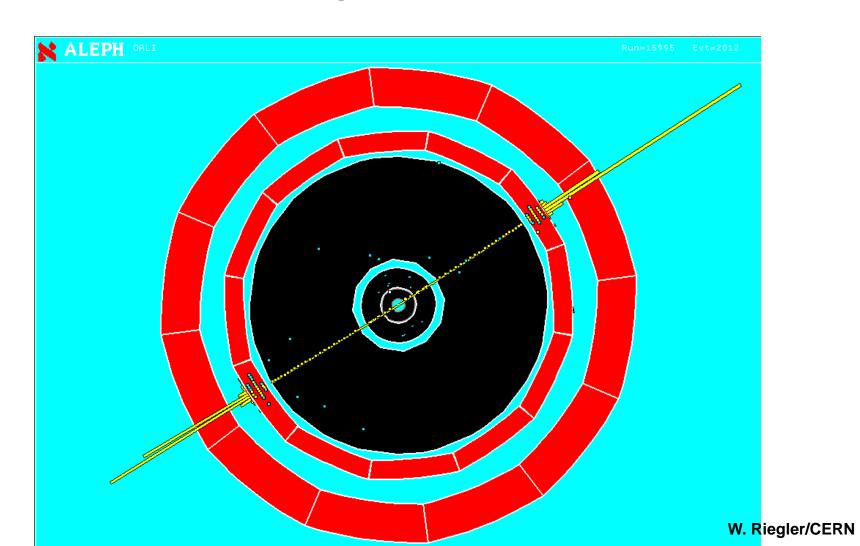






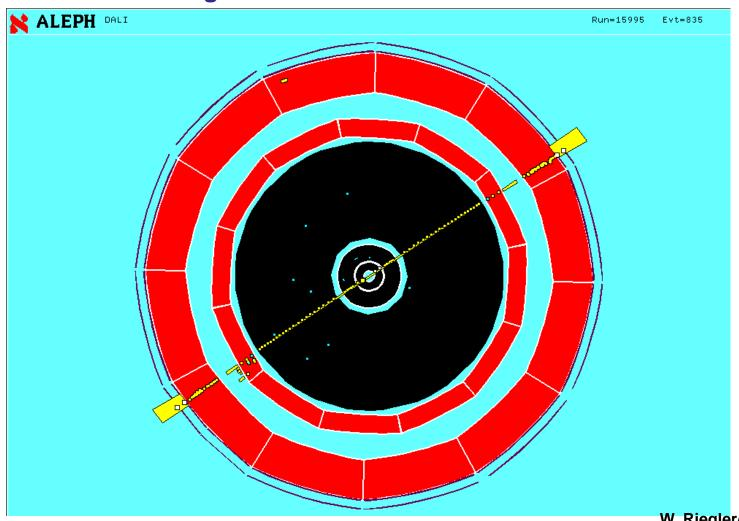
$Z \rightarrow e^+ e^-$

Two high momentum charged particles depositing energy in the Electro Magnetic Calorimeter



$Z \rightarrow \mu^+ \mu^-$

Two high momentum charged particles traversing all calorimeters and leaving a signal in the muon chambers.




W. Riegler/CERN

Interaction of Particles with Matter

Any device that is to detect a particle must interact with it in some way → almost ...


In many experiments neutrinos are measured by missing transverse momentum.

E.g. e^+e^- collider. $P_{tot}=0$, If the Σ p_i of all collision products is $\neq 0 \rightarrow$ neutrino escaped.



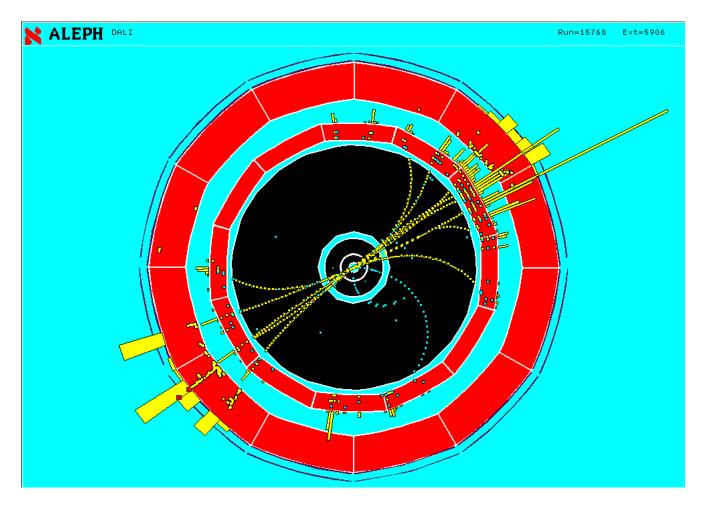
$W^+W^- \rightarrow e^+ m^+ n_e^+ n_m$

Single electron, single Muon, Missing Momentum



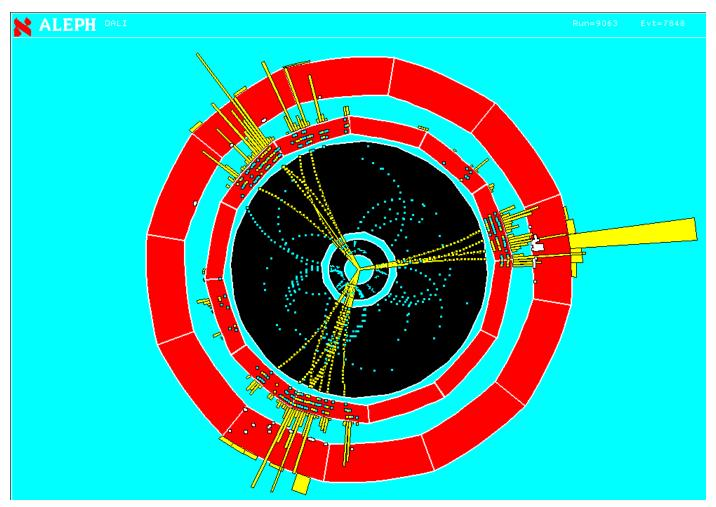
$Z \rightarrow q \overline{q}$

Two jets of particles



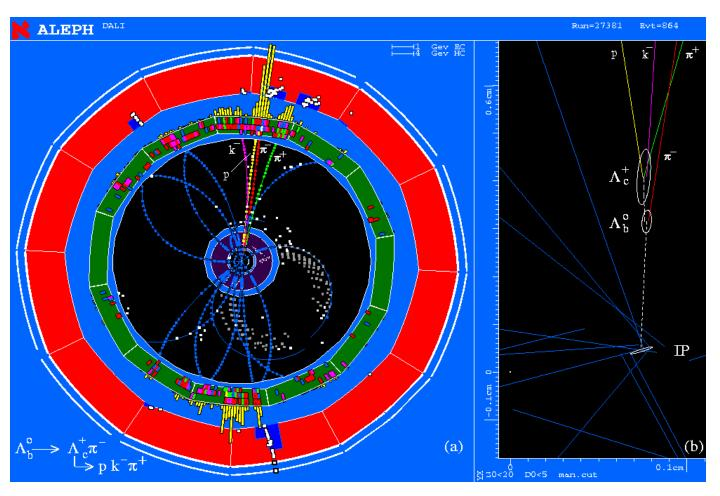
$Z \rightarrow q \overline{q} g$

Three jets of particles

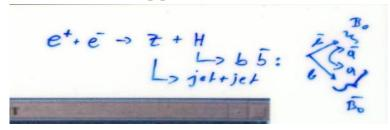


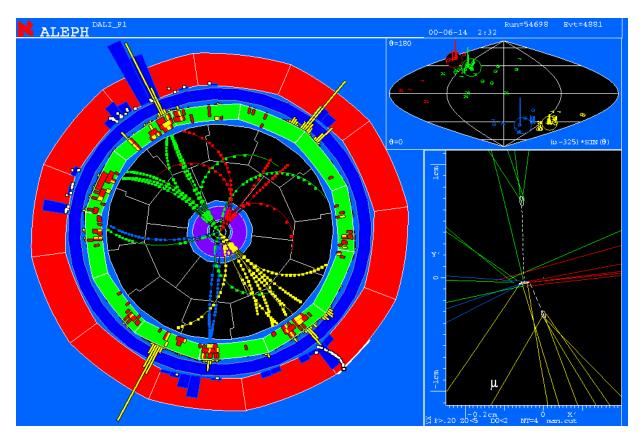
Two secondary vertices with characteristic decay particles giving invariant masses of known particles.

Bubble chamber like – a single event tells what is happening. Negligible background.



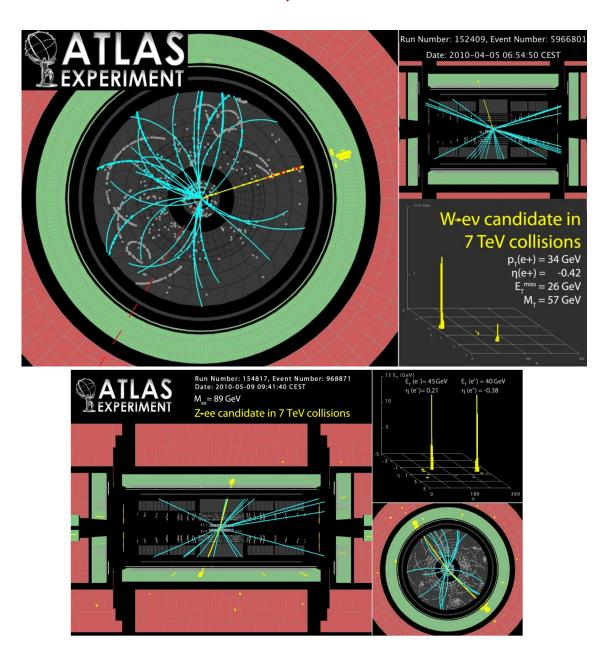
ALEPH Higgs Candidate






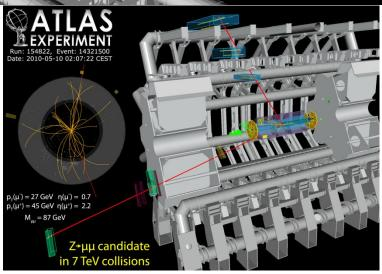
Undistinguishable background exists. Only statistical excess gives signature.

2010 ATLAS W, Z candidates!

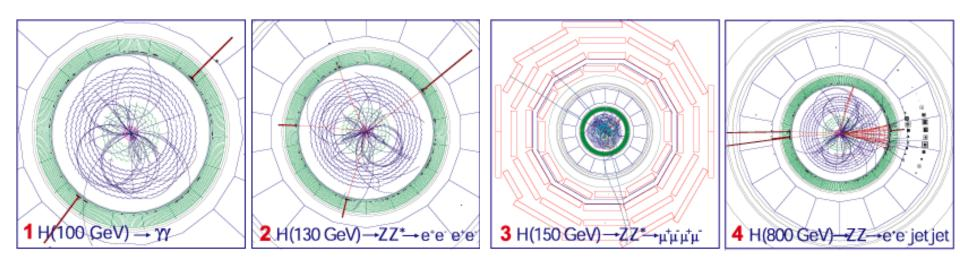


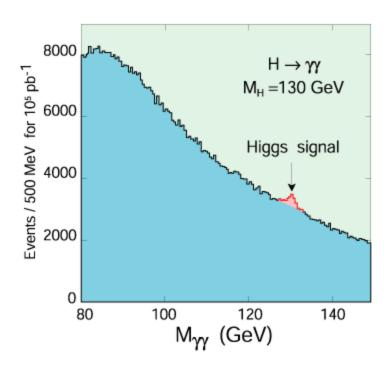
2010 ATLAS W, Z candidates!





Higgs Boson at CMS





Particle seen as an excess of two photon events above the irreducible background.

Principles:

Only a few of the numerous known particles have lifetimes that are long enough to leave tracks in a detector.

Most of the particles are measured though the decay products and their kinematic relations (invariant mass). Most particles are only seen as an excess over an irreducible background.

Some short lived particles (b,c -particles) reach lifetimes in the laboratory system that are sufficient to leave short tracks before decaying \rightarrow identification by measurement of short tracks.

In addition to this, detectors are built to measure the 8 particles

Their difference in mass, charge and interaction is the key to their identification.

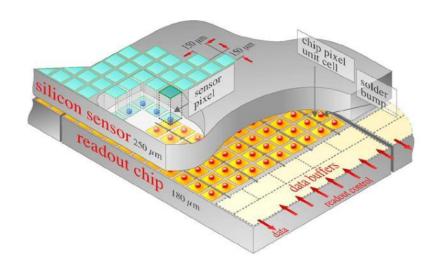
Detector Technologies

Solid state detectors close to the collision point for excellent position resolution to find primary and secondary vertices → silicon pixel detectors.

Solid state detectors (silicon strip detectors) or gas detectors at larger distances for tracking and momentum measurement.


Massive calorimeters with alternating layers of passive absorber material and active detector material for measurement of particle energies.


Silicon Pixel Detectors



ATLAS: 1.4x10⁸ pixels

40 000 000 'images' per second.





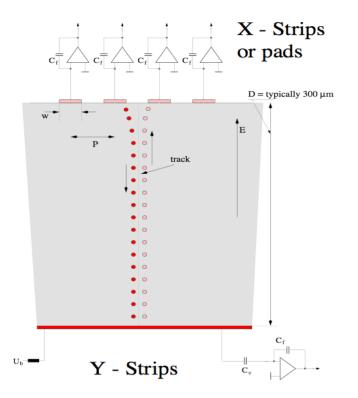
ATLAS Silicon Pixel Detector



Silicon Strip Detectors

Every electrode is connected to an amplifier → Highly integrated readout electronics.


Two dimensional readout is possible.



CMS Outer Barrel Module



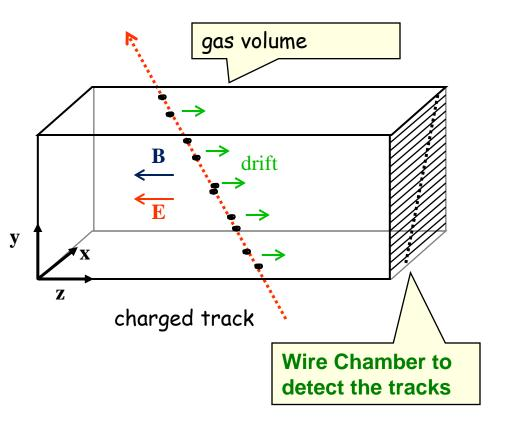
Silicon Strip Detectors

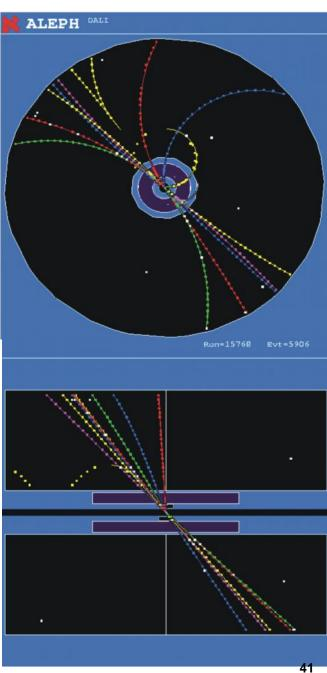


Time Projection Chamber (TPC):

Gas volume with parallel E and B Field.
B for momentum measurement. Positive effect:
Diffusion is strongly reduced by E//B (up to a factor 5).

Drift Fields 100-400V/cm. Drift times 10-100 $\mu s.$ Distance up to 2.5m !





ALICE TPC: Construction Parameters

Largest TPC:

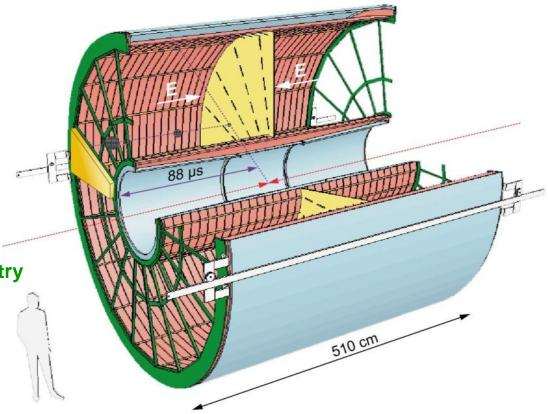
- Length 5m
- Diameter 5m
- Volume 88m³
- Detector area 32m²
- Channels ~570 000

High Voltage:

Cathode -100kV

Material X₀

 Cylinder from composite materials from airplane industry (X₀= ~3%)




ALICE TPC: Pictures of the Construction

Precision in z: 250μm










Wire chamber: 40µm





ALICE TPC Construction

My personal contribution:

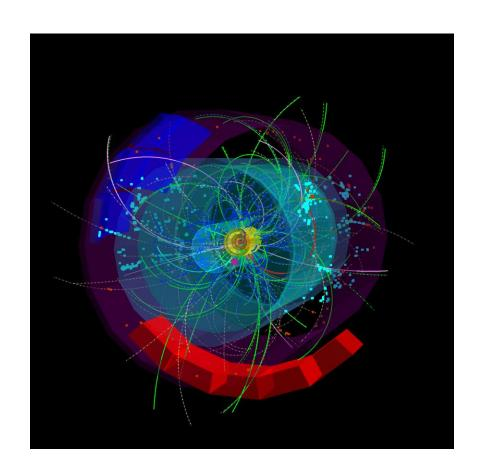
A visit inside the TPC.

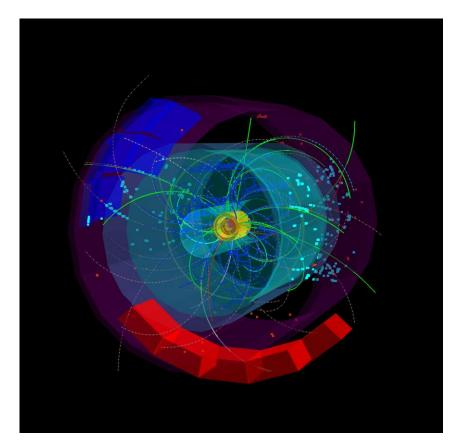


TPC installed in the ALICE Experiment




First 7 TeV p-p Collisions in the ALICE TPC in March 2010!





First Pb Pb Collisions in the ALICE TPC in Nov 2010!



The Geiger Counter reloaded: Drift Tube

ATLAS MDT R(tube) =15mm

Calibrated Radius-Time correlation

TDC

Amplifier Discriminator

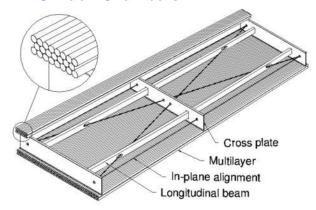
Primary electrons are drifting to the wire.


Electron avalanche at the wire.

The measured drift time is converted to a radius by a (calibrated) radius-time correlation.

Many of these circles define the particle track.

ATLAS Muon Chambers





ATLAS MDTs, 80µm per tube

The Geiger counter reloaded: Drift Tube

Atlas Muon Spectrometer, 44m long, from r=5 to11m. 1200 Chambers

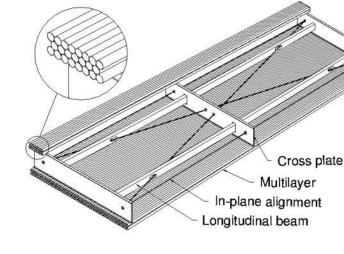
6 layers of 3cm tubes per chamber.

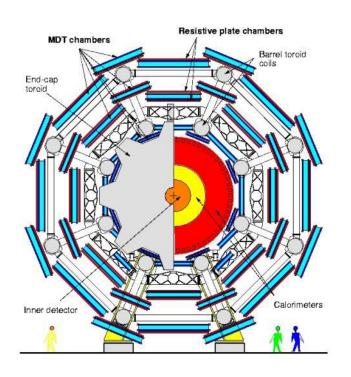
Length of the chambers 1-6m!

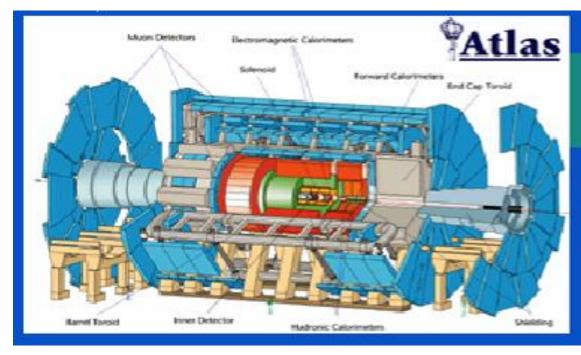
Position resolution: 80μ m/tube, $<50\mu$ m/chamber (3 bar)

Maximum drift time ≈700ns

Gas Ar/CO₂ 93/7





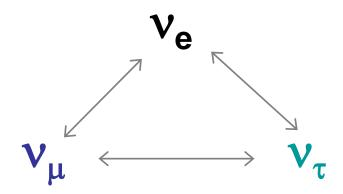


Detector Systems

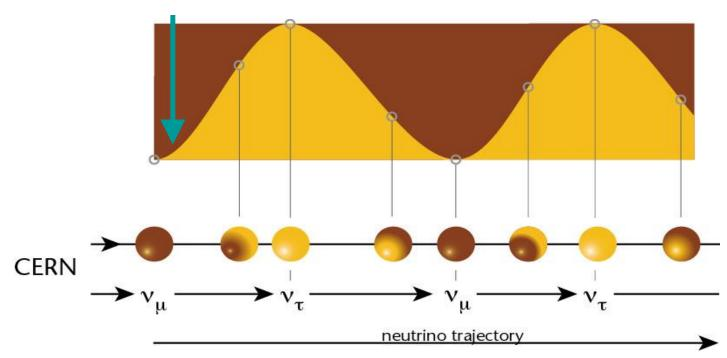
CERN Neutrino Gran Sasso

(CNGS)

If neutrinos have mass:



Muon neutrinos produced at CERN. See if tau neutrinos arrive in Italy.



CNGS Project

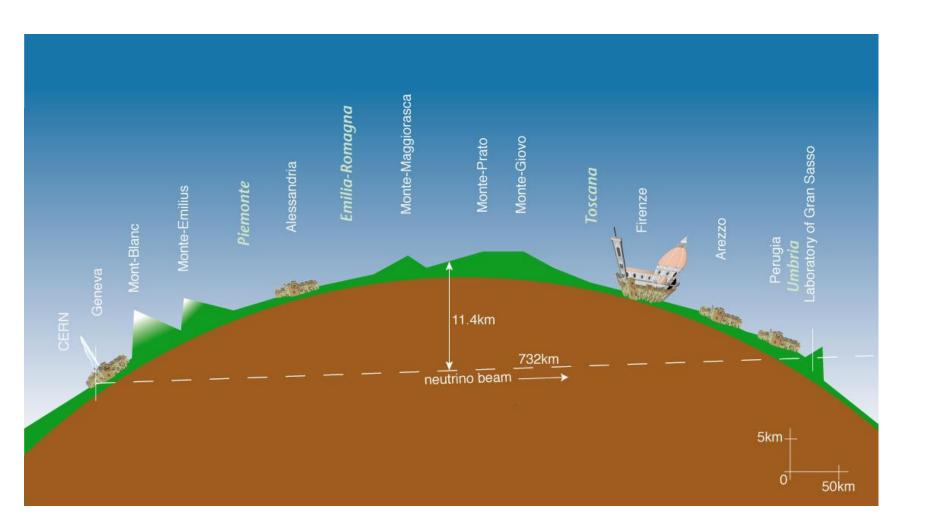
CNGS (CERN Neutrino Gran Sasso)

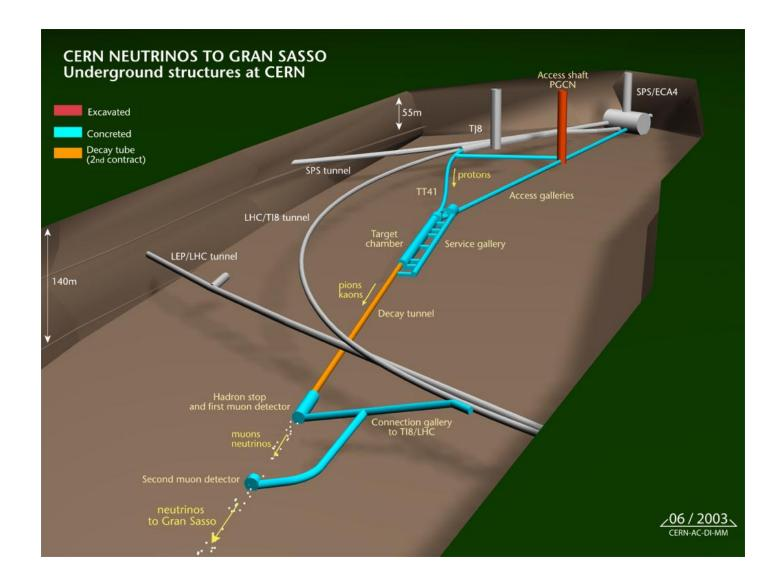
- A long base-line neutrino beam facility (732km)
- send ν_{μ} beam produced at CERN
- detect ν_τ appearance in OPERA experiment at Gran Sasso

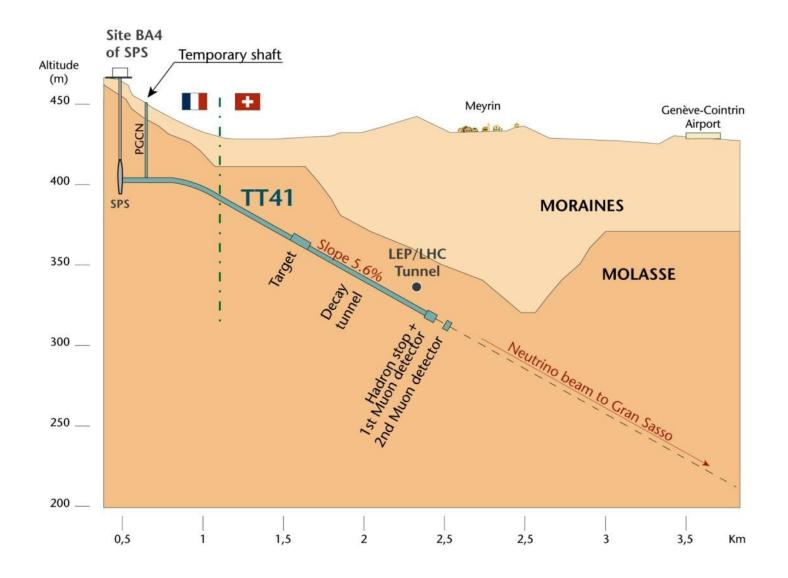




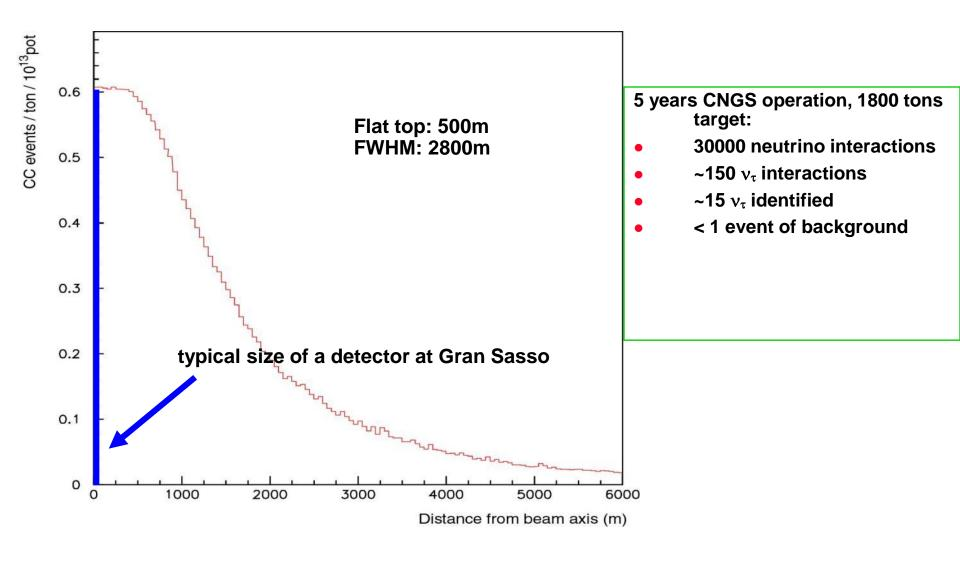
direct proof of ν_{μ} - ν_{τ} oscillation (appearance experiment)







Radial Distribution of the v_{μ} -Beam at GS



W. Riegista CERN

Neutrinos at CNGS: Some Numbers

 2×1019

For 1 year of CNGS operation, we expect:

protons on target

protons on target	2 X 10 'S
pions / kaons at entrance to decay tunnel	3 x 10 ¹⁹
	4.010

ν_{μ}	in	direction	of	Gran	Sasso	10	19
-------------	----	-----------	----	------	-------	----	----

$$v_{\mu}$$
 in 100 m² at Gran Sasso 3 x 10¹⁴

$$V_{\mu}$$
 events per day in OPERA ≈ 2500

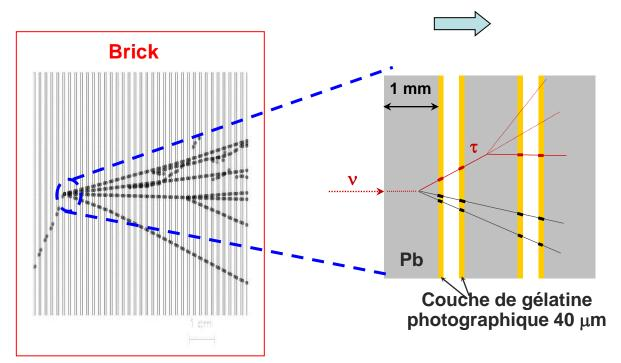
$$V_{\tau}$$
 events (from oscillation) ≈ 2


Basic unit: brick

56 Pb sheets + 56 photographic films (emulsion sheets)

Lead plates: massive target

Emulsions: micrometric precision

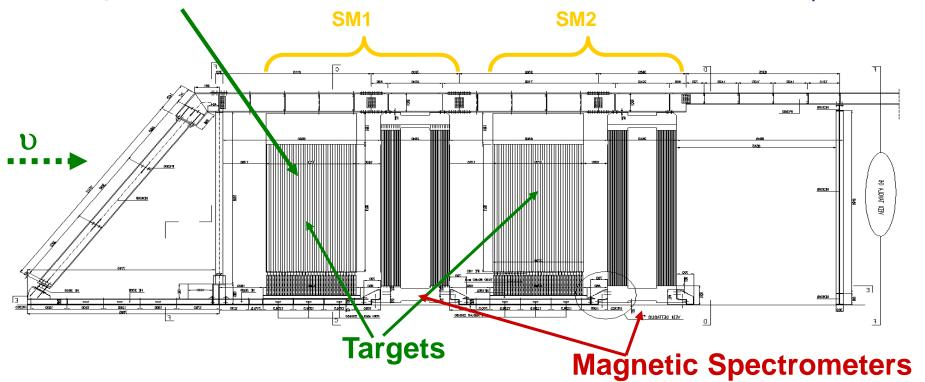




10.2 x 12.7 x 7.5 cm³



31 target planes / supermodule In total: 206336 bricks, 1766 ton



First observation of CNGS beam neutrinos: August 18th, 2006

Second Super-module



Scintillator planes 5900 m² 8064 7m long drift tubes

Details of the first spectrometer)PERA

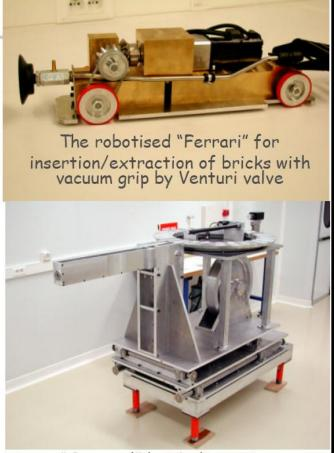


3050 m² Resistive Plate Counters 2000 tons of iron for the two magnets

The Brick Manipulator System (BMS) prototype: a lot of fun for children and adults!

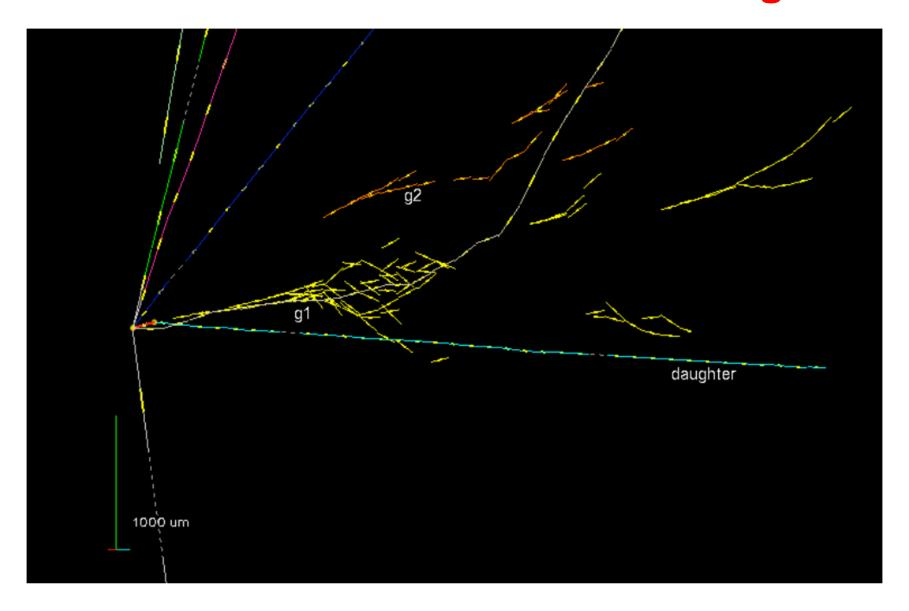



Tests with the prototype wall




"Carousel" brick dispensing and storage system

First Tau Candidate seen a few weeks ago!







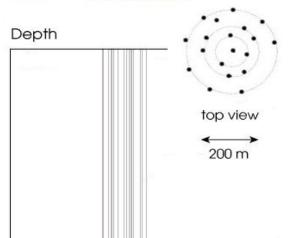
Antarctic Muon And Neutrino Detector Array



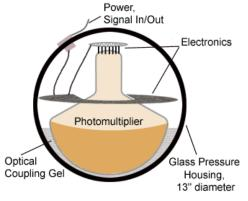
South Pole



AMANDA-II











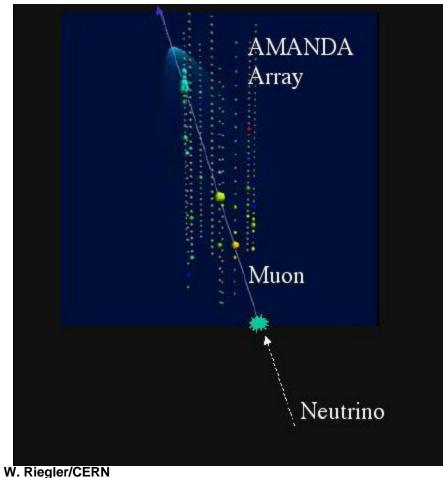
2500 m


- 1500 m

- 2000 m

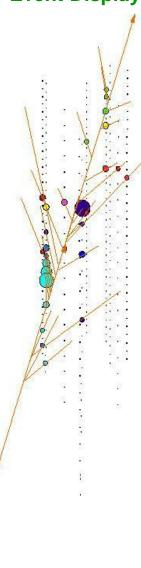
Look for upwards going Muons from Neutrino Interactions. Cherekov Light propagating through the ice.

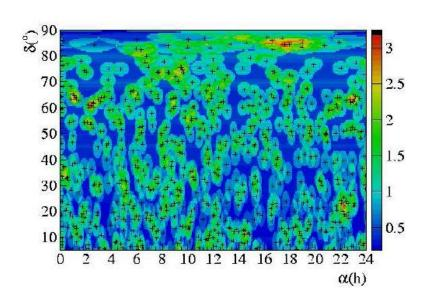
→ Find neutrino point sources in the universe!





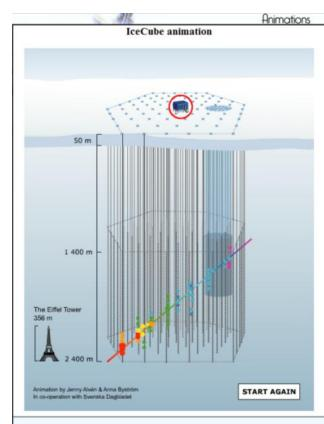
Event Display





Up to now: No significant point sources but just neutrinos from cosmic ray interactions in the atmosphere were found.

→ Ice Cube for more statistics!





Alpha Magnetic Spectrometer

Try to find Antimatter in the primary cosmic rays. Study cosmic ray composition etc. etc.

Will be installed on the space station.

