

### CONVENTION FOR THE ESTABLISHMENT OF A EUROPEAN ORGANIZATION FOR NUCLEAR RESEARCH

Paris, 1st July, 1953 as amended on 17 January 1971

### ARTICLE II : Purposes

- The Organization shall provide for collaboration among European States in nuclear research of a pure scientific and fundamental character, and in research essentially related thereto. The Organization shall have no concern with work for military requirements and the results of its experimental and theoretical work shall be published or otherwise made concerly available. generally available.
- The Organization shall, in the collaboration referred to in paragraph 1 above, confine its activities to the following:
  - a. the construction and operation of one or more international laboratories (hereinafter referred to as "the Laboratories") for research on high-energy particles, including work in the field of cosmic rays; each Laboratory shall include:
    - i. one or more particle accelerators;
    - ii. the necessary ancillary apparatus for use in the research programmes carried out by means of the machines referred to in (i) above;
    - iii. the necessary buildings to contain the equipment referred to in (i) and (ii) above and for the administration of the Organization and the fulfilment of its other functions;
  - the organization and sponsoring of international co-operation in nuclear research, including co-operation outside the Laboratories; this co-operation may include in particular:
    - i. work in the field of theoretical nuclear physics;
    - ii. the promotion of contacts between, and the interchange of,




### accelerator or collider?

- at CERN: many accelerators and one collider

  see P. Collier, "Overview of the CERN Complex", these lecture series
- at high energy to produce heavier particles or probe smaller scales
  - · lighter particles were studied in older machines
    - some events only possible at higher energies

      see P. Sphicas, "Standard Model and Beyond", these lecture series
- particle colliders use two beams
  - higher energy by colliding two beams ( $\underline{p}_1 = -\underline{p}_2$ ) than by using a fixed target ( $\underline{p}_2 = 0$ )
     see W. Herr, "Relativity", these lecture series



$$E_{cm} = \sqrt{(E_1 + E_2)^2 + (\vec{p}_1 + \vec{p}_2)^2}$$



- need many interactions to explore and prove rare events
  - luminosity measures the number of events for the experiments

figures of merit of a collider: energy  $\mathsf{E}_{\mathsf{cm}}$  and luminosity  $\mathsf{L}$ 

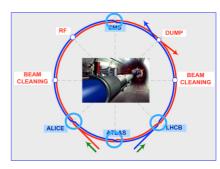


# LHC layout

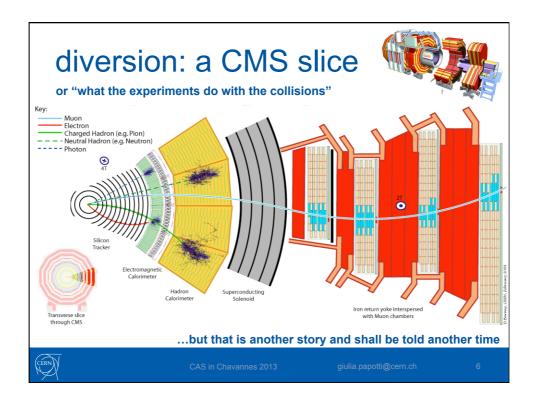
- choice of beam particle:
  - for a discovery machine need hadrons
  - use proton-proton to have many events



- same particle in the two beams: need two rings
  - 2-in-1 magnet design
  - common vacuum chamber in 4 interaction points only
- note: also single ring and linear accelerators exist
  - e.g. SppS @ CERN
  - e.g. SLC @ SLAC








### outline

- (motivation)
- **luminosity** 
  - definition and derivation from machine parameters
  - head-on and offset collisions
  - reduction factors
    - · crossing angles and crab cavities, hourglass
  - · lifetime, contributions
  - luminosity scans and luminosity levelling
- integrated luminosity and ideal run time
- measurements and optimizations
  - vdM scans, high beta runs
- no linear colliders
- no single ring colliders
- no leptons no fixed target
- no coasting beams



### definition: cross section

- process: a particle encounters a target
  - e.g. another beam
  - the encounter produces a certain final state composed of various particles (with a certain probability)



- $\textit{cross-section}\ \sigma_{\text{event}}$  expresses the likelihood of the process
  - $\sigma_{\text{event}}$  represents the "area" over which the process occurs
  - units: [m<sup>2</sup>]
    - in nuclear and high energy physics: 1 barn (1 b = 10<sup>-24</sup> cm<sup>2</sup>)



### L: definition

$$R = \frac{dN}{dt} = L(t)\sigma_{event}$$

luminosity L relates cross-section  $\sigma$  and event rate R = dN/dt at time t :

- quantifies performance ("brilliance") of collider
- relativistic invariant and independent of physical

$$N = \sigma_{event} \int L(t) dt$$

accelerator operation aims at maximizing the total number of events N for the experiments

- $\sigma_{\text{event}}$  is fixed by nature
- aim at maximizing JL(t)dt
- units : [m<sup>-2</sup> s<sup>-1</sup>]
  - $\int$ Ldt is frequently expressed in pb<sup>-1</sup> =  $10^{36}$  cm<sup>-2</sup> or fb<sup>-1</sup> =  $10^{39}$  cm<sup>-2</sup>
- e.g.: today ATLAS+CMS have 1400 Higgs events in total
  - in ~30 fb<sup>-1</sup> each: 5.6 fb<sup>-1</sup> in 2011, 23.3 fb<sup>-1</sup> in 2012

LHC N = 5 $\sigma_{\rm event}$  = 0.5 fb = 10<sup>-39</sup> cm<sup>2</sup>  $\int L(t) dt = 10 \text{ fb}^{-1}$ 



### other circular colliders

Machine	Beam type	Beam energy (GeV)	Luminosity (cm-2 s-1)
ISR	рр	31	>2x10 <sup>31</sup>
LEP I	e+ e-	45	3x10 <sup>30</sup>
LEP II	e+ e-	90-104	10 <sup>32</sup>
KEKB	e+ e-	8 x 3.5	2x10 <sup>34</sup>
SppS	p anti-p	270	6x10 <sup>30</sup>
TEVATRON	p anti-p	980	2x10 <sup>32</sup>
LHC	рр	7000	10 <sup>34</sup>



# L from machine parameters -1-

intuitively: more L if there are more protons and more tightly packed

$$L \propto N_1 N_2 \Omega_{x,y}$$



$$L \propto N_1 N_2 K \int_{x, y, s, s_0} \rho_1(x, y, s, -s_0) \rho_2(x, y, s, s_0) \, dx \, dy \, ds \, ds_0$$

- K = 2 c: kinematic factor (see W. Herr, "Relativity", these lecture series)
- $\begin{array}{l} N_1,\ N_2\text{: bunch population} \\ \rho_{1,2}\text{: density distribution of the particles (normalized to 1)} \end{array}$
- x,y: transverse coordinates
- s: longitudinal coordinate
  - $s_0$ : "time variable",  $s_0 = c t$
- $\Omega_{x,y}$ : overlap integral



# L from machine parameters -2-

- for a circular machine can reuse the beams f times per second (storage ring)
- for k colliding bunch pairs per beam
- for uncorrelated densities in all planes  $\rho(x, y, s, t) = \rho_x(x)\rho_y(y)\rho_s(s vt)$

$$L = 2fkN_1N_2 \int_{x,y,s,s_0} \rho_{1x}(x)\rho_{1y}(y)\rho_{1s}(s-s_0)\rho_{2x}(x)\rho_{2y}(y)\rho_{2s}(s+s_0) dx dy ds ds_0$$

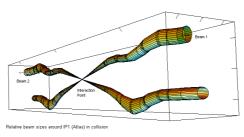
- for Gaussian bunches  $\rho_{u}(u) = \frac{1}{\sigma_{u}\sqrt{2\pi}} \exp\left\{-\frac{(u-u_{0})^{2}}{2\sigma_{u}^{2}}\right\}$ u = x, y
- for equal beams in x or y ( $\sigma_{1x} = \sigma_{2x}$ ,  $\sigma_{1y} = \sigma_{2y}$ )
- can derive a closed expression:  $L = \frac{kN_1N_2f}{4\pi\sigma_x\sigma_y}$
- f: revolution frequency k: number of colliding bunch pairs at that Interaction Point (IP)
- N<sub>1</sub>, N<sub>2</sub>: bunch population
- $\sigma_{x,v}$ : transverse beam size at the collision point

LHC k = 2808 $N_1, N_2 = 1.15 \ 10^{11} \text{ ppb}$ f = 11.25 kHz  $\sigma_{x}$ ,  $\sigma_{y}$  = 16.6  $\mu$ m  $L = 1.2 \ 10^{34} \ cm^{-2}s^{-1}$ 



# need for small $\beta^*$

- expand physical beam size  $\sigma_{x,y}$ :  $\sigma_x^* = \sigma_y^* = \sqrt{\frac{\beta^* \varepsilon}{\gamma}}$   $\Rightarrow$   $L = \frac{kN_1N_2f\gamma}{4\pi\beta^* \varepsilon}$
- conserve low  $\epsilon$  from injectors
  - explicit dependence on energy (γ)
- design low  $\beta^*$  insertions
  - limits by triplet aperture, protection by collimators
  - in nominal cycle: "squeeze"



LHC  $\beta^* = 18 \rightarrow 0.55 \text{ m}$  $\epsilon$  = 3.75  $\mu m$ y = 7463 $\sigma_{x,y} = 16.6 \, \mu m$ 



# reduction factors (F)

transverse offsets crossing angles and crab cavities hourglass effect

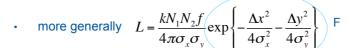


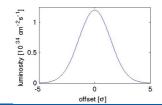


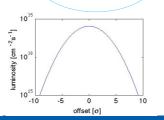
in case the beams do not overlap in the transverse plane (e.g. in x)

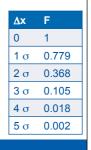


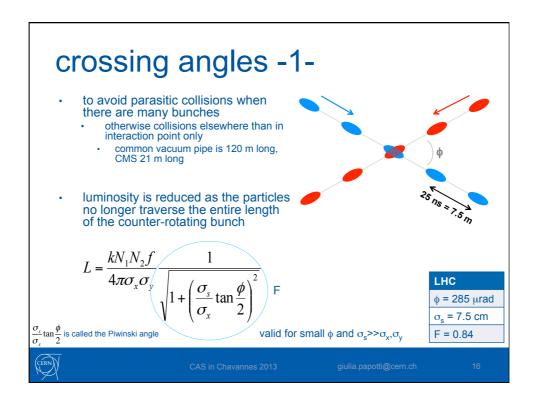






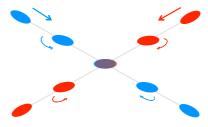






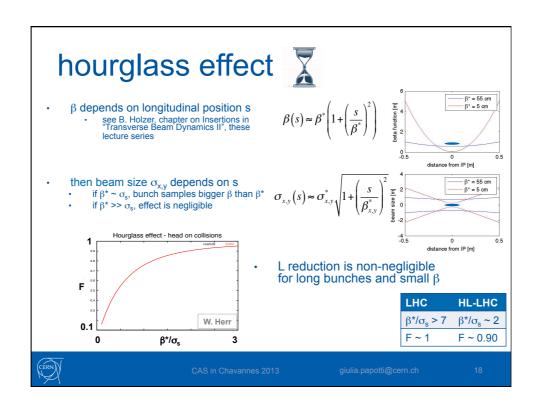
# crossing angles -2-

- for very small  $\beta^*$ , need big crossing angle: big reduction in L
  - e.g. for LHC upgrade (HL-LHC):  $\beta^*$  = 15 cm,  $\phi$  = 590  $\mu$ rad, F  $\sim$  0.35 see T. Pieloni, "Beam-beam effects at the LHC", these lecture series
- "crab crossing" scheme being considered
  - see F. Bordry, "Exploitation of LHC and future colliders", these lecture series



- use fast RF cavities for bunch rotation (transverse deflection)
  - used at KEKb, but with leptons and "global" scheme
  - at LHC, need "local" scheme due to collimators, need compact cavities
    - feasibility to be demonstrated, studies on-going





# planned vs achieved

Parameter	2010	2011	2012	Nominal
beam energy [TeV]	3.5	3.5	4.0	7.0
bunch spacing [ns]	150	75 / 50	50	25
k [no. bunches]	368	1380	1380	2808
N <sub>b</sub> [10 <sup>11</sup> p/bunch]	1.2	1.45	1.6	1.15
ε [mm mrad]	2.2	2.3	2.5	3.75
β* [m]	3.5	1.5 → 1	0.6	0.55
half crossing angle [μrad]	100	120	145	142.5
L reduction factor	~1	0.95/0.91	~0.8	~0.84
L [cm <sup>-2</sup> s <sup>-1</sup> ]	2×10 <sup>32</sup>	3.5×10 <sup>33</sup>	7.7×10 <sup>33</sup>	10 <sup>34</sup>

CERN

CAS in Chavannes 2013

giulia.papotti@cern.ch

# L evolution during a fill

natural decay, components luminosity levelling



CAS in Chavannes 2013

giulia.papotti@cern.c

20

# L natural decay during a fill

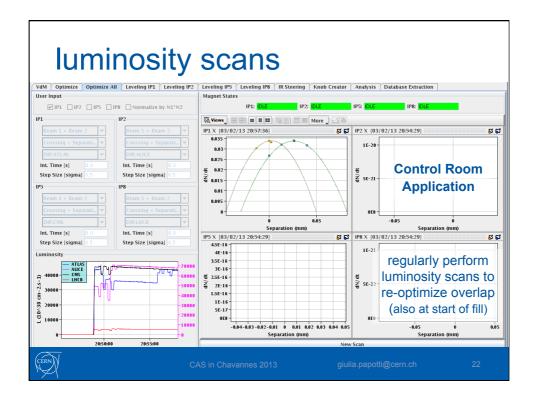
$$L = \frac{kN_1N_2f\gamma}{4\pi\beta^*\varepsilon}F$$

- · not changing during the fill:
  - γ (set by magnetic field in bends)
  - f (set by beam energy and tunnel length)
  - $\beta^*$  (set up during beam commissioning, compromise between aperture, collimator settings, tolerances)
    - k (set at injection)
- · changing during a fill (and naming only a few causes):
  - ε increases
    - Intra Beam Scattering ( $\tau_x \sim 105 \text{ h}, \tau_s \sim 63 \text{ h}$ )
  - noise in power converters (at LHC: small!)
  - N<sub>1</sub>, N<sub>2</sub> decrease
  - luminosity burn-off (i.e. particle loss from collisions, e.g.  $\tau$  ~ 45 h)
  - scattering on residual gas (extremely good,  $\tau_{gas}$  >100 h )
  - F changes
  - · imperfect overlap from orbit drifts, can be corrected by orbit corrections



CAS in Chavannes 2013

giulia.papotti@cern.ch



# max peak L is not all...

- · might need luminosity control
  - if too high can cause high voltage trips then impact efficiency
  - might have event size or bandwidth limitations in read-out
  - · too many simultaneous event cause loss of resolution
  - ...experiments also care about:
    - time structure of the interactions: pile up  $\mu$ 
      - · average number of inelastic interactions per bunch crossing

$$\langle R \rangle = \left\langle \frac{dN}{dt} \right\rangle = \mu f$$

	design	2010	2011	2012	HL-LHC
μ	21	4	17	37	140

- spatial distribution of the interactions: pile-up density
- e.g. HL-LHC: accept max pile up density of 1.3 events/mm
- quality of the interactions (e.g. background)
- no problems at the LHC so far
- · size of luminous region
  - · e.g. need constant length (input to MonteCarlo simulations)

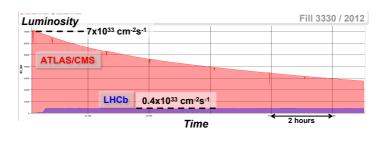


CAS in Chavannes 2013

giulia.papotti@cern.ch

# L levelling

- maintain the luminosity constant over a period of time (i.e. the fill)
  - stay as long as possible at the maximum value that experiment can manage (which is lower than what the machine could provide)
- performed in 2010-2011-2012 for LHCb and Alice
  - need to limit pile-up (thus luminosity per bunch pair)
  - e.g. μ < 2.1 at LHCb in 2012
  - done by transversely offsetting the beams at the IP



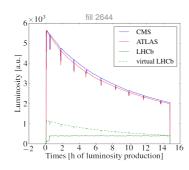


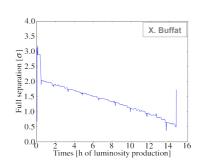
CAS in Chavannes 2013

giulia.papotti@cern.ch

25

# L levelling by separation





$$\frac{\Delta x}{\sigma_x} = \sqrt{-4\log\frac{L}{L_0}}$$

- worked beautifully in run 1 for LHCb and Alice
  - · while ATLAS and CMS fully head-on
- can't use it for all experiments at the same time
- Landau damping from beam-beam helps stability
- might need different solutions for run 2 or HL-LHC

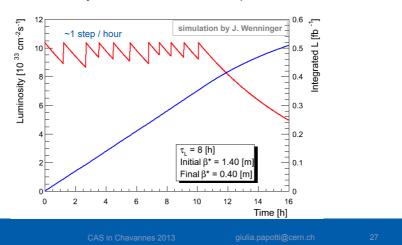


CAS in Chavannes 2013

giulia.papotti@cern.ch

# L levelling with $\beta^*$

- reduce  $\beta^*$  in steps while keeping beams in collisions
- tested successfully in 2012 Machine Developments



# ideal run time -1-

- so far talked about instantaneous L
- but need integrated luminosity  $N \propto \int L(t) dt$
- need to account for extra time to prepare a fill (tp)

  - inject, ramp, squeeze, ...
    plus downtime (an accelerator is a very complex system!)
- exercise: assume exponential decay for L:  $L(t) = L_0 e^{-\frac{t}{\tau}}$
- calculate optimum run time  $(t_{\mbox{\tiny r}})$  to maximize the average luminosity  $\mbox{<}L\mbox{>}$

$$\langle L \rangle = \frac{\int_0^{t_r} L(t) dt}{t_r + t_p}$$

- need
  - good peak luminosity L<sub>0</sub>
  - good luminosity lifetime  $\boldsymbol{\tau}$
  - short preparation time

  - "turnaround": jargon for "from dump to stable beams" good machine availability (little downtime, that goes into average preparation time)





### ideal run time -2from 2012 data based on more complicated and accurate model for L decay numerical integration to find optimum t<sub>r</sub> derive optimum fill length: good agreement with previous simple model Fill 2691 Fill 2733 Fill 3067 Fill 3018 Fill 3185 Fill 3194 Fill 3203 18 16 14 12 10 8 6 2.5 h 5 h 10 h opt t<sub>r</sub> 7 h 10 h 15 h M. Hostettler 16 18 20 8 10 12 preparation time [h]

### L measurements

calibration van der Meer scans high beta runs




CAS in Chavannes 2013

giulia.papotti@cern.cl

### L measurements

- relative and absolute L
  - relative: based on an arbitrary scale
    - · good enough to monitor variations e.g. for optimizing the rates in CCC



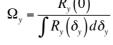
- absolute: mandatory to measure a process cross section

  - reminder:  $N = \sigma_{event} \int L(t) dt$  needs to be calibrated at some point in time
- calibrations
  - from machine parameters
    - not directly from  $\epsilon_{x,y}$ ,  $\beta^*$ ,  $N_{1,2}$ , ... (gives 5-10% precision only)
  - from optical theorem
  - from reactions with well known cross sections
    - · "easy" for lepton machines



### vdM scans

- $\begin{array}{l} \text{recall: } L_b = f N_1 N_2 \Omega_x \Omega_y \\ \bullet \quad \text{assumes uncorrelated densities in all planes} \end{array}$
- key: calculate overlap from ratio of rates
  - by measuring rates for different overlaps and integrating over the whole range
  - can measure rates R in arbitrary units!

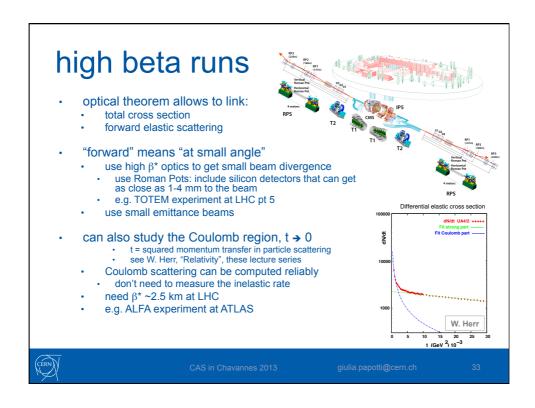


- what it takes
  - accurate bunch-by-bunch intensities
  - dedicated fill: no crossing angle, few bunches
  - scans in x, y to get the overlaps  $\Omega_x$ ,  $\Omega_y$ 
    - need a few steps of  $\delta_v$  for  $\int R_v(\delta_v) d\hat{\delta}_v$



- first done by S. van der Meer at the ISR (1968) in one plane
  - generalized to bunched beams by C. Rubbia at SppS





# filling schemes • motivation: different luminosity targets from the 4 experiments • filling schemes tailored to give different number of colliding pairs • ATLAS, ALICE, CMS located at the IP symmetry point, LHCb is 11.25 m away • 2.5 ns buckets, h = 35640, 25 ns minimum bunch spacing • for a filling scheme we can chose: • bunch spacing: 25ns, 50ns, 75ns, 150ns, or >250ns • number of PS batches (1-4, dynamic), number of PSB rings • injection bucket 4 PS batches at SPS injection kicker gap abort gap 50 ns, 1380 bunches/ring (1377 collide at ATLAS and CMS, 1274 at LHCb)

### wrap-up

bunch spacing filling schemes

crossing angle hourglass effect offset collisions

luminosity scans

collider rates, events

$$L = \frac{kN_1N_2f\gamma}{4\pi\beta^*\varepsilon}F$$

cross section

turnaround time preparation time

van der Meer scans high beta runs squeeze levelling by  $\beta^*$  levelling by offset

pile-up 30 fb<sup>-1</sup>, 700 Higgs events



CAS in Chavannes 2013

giulia.papotti@cern.c

3

### transverse offsets

• in case of different beam sizes  $(\sigma_{1x} \neq \sigma_{2x}, \, \sigma_{1y} \neq \sigma_{2y})$  and offsets:

$$L = \frac{kN_1N_2f}{2\pi\sqrt{(\sigma_{x,1}^2 + \sigma_{x,2}^2)(\sigma_{y,1}^2 + \sigma_{y,2}^2)}} \exp\left\{-\frac{(\Delta x)^2}{2(\sigma_{x,1}^2 + \sigma_{x,2}^2)} - \frac{(\Delta y)^2}{2(\sigma_{y,1}^2 + \sigma_{y,2}^2)}\right\}$$



CAS in Chavannes 2013

giulia.papotti@cern.ch

# after LS1

bunch spacing	25 ns	50 ns
β* [m]	0.5	0.4
ε*[mm mrad] at start of fill	1.9	1.6
max. Bunch Population [10 <sup>11</sup> p]	1.15	1.6
max. Number of bunches/colliding pairs IP1/5	2508	1260
max. Stored energy [MJ]	300	210
peak luminosity [10 <sup>34</sup> cm <sup>-2</sup> s <sup>-1</sup> ] in IP1/5	1.5	2.0
maximum Average pile-up (σ=85 mb)	44	120

CERN

CAS in Chavannes 2013

giulia.papotti@cern.cl