


Upgrade of the ATLAS Control and Configuration Software for Run 2



Igor ALEKSANDROV^a, Gabriel ANDERS^b, Giuseppe AVOLIO^b, Mihai CAPRINI^c, Alina CORSO RADU^d, Matteo D'ASCANIO^e, Julio DE CASTRO VARGAS FERNANDES^f, Maria Teresa DOVA⁹, Andrei KAZAROV^h, Nikolai KLOPOV^h, Bernard KOLOBARAⁱ, Vladislav KOTOV^a, Andrew LANKFORD^d, Florian LAURENT^j, Giovanna LEHMANN MIOTTO^b, Luca MAGNONI^b, Serguei OLECHKO^h, Lykourgos PAPAEVGENIOU^k, Yury RYABOV^h, Alejandro SANTOS⁹, Diana SCANNICCHIO^d, Jose SEIXAS^f, Igor SOLOVIEV^d, Gokhan UNEL^d, Yoshiji YASU^f

a: Joint Inst. for Nuclear Research – JINR (RU), b: CERN, c: IFIN-HH Bucharest (RO), d: University of California Irvine (US), e: Universita' degli Studi di Roma Tre (IT), f: Univ. Federal do Rio de Janeiro (BR), g: Universidad Nacional de La Plata (AR), h: B.P. Konstantinov Petersburg Nuclear Physics Institute – PNPI (RU), i: Ministere des Affaires Etrangeres et Europeennes (FR), j: École Polytechnique Fédérale de Lausanne (CH), k: University of Athens (GR), I: High Energy Accelerator Research Organization (JP)

Introduction

The trigger and data acquisition¹ (TDAQ) system of the ATLAS² experiment at the LHC is controlled and configured via a software infrastructure that takes care of coherently orchestrating the data taking, the Control and Configuration software. Its overall architecture, established at the end of the 90's, has proven to be solid and flexible, and has contributed to the experiment's excellent data taking efficiency and, therefore, its Physics research achievements. Nevertheless, many additional modifications were introduced in the software in the course of Run 1 (2008-2012) in order to fix bugs, enhance error detection and handling capabilities, automate procedures and accommodate other needs and user requests.

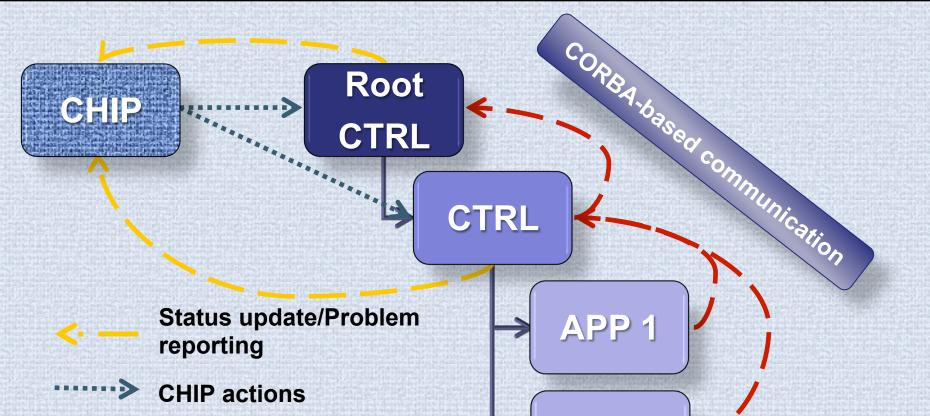
In the course of Run 1, software changes driven by operations left some parts of the code unclean and hard to maintain, such that a complete re-implementation of individual software components was deemed necessary by the start of the first **long shutdown** (LS1) of the accelerator.

In addition, in the course of Run 1 new requirements were defined. Some of those could not be implemented in a running

Run Control & CHIP

The Run Control³ (RC) and the Central Hint and Information Processor³ (CHIP) are key components of the Control and Configuration Software.

The RC system steers the data acquisition by starting and stopping processes and by carrying all data-taking elements through well-defined states in a coherent way. During the LS1 the RC has been completely re-designed with state of the art C++ technologies such as boost¹² and Threading Building Blocks²¹ (Intel's).



system and/or with the available manpower. Those requirements were therefore addressed in LS1.

Last but not least, several IT technologies matured in the past few years: after careful evaluation we chose to introduce some of these in the Control and Configuration software. The choice of this new technology led to advantages in terms of user experience, development and maintenance costs.

This poster gives an overview of the main changes carried out on the Control and Configuration software during LS1. We will describe the new technologies that were adopted and the context in which they are used, present some of the main results obtained, and indicate the areas in which other upgrades may be envisaged in the future.

Core Modifications

Configuration Database⁵

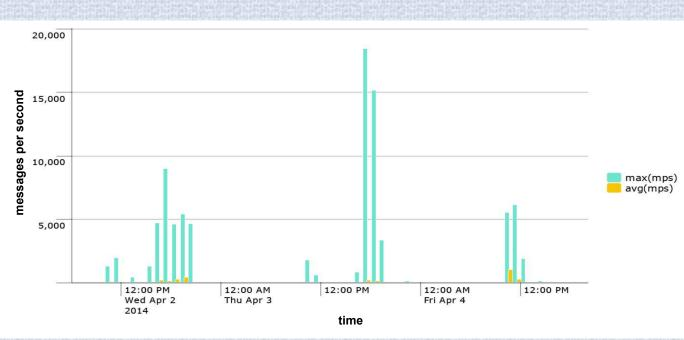
Databases schemas and algorithms have been modified to describe similar components by using few template objects. These changes have **increased the maintainability of the system** (editing one object instead of tens) and **reduced the overall configuration size** (a reduction factor of 6 can be noticed).

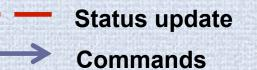
Test Manager⁶

The Test Manager is a service devoted to the verification of the TDAQ system functioning by executing tests on request. This component has been completely re-designed to be configured from the configuration database. In order to obtain that, new features have been introduced: test policies, new types of tests (CORBA¹⁷ interfaces), handling possible failures (extended diagnostic and recovery scenarios related to them).

Message Transport System⁷

MTS underwent a review of the requirements that led to a complete redesign and new implementation to match its actual role (fast and reliable transport layer for TDAQ Error Reporting System⁸ messages). The redesigned system is **reliable**, **scalable and and its performance has been improved**. The plot shows the rates of messages reported in MTS in technical runs in April 2014. In the condition of the plot (60000 applications running) MTS reached a maximum rate of 18kHz of delivered messages





APP 2

ChangeLog v8.0.12

w 15 💌 entries 🕜 🖌 🕨

Given the size and complexity of the TDAQ system (2000+ PCs, 30000+ applications, 9000+ network ports,...), errors and failures are bound to happen and must be dealt with. The data acquisition system has to **recover from these errors promptly and effectively**, possibly without the need to stop data taking operations. To achieve this, **CHIP** has been introduced.

CHIP is an **intelligent system** having a global view on the TDAQ. It is based on a third party open source java based **Complex Event Processing (CEP)** engine, ESPER⁴. It aims to supervise ATLAS data acquisition by taking operational decisions and handling abnormal conditions.

Applications in the ATLAS TDAQ system are organized in a tree-like hierarchical structure (the **run control tree**), where each application is managed by a parent **Controller**. The topmost node of the tree is the **Root Controller**. Controller applications are responsible to keep the system in a coherent state by starting and stopping their child applications and by sending them the proper commands needed to reach a state suitable for data-taking. Controller applications are also the ones that interact with **CHIP** by informing it about any changes (their own or their children), allowing CHIP to take the needed actions.

iew Threaded View New Entry Advanced Search Display Thread

🎯 🚺 🚺 😫 Search:

User Tools

P-BEAST Dashboard

This web application provides an interface to visualize the amount of resources in use by TDAQ system through dashboards and plots, configurable by the user according to own needs. The data are provided by P-BEAST and the application is based on the Grafana¹⁹ project and has been adapted to support a custom data source by AngularJS¹⁷ framework.

• ELisA¹⁰

The ATLAS electronic logbook (ELisA) is a web application used to record

🇔 Kashboard	Zoom Out Mar 11, 20	zoom Out Mar 11, 2015 08:09:22 to Mar 11, 2015 09:10:19 - 😂 🖺 陆 🏕					
	DATA FLOW OVERVIEW						
L1 Input 550 K 550 K 550 K 550 K 550 K 550 K 550 K 550 K 550 K 550 K 500 K	HLT Farm I/O Bandwidth [B/s] - HLT Requests [Hz] 00 Mi 00 Mi 0	TDAQ Storage by Stream [Hz]	TDAQ Storage by Stream [B/s]				
ROS Reque		Most recent LVL1 ID received					
75 26 26:10 08:15 08:20 08:25 08:30 08:35 0	840 0845 0850 0855 0950 0955 0910 HLT FARM II	2.0 Bit 1.0 Bit 0 08:10 06:15 06:20 06:25 06:30 06:35 NFORMATION	06:40 08:45 08:50 08:55 09:00 09:05				
EB/Output Rates [Hz]	Available Cores		Number of Killed or Exited PUs				
	8.490 K 8.495 K 8.495 K 8.496 K 8.495 K 8.490 K 8.496 K 8.40		0 08:30 08:40 08:50 09:00				



Information System Archiver, P-BEAST⁹ (a Persistent Back-End for the ATLAS TDAQ)

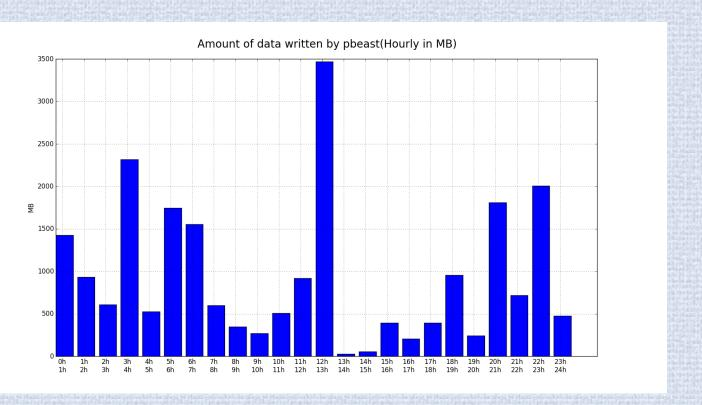
P-BEAST is a **new component** designed and implemented to archive operational monitoring information for analysis by experts. It provides CORBA and REST interfaces for data access. Its implementation is based on Google protobuf (data persistence), CORBA (internal protocol and user programming interface) and libmicrohttpd (Web server).

Web application deployment improvements

The main idea behind the new design is to isolate web applications inside a DMZ, limiting the access to resources located inside the ATLAS Technical Control Network . This arrangement ensures separation between Web and core applications.

Resource Manager

After an initial review and simplifications of the requirements, the system underwent partial changes with the introduction of Boost multi-index container. As a result **the code base has been reduced by 40%** against the previous implementation thus leading to **more maintainable system**. The plot shows that there is no overhead by the inclusion of the resource manager.



and share messages about ATLAS data taking activities by system operators, experts and automated services. The information is stored in an ORACLE database. The adoption of a MVC-driven architecture has allowed to focus code development on specific features of the project, while profiting from the reliability of established third-party technologies such as the Spring¹³ framework. The tool provides as well an HTTP-based REST API for programmatic access to its features.

• DBE

This database editor application allows the user to create, modify and delete Configuration Databases. The service provides to the user the possibility to have multiple views on the data stored in the configuration database and configure its views to one's needs. It replaces the current MOTIF based implementation with a more modern alternative written in C++11 with the Qt¹⁴ library.

	ow / Hide colu	mns Date&Time	- Author	≎ Subject	♦ Message Type	System Affected	≎ Text	
0	246225	<u>2014-10-30 09:27</u>	Tiesheng Dai	Tuirn on MDT	Default Message Type	DCS, MDT	Turn on MDT for checking EO chambers. Follow	
0	246224	<u>2014-10-30 09:23</u>	DCS_IS	INF_Smoke_SR1_TechnicalFault	Default Message Type	DSS, Tech. Infra	DSS Alarm: INF_Smoke_SR1_TechnicalFault	
0	246223	2014-10-30 08:47	Stephanie Ulrike Zimm	Turbine rack interlock script stopped	Default Message Type	DCS, MDT	I stopped the turbine rack interlokc process/scrip	
•	246222	2014-10-30 07:09	Iskander Ibragimov	Shift Summary for Pixel desk	Shift Summary	ID Gen. (IC), Pixel	Shift Summary for Pixel desk Shifter(s): Iskande	
)	246221	2014-10-29 22:52	Laura Franconi	Shift Summary for ID DCS Watcher s	Default Message Type	ID Gen. (IC), Pixel	Shift Summary for Pixel desk Shifter(s): Laura F	
D	246220	<u>2014-10-29 19:14</u>	Atlas Slimos	Shift Summary for SLIMOS desk	Shift Summary	DSS	Start of Shift: ====================================	
	246219	<u>2014-10-29 17:27</u>	Stephanie Ulrike Zimm	Cooling restored for MDT EO racks,	Default Message Type	DCS, MDT	We got the confirmation that the beampipe bake	
	Reply Edit	We got the confirmation t the ResetNet removed.	hat the beampipe bakeout has	nave been put back in operational mode finished and rack cooling for the HO (EO) rack IS FSM trees in DCS. Please note that a few ch			n cleared, and the "Latch Off" of CAEN communicat nterlock flags asserted by Philipp.	
Ð	246218	2014-10-29 16:35	Oleg	Tile Laser Runs (Runs 243805-2438	Tile	Tile	Run 243805: Tile Laser LG Scan Run 243807: 1	
	0.40047						Run 243802: Tile CIS Mono Run 243803: Tile	
Ð	246217	2014-10-29 16:06	Oleg	Tile CIS and Pedestal Runs (Runs 2	Tile	Tile	Run 243802: Tile CIS Mono Run 243803: Tile C	
	246217 246216	2014-10-29 16:06 2014-10-29 15:09	Oleg Marius Cornelis Van W	Tile CIS and Pedestal Runs (Runs 2 Laser calibration runs	Tile Tile	Tile Tile		
0			Ū				Laser calibration runs were taken. run number, i	
0	246216	<u>2014-10-29 15:09</u>	Marius Cornelis Van W	Laser calibration runs	Tile	Tile	Run 243802: Tile CIS Mono Run 243803: Tile CI Laser calibration runs were taken. run number, r October 29, 2014, Pixel DCS Morning Shift Siinn A new version of the RobinNP-related libraries h	

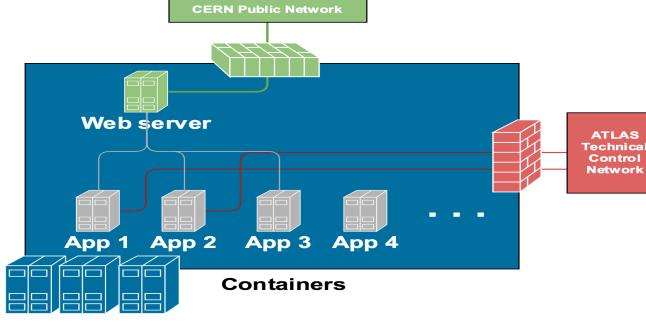
		DBE: ATLAS TDAq C	onfiguration Dat	abase Editor					
it View Tools Plugins Help									
s 🔜 🕜 💊 😰 🌝 🛐									
o x	TableView								
mpty Classes Total Objects: 1932	+ Binary 🗶 BinaryFile	🗶 Computer 🗶							
ne 🕒									
AGnamDecode		 BinaryName 	Description Name: 'HLTRC A	Authors	HelpURL	DefaultParameters	Needs 🗸	BelongsTo	Uses
AGnamHisto Dication	HLTRC_main	HLTRC_main	Controlled applic Name: 'Multi Proc	Giuseppe.Av	http://		StatusDis	Online	
/GnamLibrary	HLTMPPU main	HLTMPPU_main	Name: 'Multi Proc	sami.kama@	http://		ROS RunCo	Online	
INextGnamLibrary	ReadoutApplication	ReadoutApplication	Application that in		http://		ROS	Online	
INextGnamLibraryConfiguratio			Application that in	Benedetto.G	nup.//				
1_Next_ROD_Module	MIGHistPublisher	MIGHistPublisher	A histogram provi	sami.kama s	http://		HLTSV ROS	DQM Common	
_ROD_Module	Gatherer	Gatherer2	Monitoring applic	renkel@fnal	http://		HLTSV ROS	DQM Common	
iry	Gatherer1	Gatherer2	Monitoring applic	renkel@fnal	http://		HLTSV ROS	DQM Common	COOL COR.
atl			Aame. gamerer						COOL COR
Batherer	Gat1	Gatherer	Monitoring applic	renkel@fnal	http://		ExpertCon	CoralServerR	
Batherer1	coralServerProxy	coralServerProxy	Proxies HLT nod	salnikov@sla	http://		DBPROXY	CoralServerR	
ILTMPPU_main ILTRC main	MonInfoGatherer	MonInfoGatherer	Histogram summi	sami.kama s	http://			Online	
/IGHistPublisher			Standalone GUI-I						
IonInfoGatherer	OMDProcessor	OMDProcessor	RunControllable	Sami.Kama	http://	k		Online	
MDProcessor	OMDRootCopy	OMDRootCopy	A Command-line	Sami.Kama	http://			DQM Common	
MDRootCopy MDRootCopyRC	OMDRootCopyRC	OMDRootCopyRC		Sami.Kama	http://			DQM Common	
OSTester	ROSTester	ROSTester	test Application th	a area a Qual	hilling (/			Online	
ReadoutApplication		ROSTester	test Application In	g.crone@ucl	http://				
tobinTestSuite	RobinTestSuite	RobinTestSuite	Test Suite packa	Andrzej.Misie	. http://			Online	
SFOng_main	SFOng_main	SFOng_main	Name: 'SFOng'. Sub Farm Output	Tommaso.Co	. http://			Online	
bytestream_splitter heck roibout	bytestream splitter	bytestream splitter	Builds a set of da	James.Schler	. http://			Online	
irc_generator									4
irc reader	check_roibout	check_roibout	sh: check_roibout	James.Schler	. http://			Online	
oca_server	circ_generator	circ_generator	Name: 'Circular b Event generator t	enrico.pasqu	http://			Online	
onfig_dump	circ_reader	circ reader	Name: 'Circular b	enrico.pasqu	http://			Online	
oralServer oralServerProxy	-	_	Circular buffer to Name: 'Collection		-				
al create db connection files	coca_server	coca_server	Copying files to C	federico.zem	http://			Online	
cm_main	config_dump	config_dump	Name: 'Dump Co	Reiner.Hause	. http://			Online	
dc_ct_dim	coralServer	coralServer	CORAL Server	project-lcg-co	. http://			CoralServerR	
dc dt dim			00.012 00.000	project log com	- Tridens				
Only Clas C	Table filter								Case Ser
nsitive	Table Filter							[Case sei
	Show objects from derived class								
Partition View Resource View									
do Python									
> ship Needs of object Gat1 was update	2d								
ship Needs of object MIGHistPublisher									
ship Needs of object HLTRC_main was									

• **SAReplay** (Parallel session Track4, 4/14 17:00)

It is a service to test new or modified Shifter Assistant¹¹ (an expert system which informs the status of ATLAS subsystems) directives by executing the system inside a sandbox, and using a configurable replica of past and archived data, events and configuration. This approach allows the validation of directives in a controlled and independent environment, keeping a history of past tests for further iterations and collaboration between developers. It is based on a software stack using a Oracle database, P-BEAST, and Java at the back-end, and Python and Django²⁰ at the Web user interface front-end.

To increase security applications that are running on the same host should be isolated from each other. Moreover, by not sharing the environment, different applications are allowed to use conflicting technologies. This can be achieved using virtual machines or more lightweight solution like Linux containers.

Dockerfiles¹⁵ can be used to specify all requirements and build instructions for a Linux container. A tool like Puppet¹⁶ can be used to set up environments inside a VM.



Conclusions

During the LS1 many components from the Control and Configuration Software have been improved or re-implemented in order to meet the requirements that arose during Run 1 and to keep the system aligned with newer technologies than those available during the first development of the system.

We believe the system is prepared to meet its requirements and needs of ATLAS for Run 2. An assessment of the system's performance will be done at the end of 2015, after the first months of physics data taking. This will be the occasion for planning any immediately required corrective actions of the Control ad Configuration software suite and also to start preparing the long term strategy for upgrades for Run 3.

References

- . ATLAS high-level trigger, dataacquisition and controls: Technical Design Report, 2002, The ATLAS Collaboration
- The ATLAS Experiment at the CERN Large Hadron Collider, J. Instrum. 3, 2008, The ATLAS Collaboration
 Intelligent Operations of the Data Acquisition System of the ATLAS Experiment at the LHC, 2014, G. Anders, G. Avolio, G. Lehmann Miotto, L. Magnoni
- 4. EsperTECH, http:// esper.codehaus.org/ (May 2014)
- 5. Configuration and Control of the ATLAS Trigger and Data Acquisition, 2008, Controls and
- Configuration(CC) working group
 A Dynamic Test Management Framework for the ATLAS Experiment, 2014, G. Avolio, A.
 Corso-Radu, A. Kazarov, G. Lehmann Miotto, L. Papaevgeniou, I. Soloviev, G. Unel
- A Scalable and Reliable Message Transport Service for the ATLAS Trigger and Data Acquisition System, 2014, A. Kazarov, M. Caprini, S. Kolos, G. Lehmann Miotto, I. Soloviev
 The Error Reporting in the ATLAS TDAQ System, 2014, S. Kolos, A. Kazarov, L. Papaevgeniou
- 9. New Persistent Back-End for the ATLAS Online Information Service, 2014, I. Soloviev, A.Sicoe
- The Electronic Logbook for the Information Storage of ATLAS Experiment at LHC (ELisA), J. Phys.: Conf. Ser. 396 (2012) 012014, A. Corso Radu, G. Lehmann Miotto, L. Magnoni
 The AAL president systemated
- The AAL project: automated monitoring and intelligent analysis for the ATLAS data taking infrastructure, J. Phys.: Conf. Ser. 368 (2008) 012004, A. Kazarov, G. Lehmann Miotto, L. Magnoni
- http://.boost.org
 http://spring.io/
 http://qt-project.org/
 http://docker.com/
 http://puppetlabs.com/
 http://puppetlabs.com/
 http://angularjs.org
 http://corba.org
 http://grafana.org
 https://djangoproject.com
 https://threadingbuildingblocks.org
 https://threadingbuildingblocks.org
 https://www.gnu.org/software/
 libmicrohttpd/