Oxford Site Update HEPiX


Sean Brisbane Tier 3 Linux System Administrator

March 2015



Contents

The Oxford Physics department Working environments for HEP The Oxford Tier 2 and 3 Experience with Lustre 2.5 Experience with puppet University upgrades




Oxford Particle Physics -Overview

- Oxford University has one of the largest Physics Departments in the UK
 ~450 staff and 1100 students.
- Particle Physics sub-department is the largest in the UK
- Department now supports Windows, Ubuntu, Mac on the desktop across the department
 - Ubuntu desktops and departmental Linux infrastructure sharing some staff with HEP
 - Cobbler used to install base system, Cfengine2 used for package control and configuration.
- Two SL6 computational clusters for the HEP
 - Grid Cluster part of the SouthGrid Tier-2
 - Local Cluster (AKA Tier-3)
- Cobbler and Puppet for all SL6 machines
 - Additional SL6 desktops (HEP only) off the back of puppet system
 - Significant investment in a clean module, node and configuration hierarchy

Oxford Cluster's Hardware

- Most of the storage now Dell R510 / R720xd
 - TB 1,300 (T2) and 700 TB (T3)
 - Most recently used 12x SATA not 12x SAS this time. Unlikely to do this in the future.
 - SAS becoming the default and support for SATA costs extra.
 - Disk I/O on T3 benefits from SAS
 - Raid cards ?possibly? rejecting SATA
- Most of the compute is supermicro twin squared
 - HS06 16,800 T2 and 7,200 T3
- Most T3 infrastructure nodes VMWare and most T2 OVirt



Oxford's Grid Cluster

• Capacity:- 16,800 HS06, 1,300TB



Grid Cluster


- Two thirds HT Condor behind ARC CE.
 - Soft cgroup limit on CPU and memory
- Remaining third running legacy torque/maui driven by CREAM CE.
- Storage is DPM
- Small test beds of alternative worker technologies
 - VAC
 - Open Stack

• Oxford runs the Nagios based WLCG monitoring for the UK

- These include the Nagios server itself, and support nodes for it, SE, MyProxy and WMS/LB
- Multi VO Nagios Monitoring added two years ago.
- Take a leading role in IPv6 Testing
 - Our campus network is barely IPv6 capable but will be replaced over the coming year

Local Computer room showing PP cluster & cold aisle containment

- Very similar h/w to the Grid Cluster.
- Same Cobbler and Puppet management setup.
- Lustre used for larger groups
- Capacity:- 7192 HS06, 716TB







- Capacity:- 7200 HS06, 720TB
 - LHCb and Atlas use Lustre (~550TB)
 - NFS (cdf, t2k, sno+, dark matter, accelerator science, mars)
- SL6 + torque
 - Small <5% SL5 (or ubuntu) requirement met with a chroot on SL6
 - Need to translate maui configs blocking move to HT condor
- All remote nodes
 - Connect with ssh + X windows or xrdp
 - T3 disks available to department over SMB, NFSv4 (krb5) and webdav interfaces
- CVMFS stratum zero for local software
 - Allows external sharing to university and beyond
 - Top-level separation between software for generic Linux, Ubuntu and SL versions

II Y WIWN

Lustre 2.5.3

Our Lustre experience in summary

- Lustre 1.8 worked really well.
- Lustre 2.1 we had no problems but didn't try to decommission or move any storage nodes
- Lustre 2.5 has been more problematic than anticipated

Lustre 2.5

- Our lustre 2.5 life history
 - Start with a clean lustre 2.5 filesystem (ldiskfs)
 - Retired older storage server/targets using lfs_migrate on 2.5 file-system
 - Migrated metadata server (mds) from old to new hardware within the new 2.5 file system using tar/untar
 - This process has now disappeared from the l2.x manual
- Some number of annoying issues
 - Documentation outdated
 - Some operations no longer supported as they were in lustre 1.8
 - File system is overall slower
- Some number of more serious bugs resulting in corruption and loss of file-system parallelism

A selection of our lustre issues

The following are traced to a Lustre bug (we think)

- 1. Ifs find misbehaves for some OST names if OST name rather than index used [1]
- Just use find by index
- 2. Large directory corruption not fully categorized on mds [2]
 - "..." (dot dot) Entry in wrong place.
 - Note for those running lustre 2.5.1 there is a different related bug.
 - Htree conversion messed up for large directories
- 3. Cannot free space on deactivated OST
 - Just don't deactivate when freeing space
- [1] possibly LU-1738 [2] LU5626, [3] LU-4825

Not understood

- OST round robin and space-aware placements stopped working (not reported)
 - Assume decommissioning OST triggers the edge cases?
 - Makes us want [3] in production for manual rebalance
 - Accumulation of files on a few OSTs

All compounded by out of date documentation

Integrate with university cluster?

Becoming more attractive for local and grid use


- Recent upgrade to 6000 cores for university RHEL6 cluster free at point of use
- Campus network upgrade (~6 months) may give us a 10G link in to the service

How to configure working environment to reduce barrier to entry for users?


- With cvmfs
 - Challenges getting HEP software installed (cvmfs + fuse) as we scale up or try to run grid jobs
 - Per-user self configuration with parrot works at low scale
- Data access
 - HPC facility panasas storage is cluster-local and limited to 5TB/group
 - Looking at Xrootd + Kerberos / X509 to our T3 disks / the grid
- Some challenges reconciling our change management policies/expectations
- Current status
- Local HEP users offload bulk, standalone, low data rate jobs to this cluster
- Keep other jobs on T3

Summary, Questions?

- Challenges integrating multiple client OS
- Two solid computer rooms
- Involvement in many grid development projects
- Issues with Lustre 2.5
- Puppet is powerful, but needs an investment of time to get right
- Involving University HPC clusters



Additional Material



Oxford - March 2015

- Separate cfengine2 each for SL<=5 & Ubuntu >=10.04
- SL6 straight to puppet
- A lot of effort has gone into our puppet design
- Puppet is a framework from which to build a configuration management system
- Collaboration on shared puppet modules is fantastic but not the whole story
- Categorize your site and build a model (hierarchy)
- When all this is done, one has a clean and flexible infrastructure
- Balancing flexibility, duplication (i.e. forgetting to change the oddball), complexity of the module lists and configs

hysics

Puppet Hierarchy

