QCD results from CDF



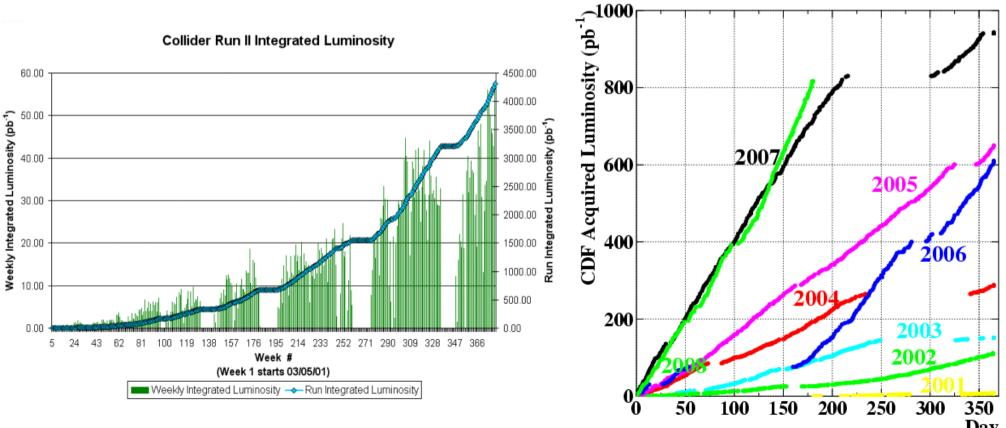
Mario Campanelli University College London Low-x workshop, Kolimpari

Layout

- Experimental highlights
- Jet and dijet production
- Minimum bias studies
- Pdf-constraining measurements

Tevatron performances

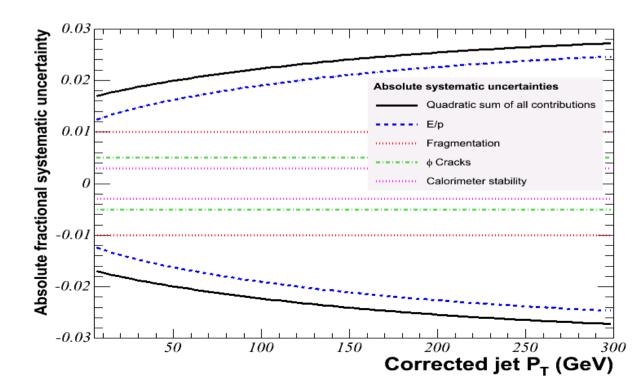
After a slow RunII startup, and a spectacular performance recovery in the following years, the Tevatron is now running steadily at maximum performance collecting about 1 fb⁻¹ per year



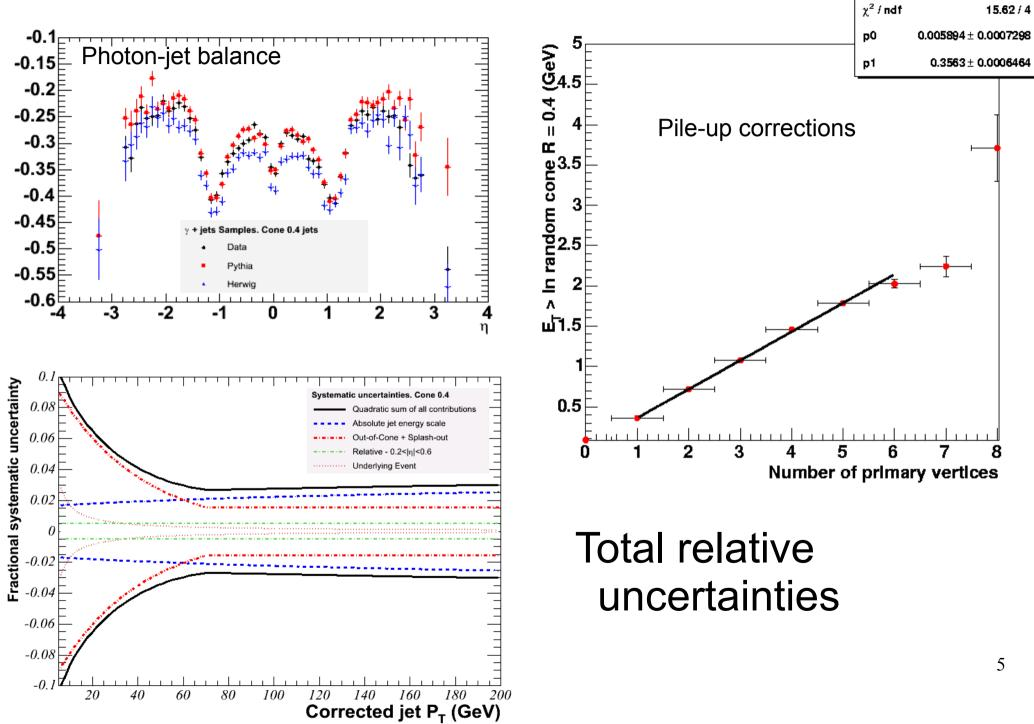
Dav

Jet calibration in CDF

- Various steps:
- Non-linearity of response (photon-jet and central-forward matching)
- absolute scale (from MonteCarlo and testbeam comparisons)
- Corrections (underlying event and pileup corrections)

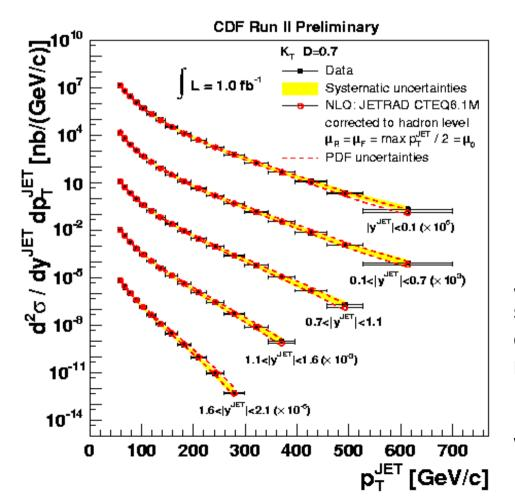


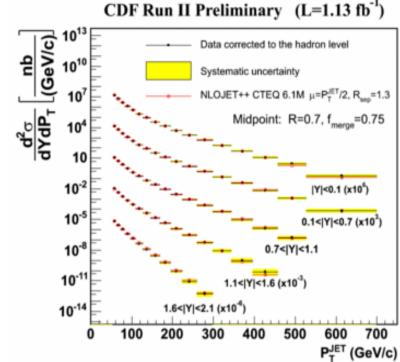
Jet calibrations



Inclusive jet measurements

Inclusive cross section measured using the MidPoint (default) and Kt algorithms





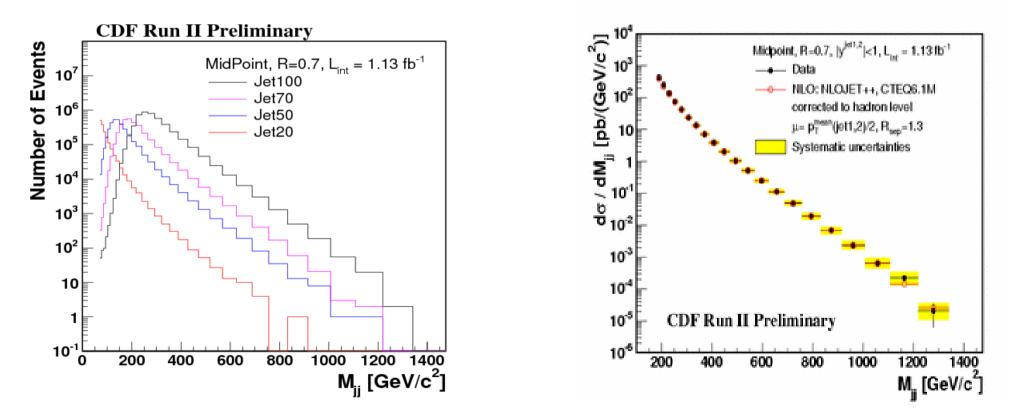
 $k_{T,i} = p_{T,i}^2$; $k_{T,(i,j)} = min(p_{T,i}^2;p_{T,j}^2)^* \Delta R_{i,j}^2/D^2$ S.D.Ellis, D.E. Soper, Phys. Rev. D 48, 3160 (1993)

Jet pT corrected for pileup (up to 6 events), subtracting a constant value (determined to equalize slope at high and low pileup) times the number of reconstructed verteces.

Pdf implications for these measurements will be discussed later ⁶

Dijet measurements

Midpoint cone jets As previous analyses, uses a patchwork of different jet trigger thresholds



Good agreement with NLOJET++, no indication for resonances nor increase at high mass 7

We can be smarter on triggering: bb cross section

260 pb⁻¹ of data taken with b-enhanced trigger based on impact parameter no prescale

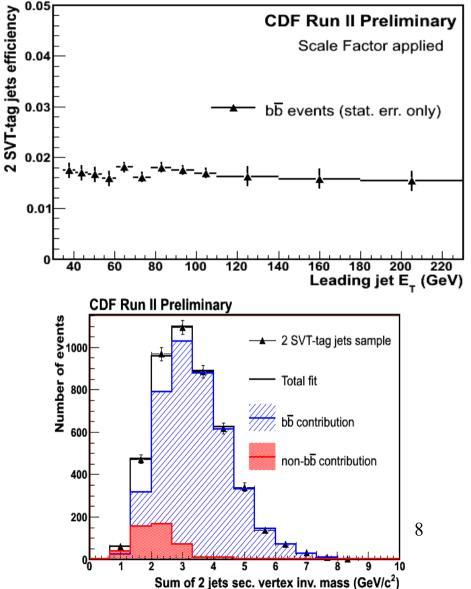
Efficiency about 2% vs 10% of just requiring 2 b-tags

b-enhanced trigger « costs » just about a factor 2 per jet

In the absence of a control sample, trigger efficiency computed from MC with tighter cuts than online

B purity from a fit to the sum of invariant mass of the secondary verteces.

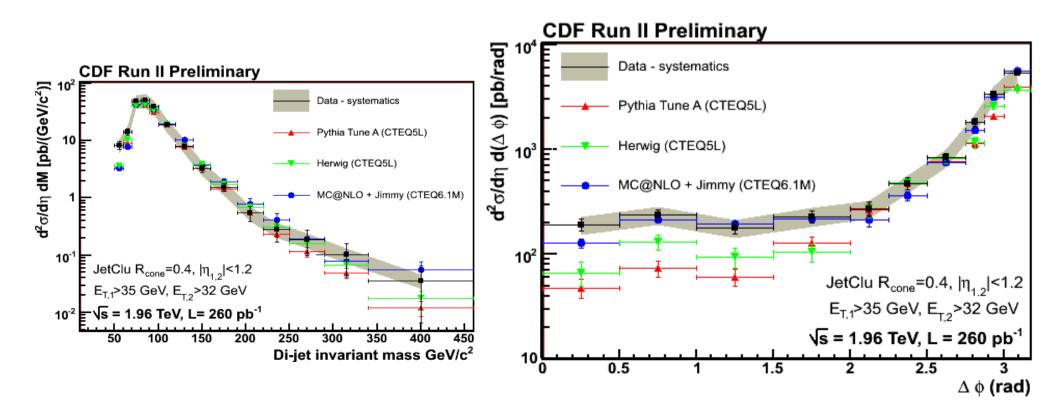
Very high (around 90%) due to double SVT + offline tag requirement



B dijet results

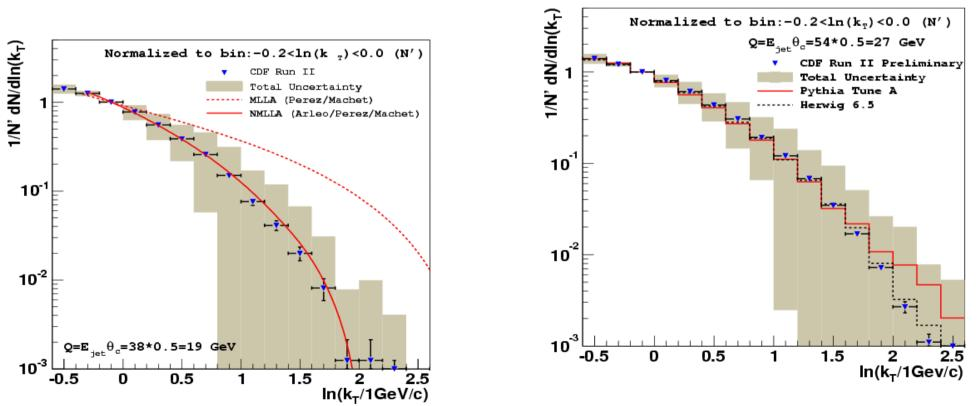
Much more statistics and better control of systematics yield a much better result

The eccess of events at small angle between the jets (gluonsplitting) is due partly to the presence of higher-orders (MCNLO) and partly to multiple parton interactions (JIMMY) B-enhanced trigger can be used for precision measurements!



So, how well we understand fragmentation?

Measurements of kT distributions for particles within 0.5 of the jet axis in dijet events with masses from 60 to 740 GeV. Data are compared to Modified Leading Log and Next-to-Modified Leading Log, as well as PYTHIA and Herwig

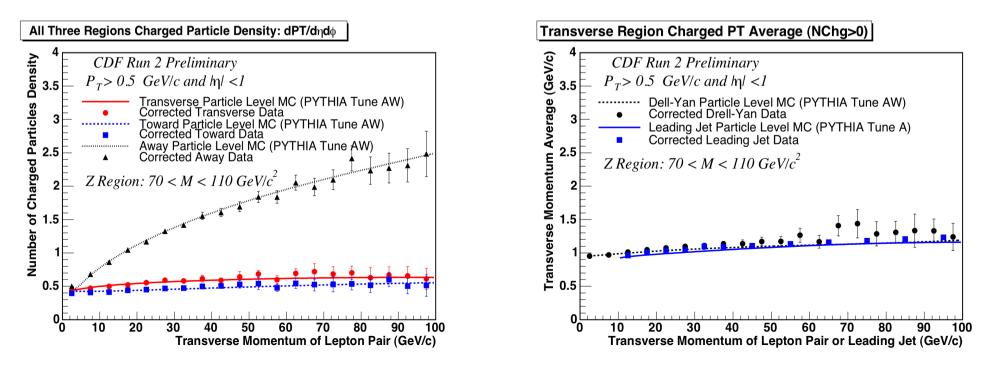


Analytical calculations close (or better) to MonteCarlo codes

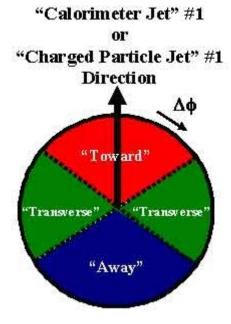
Underlying event studies Traditionally performed in QCD events splitting the detector according to leading jet direction:

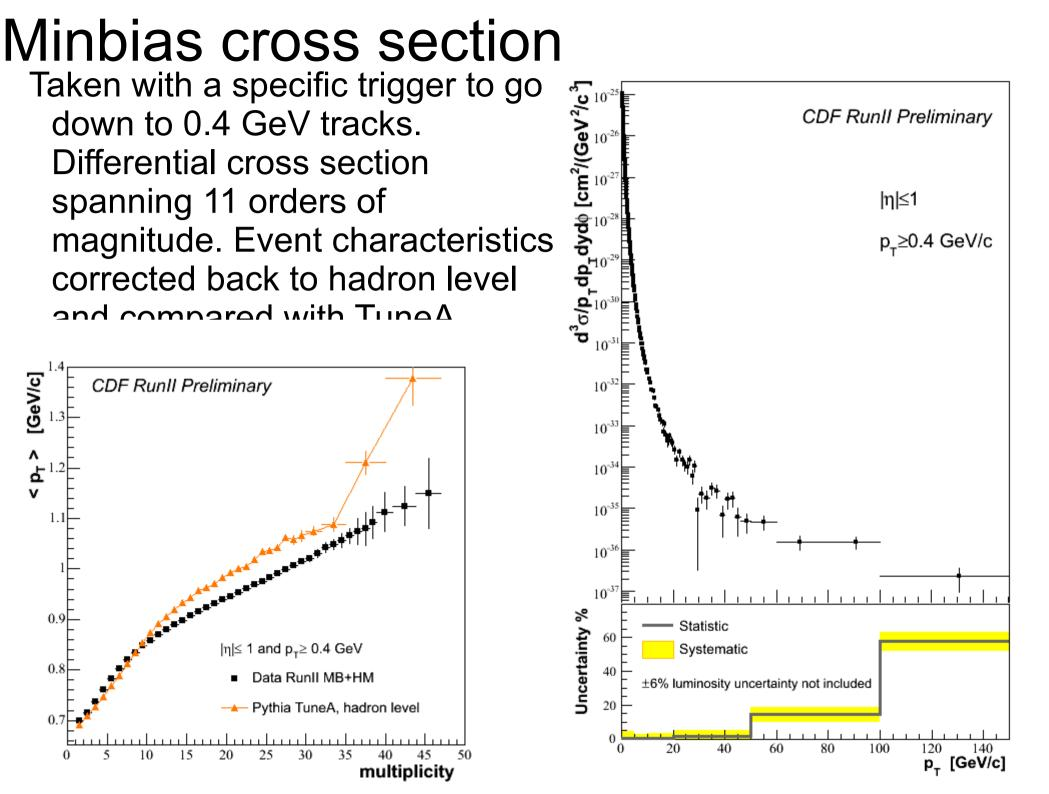
A recent follow-up of this method is to use Drell-Yann processes to define the direction of the leading process. This is a cleaner determination of the underlying event, being the Z a color singlet

This analysis: look for leptonic Z decay in a 70-110 GeV mass window. Take charged particles with pT>0.5 GeV and |eta|<1



Good agreement with tuned Pythia and small differences with leading jet method





PDF's from the Tevatron

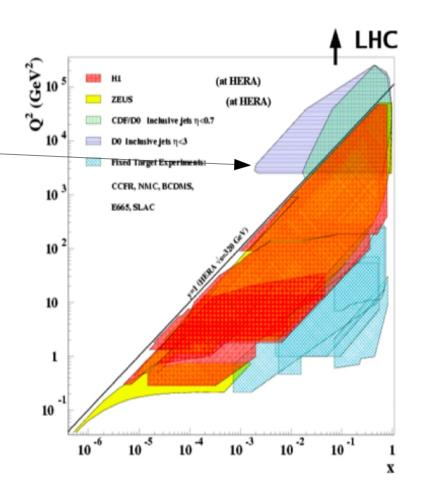
Some measurements start to be dominated by Pdf uncertainties -> can be converted into constraints.

Tevatron kinematic range closer to LHC less uncertainty on extrapolation (relatively) Low-x region largely benefits from forward jets (D0)

Some measurements (asymmetries) largely benefit from having a protonantiproton collider (better do them now...)

Main measurements:

- W asymmetry, Z eta distribution
- jet production, heavy flavor plus bosons



Central/forward ratio for W's

Events per 2.5 GeV/c

5000

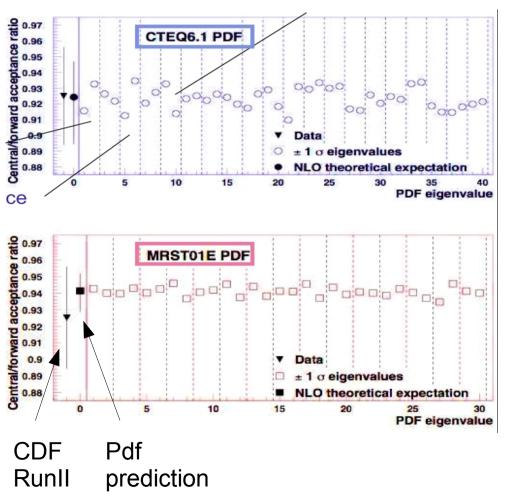
4000

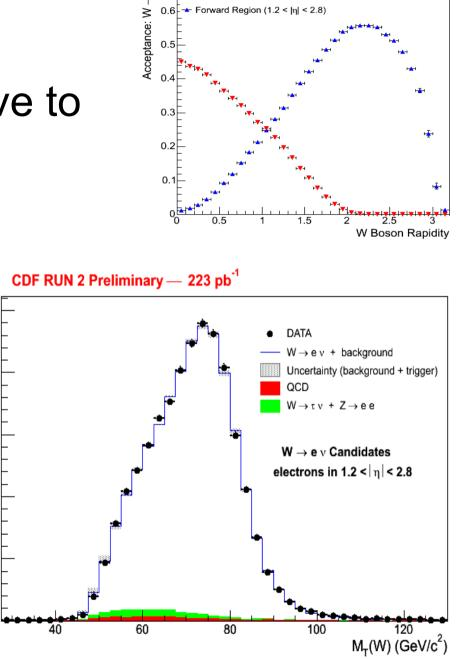
3000

2000

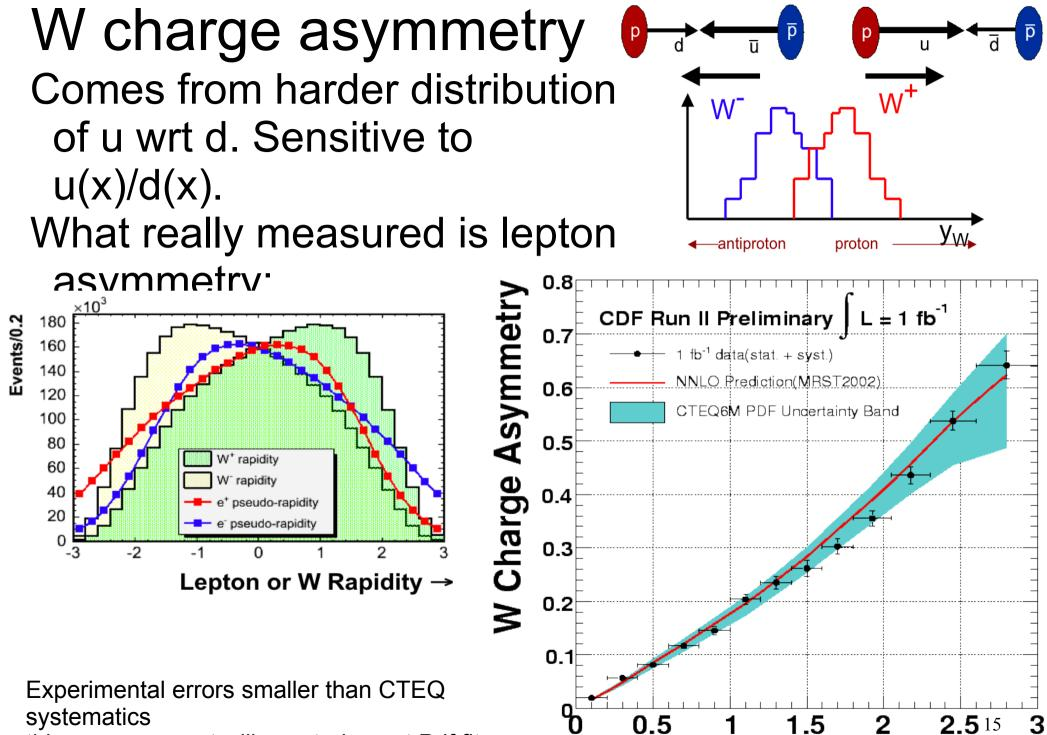
1000

Plug electrons give good acceptance for forward W's. Central/forward ratio sensitive to Pdf's:





Central Region (Inl<1)

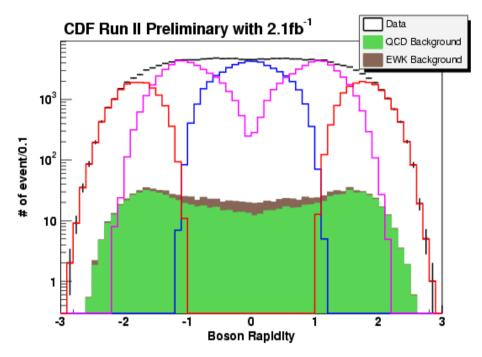


this measurement will constrain next Pdf fits

W rapidity

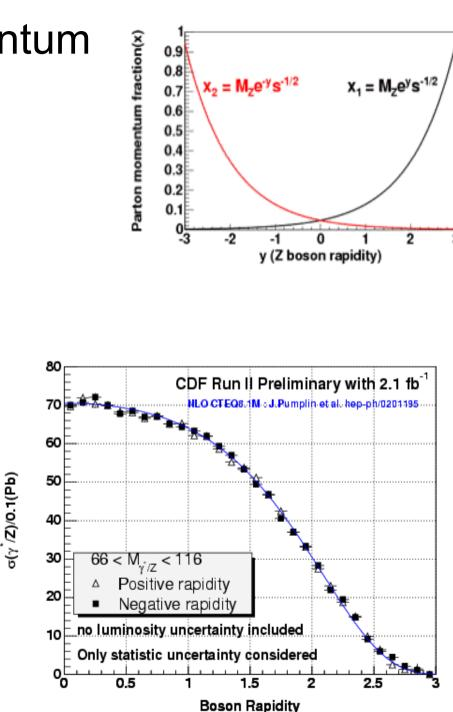
Drell-Yan rapidity distribution

Z rapidity depends on momentum fraction of the two partons:

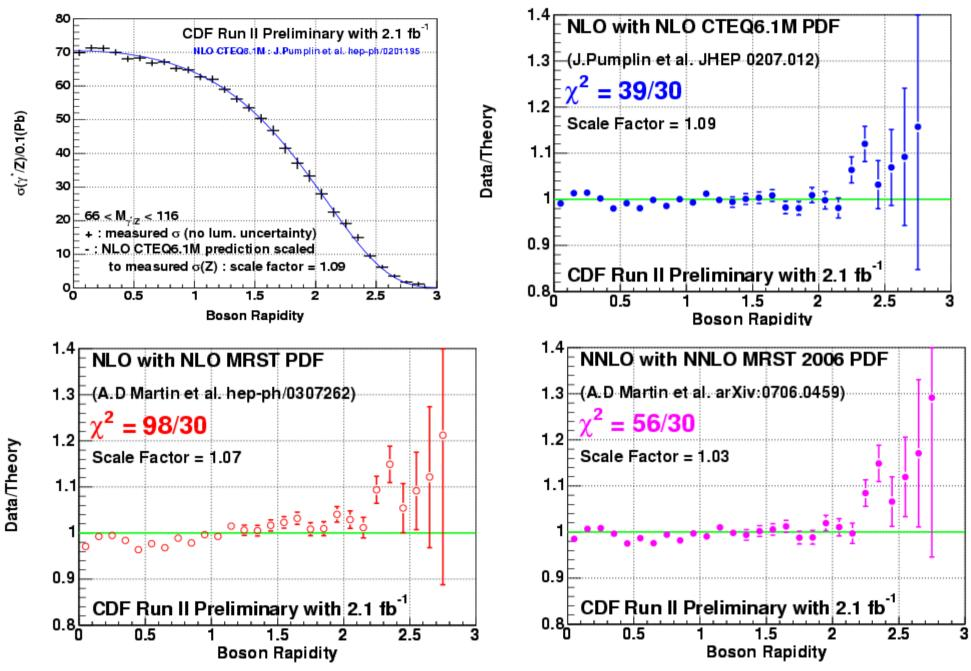


Measure Z->ee (mass range 66-116 GeV) in central-central, central-plug and plug-plug configuration

Eta distribution is symmetric and can be combined



Z rapidity distribution and Pdf's



Bad agreement with MRST NLO, better with NNLO, larger scale factor for CTEQ

QCD measurements: back to inclusive jet cross sections

The high-Et end of the jet cross section is very sensitive to Pdf uncertainties->its measurement helps contraining them:

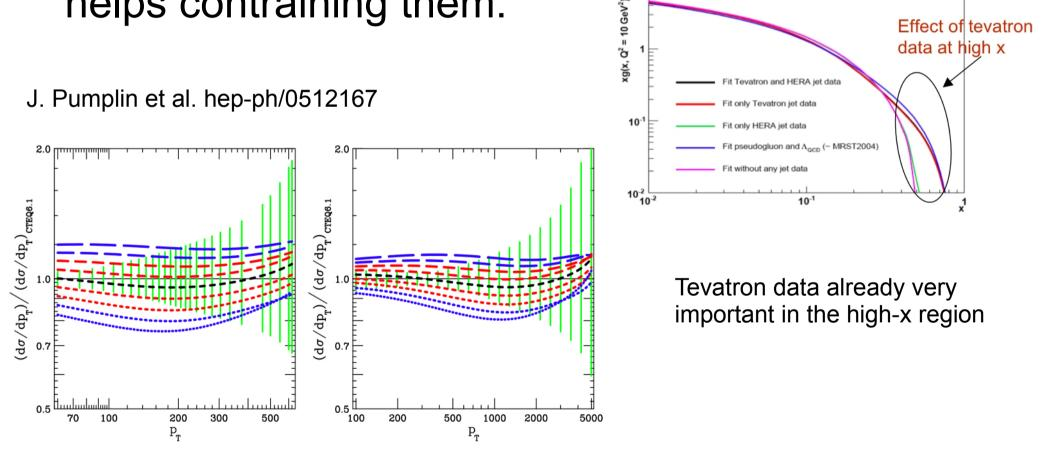
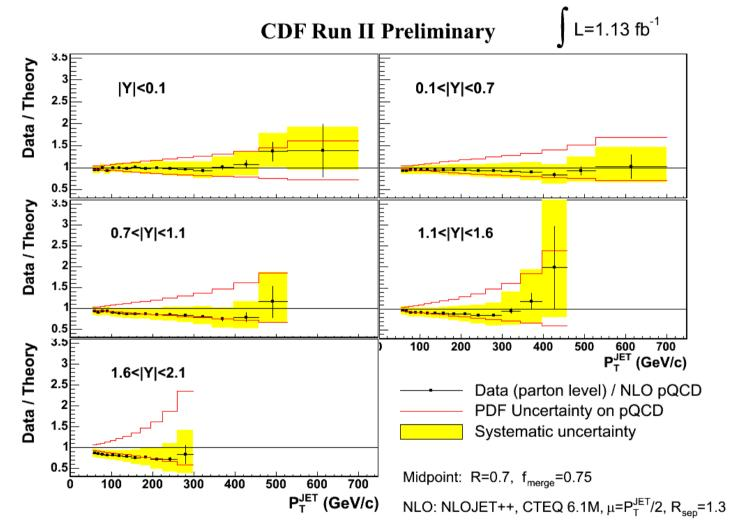


Figure 9: Uncertainties of inclusive jet predictions for Tevatron (a); and LHC (b).

Inclusive jet cross section results vs Pdf uncertinties



Midpoint analysis has more statistics, but similar results obtained by the Kt measurement¹⁹

Heavy-flavor Pdf's: W + charm

Pdf contributions on cross section uncertainties: 5-10% (H.Lai et al., hep-ph/07/02268)

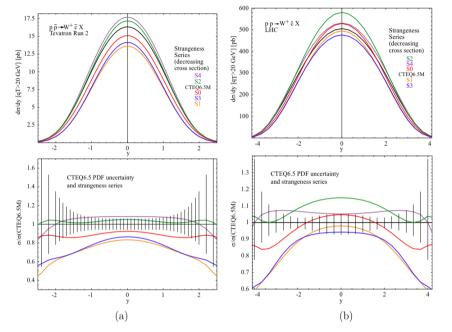
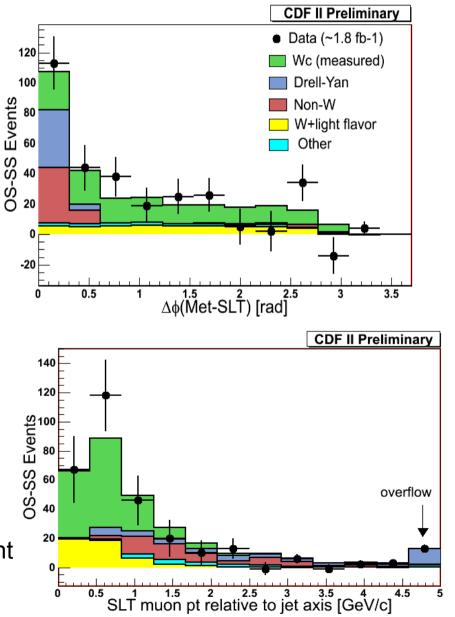


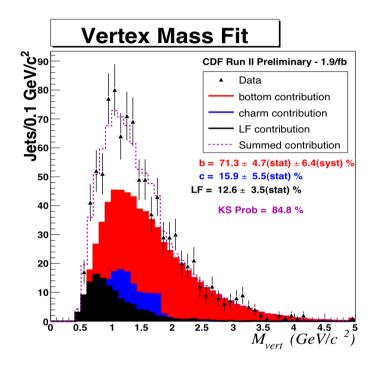
Figure 6: The rapidity distribution $d\sigma/dy$ at $q_T > 20$ GeV (top panel) and its fractional uncertainty (bottom panel) at the Tevatron Run-2 (left) and the LHC (right).

CDF measurement with soft muon tagger: sigma{Wc}(ptc>20 GeV, |eta|<1.5)*BR(W->e nu) = 9.8+/-2.8(stat)+1.4-1.6(sys)+/-0.6(lum)pb

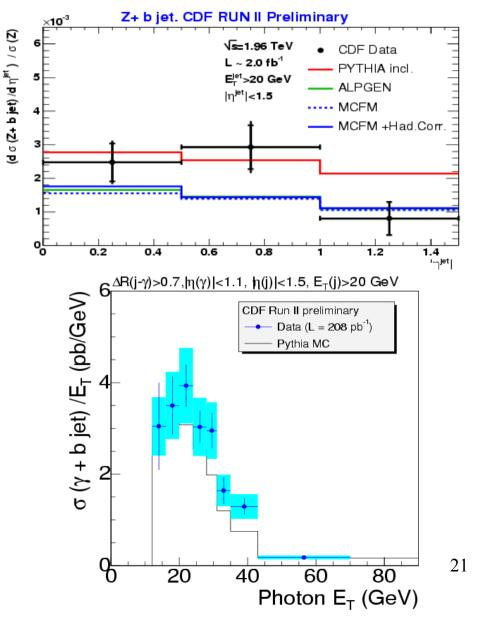
more statistics needed to impact Pdf measurement



Beauty Pdf from b jets and Z/W/γ B-fraction calculated fitting invariant mass of b-tagged jet with templates for different quark flavors



In all cases other systematics like jet energy scale, b-purity (tracking), luminosity etc. (~10-15%) are larger than Pdf's uncertainties (2-3%). It is unlikely that these measurements will provide Pdf constraints in near future, since not probing the very high-Et region



Conclusions

QCD studies are a major component of CDF physics program, per se and in preparation for the LHC.

- Around 4 fb⁻¹ have been collected, realistically one can expect about 1.5 more
- most of the analyses have to be updated to the full luminosity
- Inclusive jet and dijet production (also HF, with and without special trigger) measured with good precision
- Studies of jet structure and minimum bias show that our modeling (if not understanding) of fragmentation works quite well
- We contribute to Pdf fits, especially in high-x region

...yet, QCD can still provide some nice surprise at the LHC!