





The Implementation of KTX Central Control System

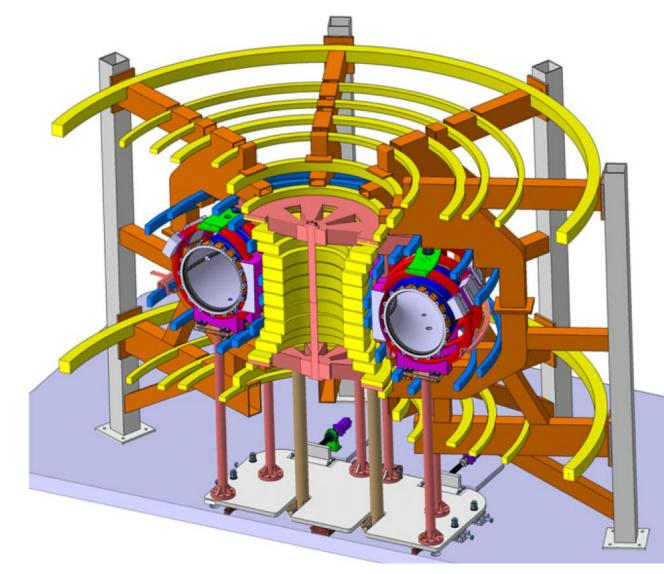
Z.C. Zhang^{1*}, B.J. Xiao^{1,2}, F. Wang¹, Z.S. Ji¹ Y. Wang¹, P. Wang¹, Z.H. Xu¹, T.F. Ma¹, T. Lan³, H. Li³, W.D. Liu³ 1. Institute of Plasma Physics, Chinese Academy of Sciences, Hefei, Anhui, PR China

2. Department of Nuclear Science and Technology, University of Science and Technology of China, Hefei, Anhui, PR China 🎚

3.Key Laboratory of Basic Plasma Physics and Department of Modern Physics, University of Science and Technology of China, Hefei, Anhui, PR China *Email: zzc@ipp.ac.cn, Tel: +86-551-65592368

Abstract Keda Torus eXperiment (KTX) is a new medium-sized reversed field pinch (RFP), designed and implemented jointly by the University of Science and Technology of China (USTC) and the Institute of Plasma Physics at the Chinese Academy of Science (IPPCAS). All the components fabrication and assembly completed in August 2015, and the central control system (CCS) has operated stably since the first discharge shot. The CCS for KTX is used to integrate, harmonize and supervise all of the control subsystems, it consists of graphical user interface (GUI), process control system, timing system, safety & interlock system, gas injection system and shot information server. Almost all the systems are implemented by using PXIe devices, and the software environment is LabVIEW Real-Time. The details about the central control system architecture and components will be described in this article.

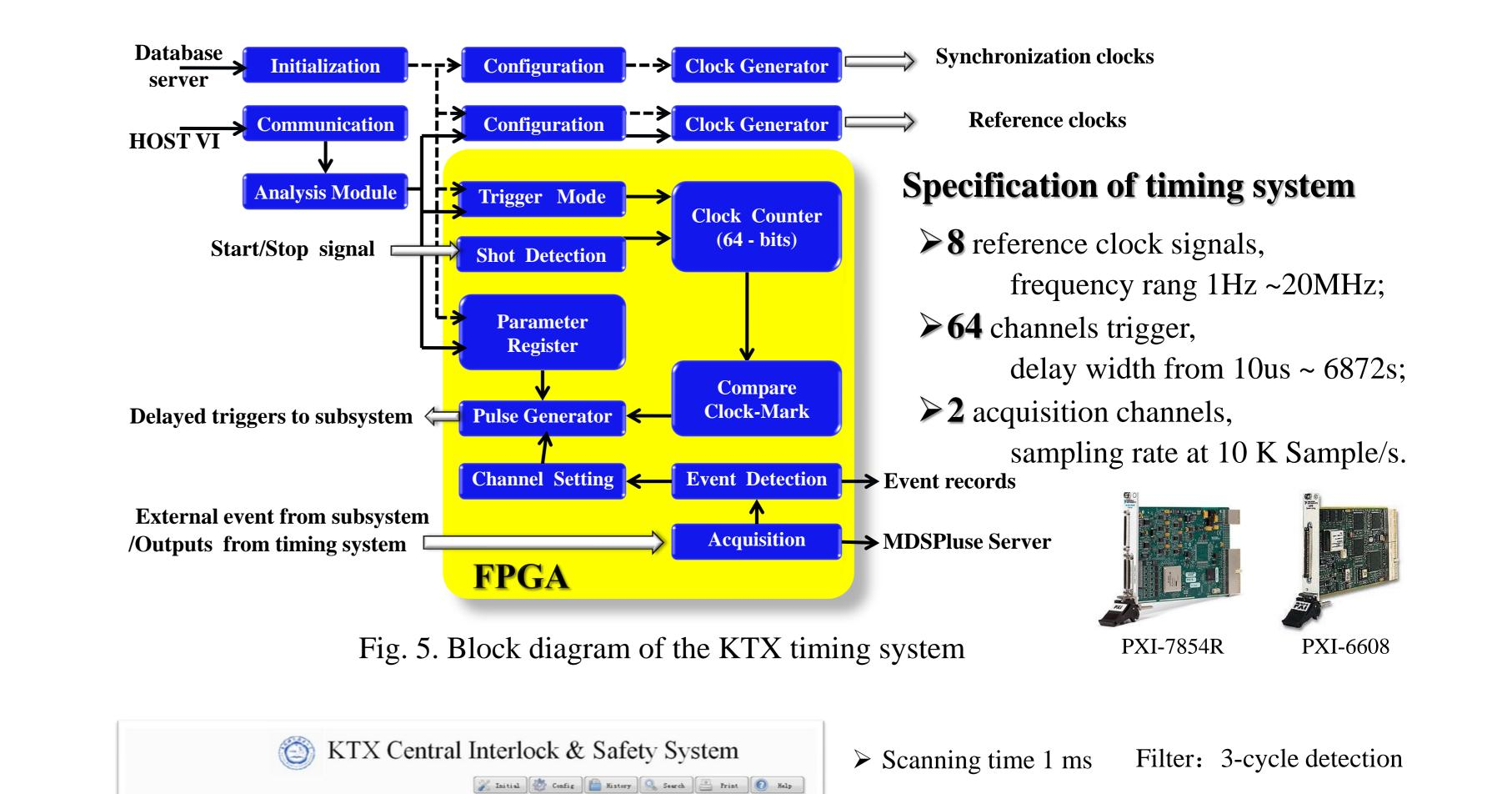
Background



		•	0 1	
Fig.	1. A cutaway	view	of the	KTX machine

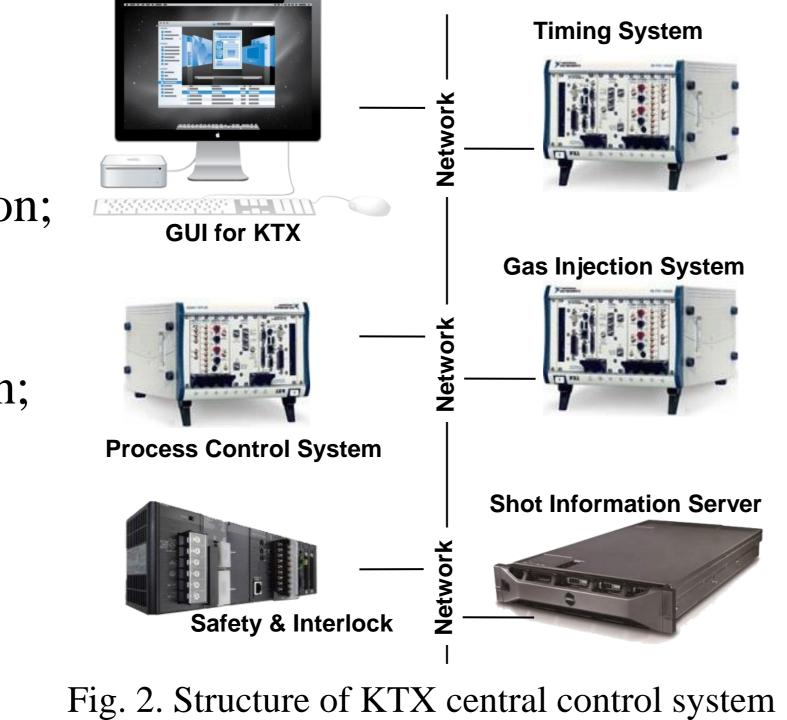
Main parameters of KTX machine				
Major radius	1.4 m			
Minor radius	0.4 m			
Thickness of vacuum vessel	6.0 mm			
Thickness of conducting shell	1.5 mm			
Plasma current	1.0 MA			
Pulse of discharge	100 ms			
Loop voltage	10 ~50 V			
Plasma inductance	2.9 µH			
Total magnetic flux	5 WB			
Electron temperature	800 eV			
Plasma density	$\sim 10^{19} \text{ m}^{-3}$			
Maximum TF (averaged)	0.7 T			





Main functions of CCS :

- Kindly GUI for operators;
- Process control and supervision;
- Synchronization and timing;
- Interlock and safety protection;
- Vacuum valves control;
- Provides shot information;
- Network maintenance.



Control System Components




Fig. 3. Interface of KTX central console

Folder of CCS Graphical User Interface

Discharge Configuration
 Subsystem Parameter Setting

Timing & Synchronization Setting



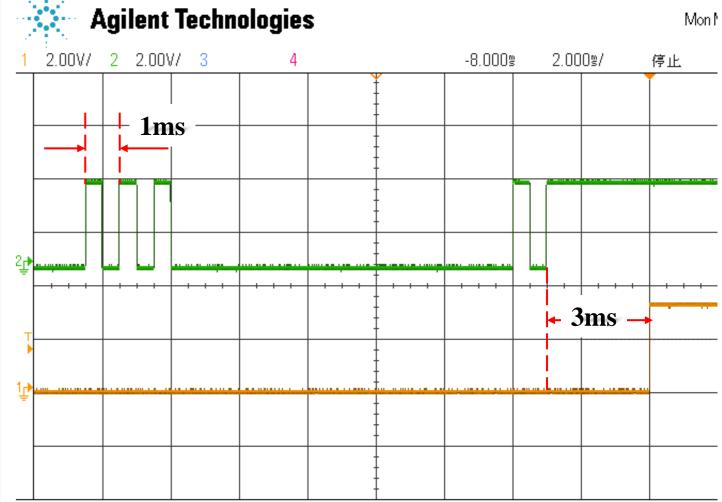


Fig. 6. Touch panel of Interlock & Safety system

Fig. 7. Test result of the I&S response delay

Networks

- Interlock & safety network: multi-model fibers, remove ground loops ;
- ➤ Timing network: all fiber lengths are same, triggers to different places within the same delay;
- > RFM network: share real-time data among systems regardless of bus structure and operating system;
- ➢ Gigabit Ethernet network: machine control and data transmission, isolated from the Internet.

Summary

The new central control system has already been applied to KTX experiment since August, 2015. The whole system has correct control schedule during the discharge process, provides accurate operation sequence to plant systems, and monitored the status of subsystems without interruptions. The application shows that the new system runs stably and accurately, fulfills the design requirements of KTX central control system.

_ Vacuum valve waveform Setting

Signal Test Setting

_ Parameter Archiving _ Recall History

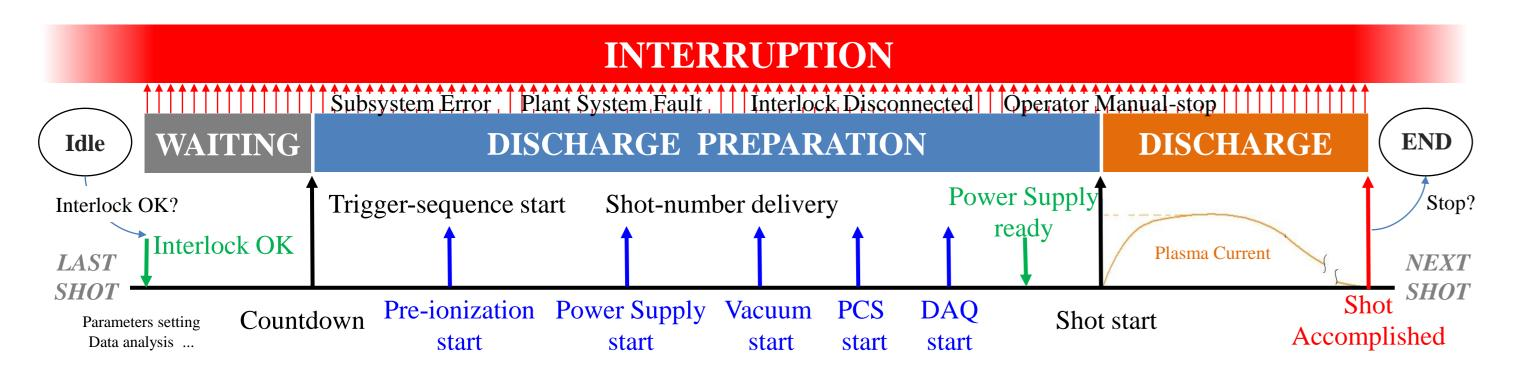


Fig. 4. Discharge operation flow in KTX

Acknowledgements

The author would like to thank the KTX CODAC Team and KTX operators for their work and help. This work is supported by the National Natural Science Foundation of China under Grant No.11505239, Science Foundation of Institute of Plasma Physics CAS under Grant No. DSJJ14GC02, and National Magnetic Confinement Fusion Science Program of China under Grant No. 2014GB103000.

References

[1] W. D. Liu, W. Z. Mao, H. Li, et al, "Progress of the Keda torus experiment project in China: design and mission," Plasma Phys. Control. Fusion, vol. 56, no. 6, Aug. 2014.
[2] Z.C. Zhang, Z.S. Ji, B.J. Xiao, et al., "The upgrade of EAST central control system in PXI platforms," Fusion Eng. Des., vol. 89, no. 6, Aug. 2014.

20th Real Time Conference 5-10 June 2016, Padova, Italy