

The LHC Project

Overview and Status

Workshop 'Physics at LHC' Vienna, July 13 – 17, 2004

J.J. Engelen

Vienna LHC Workshop



LHC parameters

Momentum at collision	7	TeV / c
Momentum at injection		GeV / c
Machine Circumference	26658.883	
		kHz
Super-periodicity	1	
Lattice Type	FODO, 2-in-1	
Number of lattice cells per arc	23	
Number of insertions	8	
Number of experimental insertions	4	
	2 collimation	
	1 RF and 1 extraction	
Dipole field at 450 GeV	0.535	T
Dipole field at 7 TeV	8.33	
Bending radius	2803.95	
Main dipole coil inner diameter		mm
Distance between aperture axes (1.9 K)		mm
Main Dipole Length	194	
Main Dipole Ends	236.5	
Half Cell Length	53.45	
Phase advance per cell		degree
Horizontal tune at injection	64.28	
Vertical tune at injection	59.31	
Horizontal tune at collision	64.31	
Vertical tune at collision	59.32	
Maximum beta-function (cell)	177 / 180 (**)	m
	30 / 30 (**)	m
	2.018 / 0.0 (**)	m
	594.5 / 609.3 (**)	m
Free space for detectors	+/-23	m
Gamma Transition	55.678	
	0.0003225 (**)	
Main RF System	400.8	MHz
Harmonic number	35640	
Voltage of 400 MHz RF system at 7 TeV		MV
Synchrotron frequency at 7 TeV		Hz
Bucket area at 7 TeV		eV.s
Bucket half-height at 7 TeV	3.56	
Voltage of 400 MHz RF system at 450 GeV		MV
Synchrotron frequency at 450 GeV	63.7	
(without 200 MHz RF)	03.7	
Bucket area at 450 GeV	1_43	eV.s
Bucket half-height at 450 GeV	10	
Capture RF system	200.4	
	200.4	

Vienna LHC Workshop



Proton beam parameters

LHC Parameters for Nominal Proton Performance Version 4.0 (7. LTC)		
(the Version 3 parameters can be found here)		
Number of experiments	2 high and	
	2 low luminosity	
Number of particles per bunch	1.15	1011
Number of bunches	2808	
Bunch harmonic number	3564	
Filling time per ring	4.3	min
Bunch spacing	25	ns
Number of long range interactions per experimental insertion	30	
Total number of particles	3.23	
DC beam current	0.582	A
Stored energy per beam	366	MJ
Longitudinal emmittance at 450 GeV		eVs
Longitudinal emmittance at 7 TeV GeV (****)		eVs
Normalized transverse emmittance (r.m.s.)	3.75	
Maximum transverse beam size in the arc at injection (r.m.s.)	1.19	
Maximum transverse beam size in the arc at 7 TeV		mm
Transverse beam size at IP (r.m.s.) at 7 TeV	16.63 (**)	μm
Transv. beam divergence at IP (r.m.s.)	30.23 (**)	µrad
Beam beam parameter	3.6	
Total beam beam tune spread	0.01	
Total tune spread (beam-beam + lattice)	0.01	
Beta-function at IP (high luminosity experiments)	0.015	
Maximum beta-function in triplet	4705	
Luminosity (high luminosity experiments)		1034 cm- ² s- ¹
Events per crossing	19	
Total crossing angle		µrad
Minimum beam separation at parasitic crossings		sigma
Total cross section		mbarn
Luminosity lifetime due to 2 high luminosity insertions	28.1 (*)	h
(beam-beam interaction only; decay to 1/e of initial luminosity)		
Vacuum beam lifetime	84	
Horizontal IBS growth time at injection (with 200MHz RF)	48	
Longitudinal IBS growth time at injection (with 200MHz RF)	20	
Horizontal IBS growth time at injection (without 200MHz RF)	38	
Longitudinal IBS growth time at injection (without 200MHz RF)	30	h
Horizontal IBS growth time at 7 TeV (without 200MHz RF)	80	h
Longitudinal IBS growth time at 7 TeV (without 200MHz RF)	61	h
Total luminosity lifetime due to	13.9 (*)	h
IBS, beam-beam, restgas [radiation damping neglected]		
Energy loss per turn	7	keV
Total radiated power per beam		kW
Critical photon energy	44.1	
Longitudinal emittance damping time (at 7TeV)		hours
Transverse emittance damping time (at 7TeV)		hours
Voltage of 200 MHz RF system at 450 GeV	3(***)	MV
RMS bunch length at injection	11.24 (**)	cm
Relative rms energy spread at injection	4.716 (**)	4-Oct
RMS bunch length at 7 TeV	7.55 (**)	cm
Relative rms energy spread at 7 TeV	1.129 (**)	4-Oct
	$\frac{1123}{2}$	

Vienna LHC Workshop



LHC Operation

- Startup in spring 2007
- Clear objective is to get to 10³³ cm⁻² s⁻¹ during 2007 operation.
- Increase luminosity to 10³⁴ cm⁻² s⁻¹ in the next few years. The main problems will be the large stored energy in the beams (350 MJ) and the electron cloud effect.
- Luminosity upgrade.



lons

- Pb ion operation at nominal 10²⁷ cm⁻² s⁻¹. Initial operation at much lower luminosity would be acceptable but minimum ion intensity is limited by the sensitivity of the BPM system.
- Ion storage ring (LEIR) is needed from the beginning.
 First physics run with Pb ion collisions in 2008.




Possible LHC upgrade

- The machine has the potential to go to about 2.5 * 10³⁴ cm⁻² s⁻¹ without upgrade (beam-beam limit).
- The chromaticity correction system will allow a factor of two in beta squeeze but will require larger aperture insertion quadrupoles (yet to be developed).
- A final factor of two could be obtained by reducing bunch spacing but a lot of experience needed (stored energy, background, e-cloud).



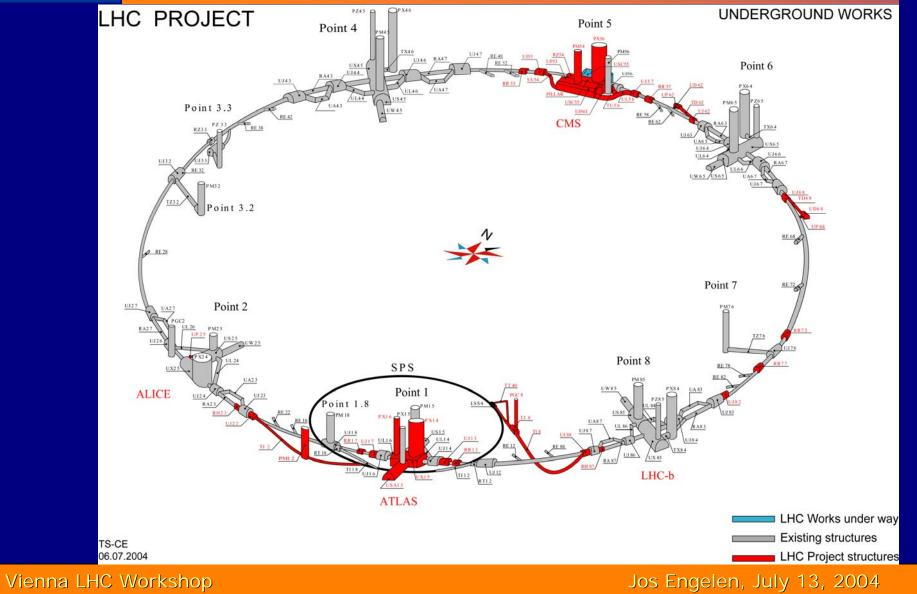
Status of the LHC



Vienna LHC Workshop



Underground Works Civil Engineering





TI8 - MBIT

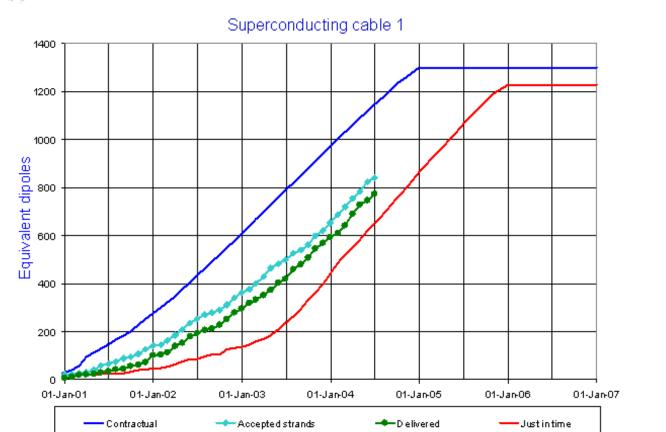


Transfer line Magnets from Novosibirsk

Vienna LHC Workshop







Updated 30 Jun 2004

Data provided by A. Verweij AT-MAS

Vienna LHC Workshop

Jos Engelen, July 13, 2004

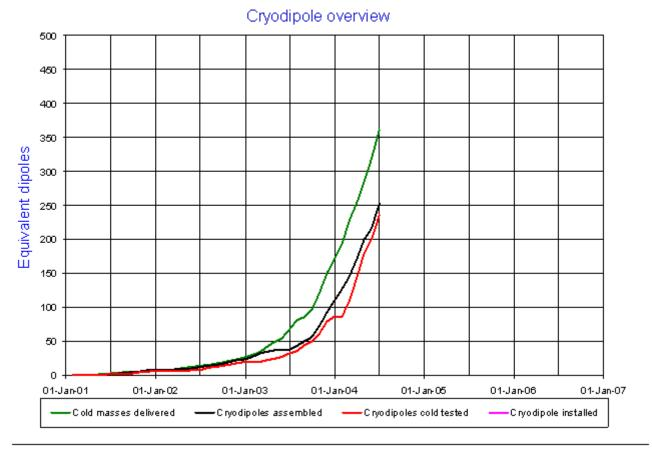
Accelerator Technology Department



Cryodipoles







Updated 30 Jun 2004

Data provided by D. Tommasini AT-MAS

Vienna LHC Workshop



Dipoles



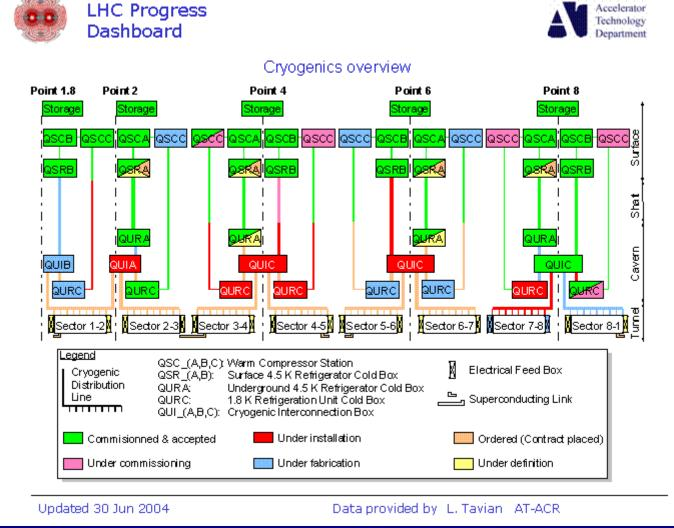
waiting to be installed in the tunnel

Vienna LHC Workshop



Cryogenics Overview

Accelerator



Vienna LHC Workshop







Vienna LHC Workshop



ORL Situation

- Meeting with Air Liquide management 9th June where a new planning was presented. Since then: problems found in already installed infrastructure; repairs and design modifications necessary; CERN working with company
- QRL installation will be finished by end February 2006.
 Storage for up to 600 dipoles needs to be found.
- We will now produce a new planning where we will try to recover from the delay, which should be technically achievable.



MQW Magnets from Canada



Vienna LHC Workshop

MCDO Corrector Magnets from India





Vienna LHC Workshop

MQXA testing (KEK)







Vienna LHC Workshop



Beam Dump Septa Magnets from IHEP, Russia



Vienna LHC Workshop

Q2 on test in Fermilab





End of project: 30 Sep 2005

Vienna LHC Workshop



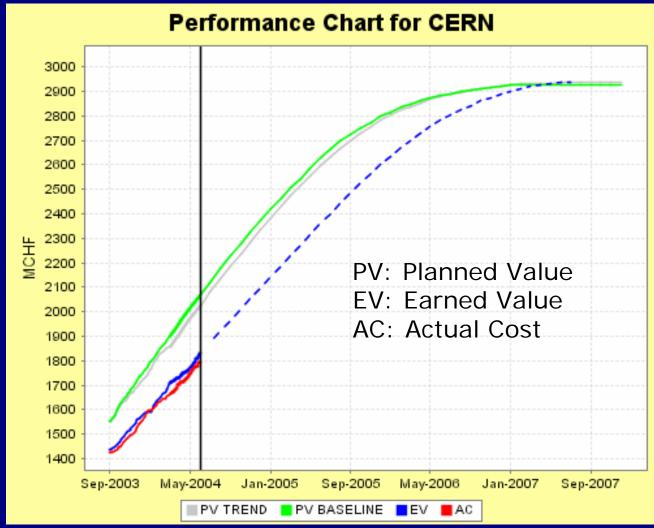




Vienna LHC Workshop

EVM Data






Vienna LHC Workshop







Vienna LHC Workshop



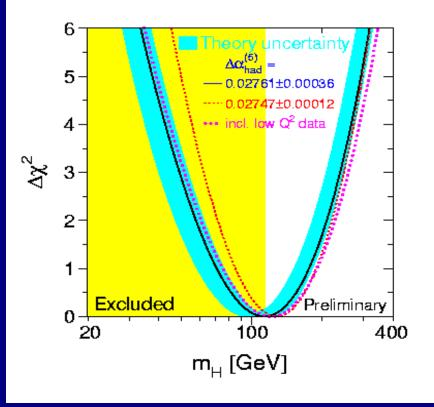
ATLAS Cavern



Vienna LHC Workshop



The Higgs mass limits



Direct limit from LEP data: m_H>114.4 GeV (95% CL)

Electroweak fits (also using Tevatron and other data) m_H<237 GeV (95% CL)

Vienna LHC Workshop



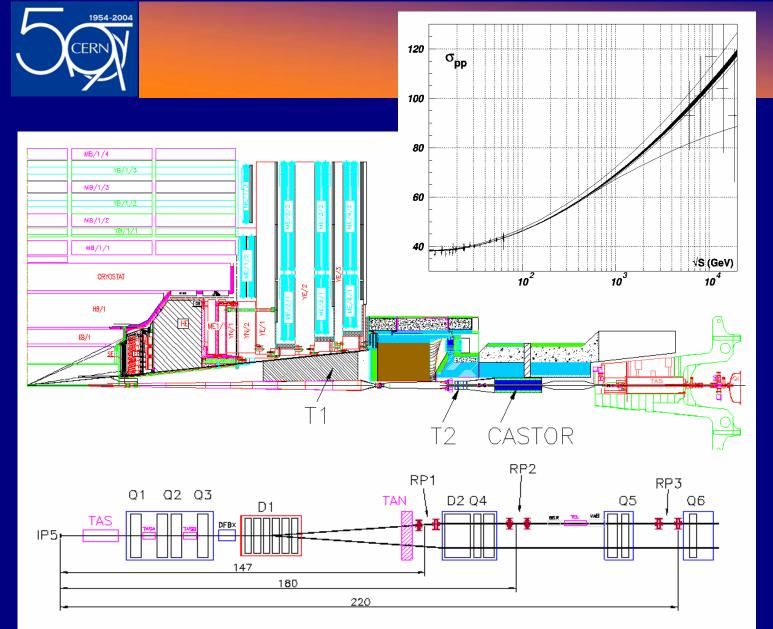
The Detectors

Event rate 20 – 25 per bunch crossing (every 25 ns) $--> 10^9$ events / s $--> 10^{11} - 10^{12}$ tracks /s

Very remarkable: experiments will, in this environment:

reconstruct secondary vertices from B mesons, only mm's away from the primary vertex.
reconstruct individual photons with sufficient energy and angular resolution for (light) Higgs detection

in addition to many more capabilities: they are 'general purpose – 4π ' detectors, featuring tracking, magnetic momentum analysis, calorimetry, muon spectrometry, in an, almost, hermetic setup



Totem

Vienna LHC Workshop



The Very Forward Region

4 May 2004 Letter of Intent to CERN LHCC [LHCC 2003-057/I-012 rev. 2]

Measurement of Photons and Neutral Pions in the Very Forward Region of LHC

O. Adriani(1), A. Faus(2), M. Haguenauer(3), K. Kasahara(4), K. Masuda(5), Y. Matsubara(5), Y. Muraki(5), T. Sako(5), T. Tamura(6), S. Torii(6), W.C. Turner(7), J. Velasco(2)

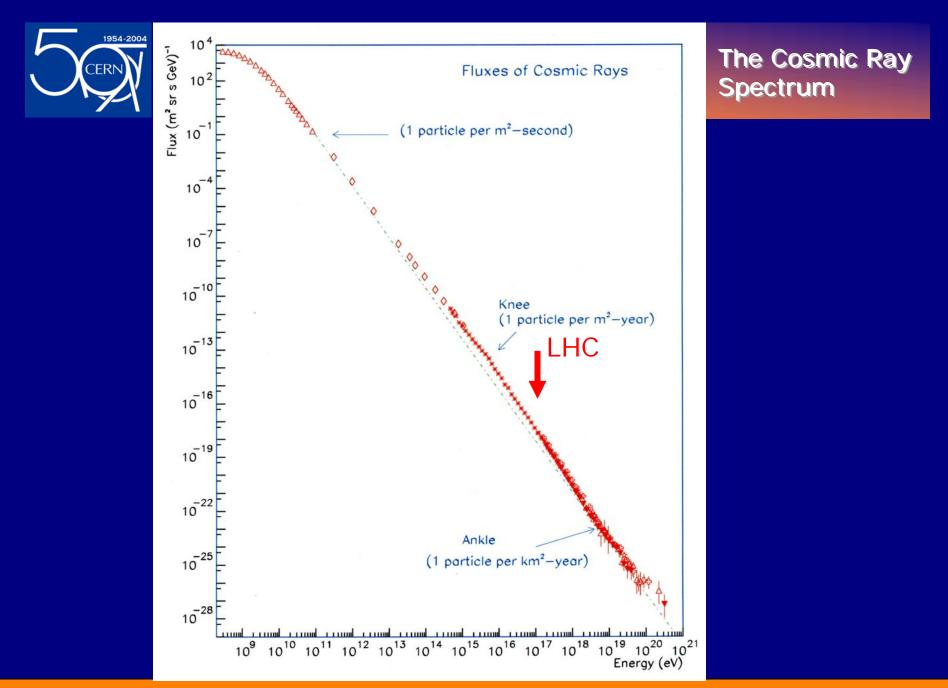
The LHCf collaboration (tentative)

- (1) INFN, Univ. di Firenze, Firenze, Italy
- (2) IFIC, Centro Mixto CSIC-UVEG, Valencia, Spain
- (3) Ecole-Polytechnique, Paris, France
- (4) Shibaura Institute of Technology, Saitama, Japan
- (5) STE laboratory, Nagoya University, Nagoya, Japan
- (6) Kanagawa University, Yokohama, Japan
- (7) LBNL, Berkeley, California, USA

Abstract

An energy calibration experiment is proposed for ultra high energy cosmic ray experiments in the energy range between 10^{17} eV and 10^{20} eV. Small calorimeters will be located between the two beam pipes in the "Y vacuum chamber" 140m away from the interaction point of the Large Hadron Collider. Within an exposure time of a few hours at luminosity $\approx 10^{29}$ cm⁻²s⁻¹, very important results will be obtained that will resolve long standing quests by the highest energy cosmic ray physics experiments.

Vienna LHC Workshop

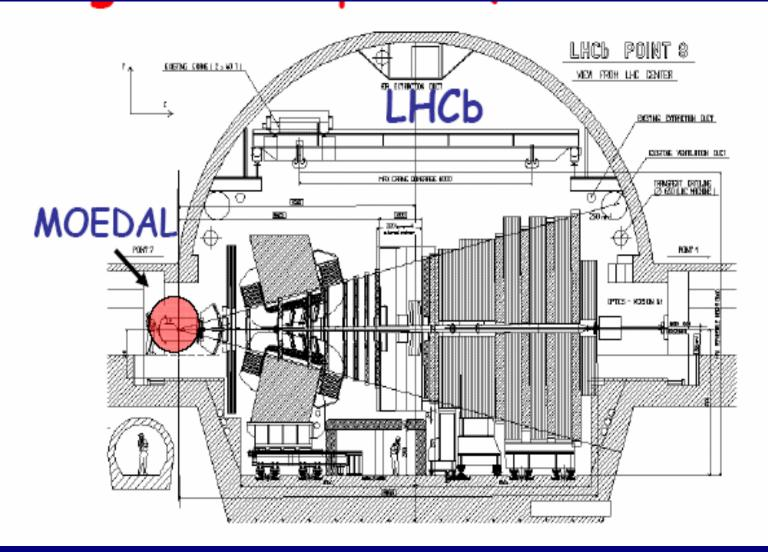


Jos Engelen, July 13, 2004

Vienna LHC Workshop



Magnetic Monopole Search



Vienna LHC Workshop


ALICE

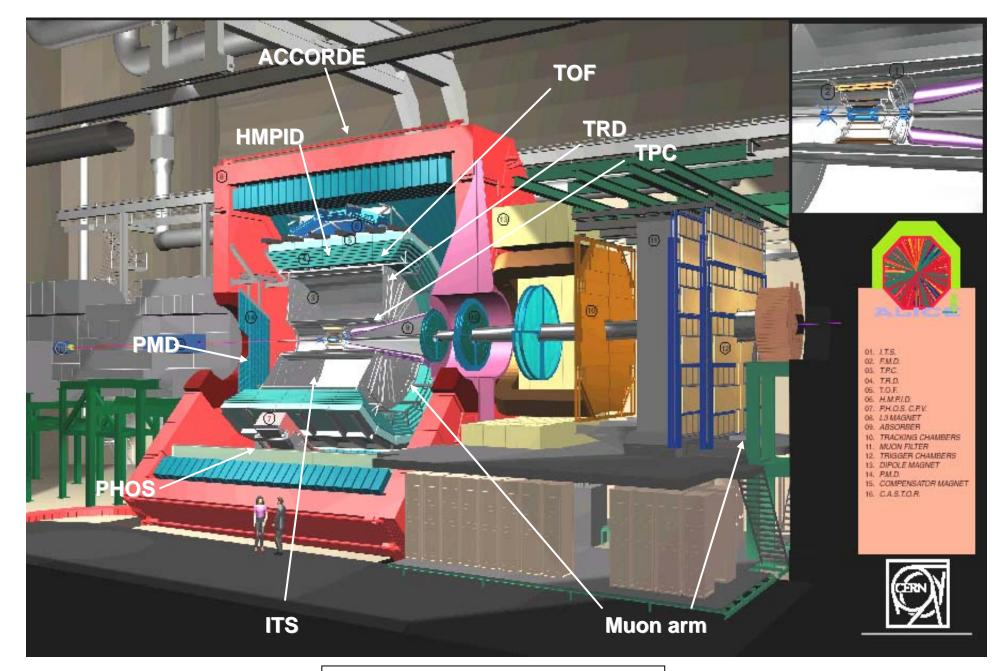


Construction:

- TPC: Chamber production finished, equipping of Field Cage nearing completion
- Trigger/DAQ/HLT/Controls TDR approved first combined integration of Trigger/DAQ/HLT/Controls systems successfully tested in beam (early June)
- ITS: mass production of Pixels (ladder bump bonding) and microcables (SDD, SSD) started in May

Physics Data Challange: 1st part (event generation) completed,2nd part (mixing of signal and background events) started






ALICE Detector



L3 Magnet with Support Beams & Service Wheel





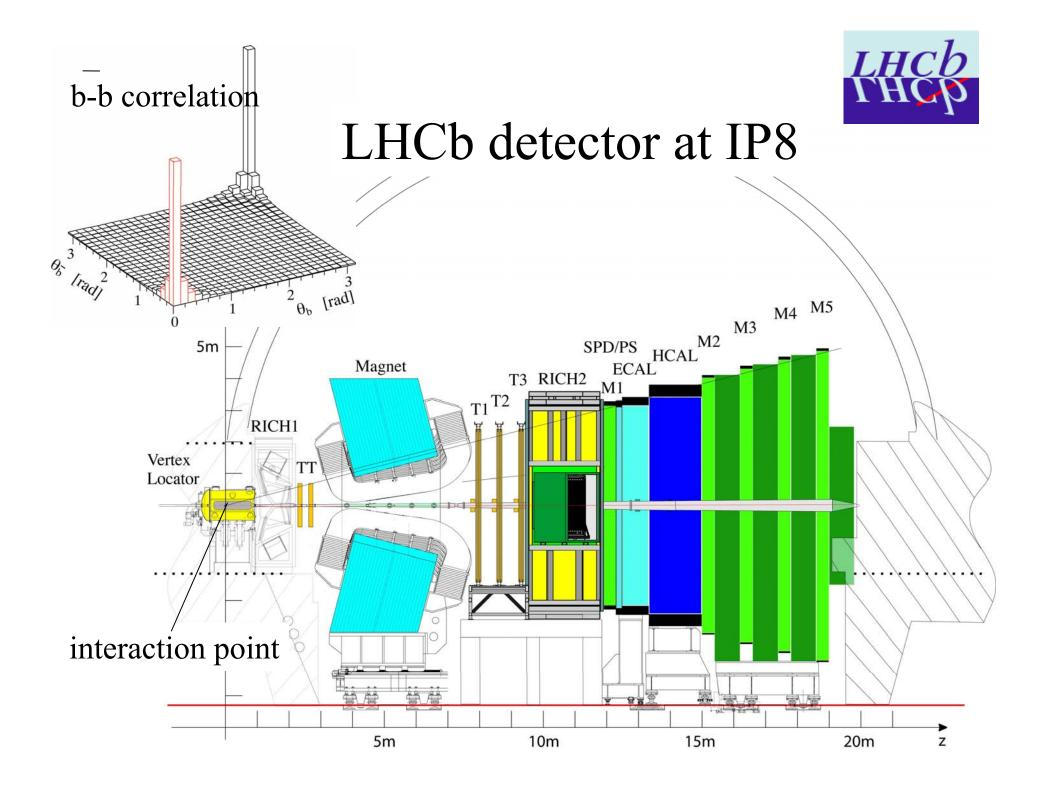





Detector construction is advancing well

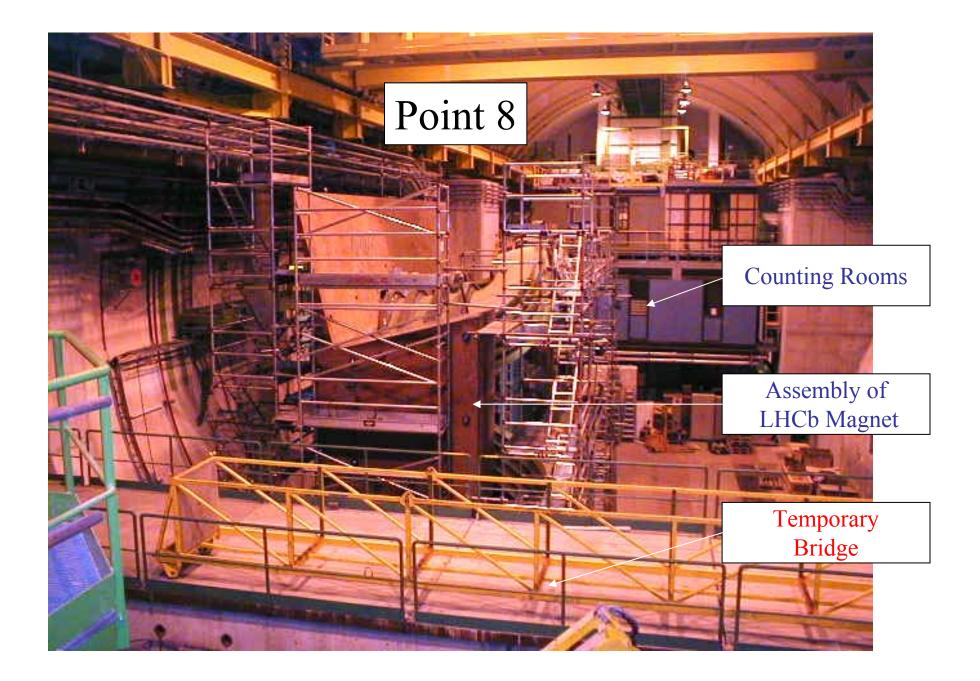
- Construction of magnet close to its completion
- Calorimeter system and RICH-2 mechanics construction well advancing
- Muon MWPC production started in some centres. Others to follow. Delay in starting up the production; to be followed carefully
- OT production started in three centres. Delay in reaching the production speed; to be followed carefully
- VELO mechanics construction making good progress
- HPD purchase started
- Si sensor purchase started

Detector cost is kept within the budget Collaboration is committed for Day One physics



LHCb dipole magnet







ATLAS

BT vacuum vessel and cryostating status: progressing now OK

BT test and installation availability: coil-1 in September available for installation at the pit

ECT settlement with Brush - HMA.

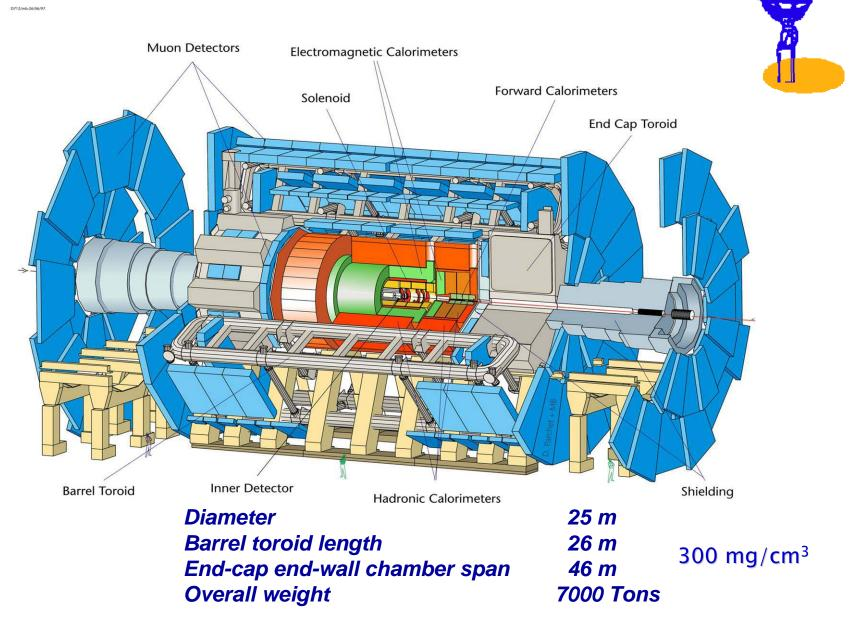
LAr barrel cool-down and LAr fill. Solenoid reached 4K a few days ago!

BT installation test

Vienna LHC Workshop

Jos Engelen, July 13, 2004

ATLAS




The barrel EM calorimeter is installed in the cryostat, and after insertion of the solenoid, the cold vessel has been closed and welded

The warm vessel has been closed as well, and the cool down of the whole barrel cryostat has started last week

The tests of the barrel EM (and solenoid) are scheduled until September, followed by installation in the pit in October 2004



LAr barrel EM calorimeter after insertion into the cryostat

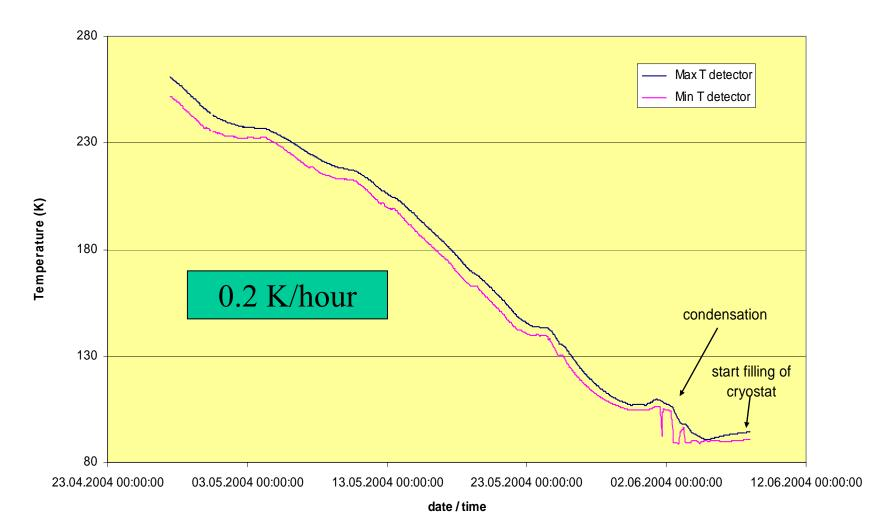


Solenoid just before insertion into the cryostat

Status of Monday 14th June:

- The cryostat has been filled with LAr, with very good initial purity measurement results
- Cool-down of the solenoid is progressing well

Barrel Cooldown





Barrel Toroid


Most of the component construction in industry is completed, cold mass assembly, cryostating and testing are executed at CERN

The eight cold masses have been assembled

- 16 double pancakes of conductor (56 km total)
- 8 coil casings
- all He cooling lines welded (after the long-lasting technical problems were solved) and installed
- conductor exits and instrumentation are all done







Thermal heat shields


For about 9 months the thermal heat shields have been a major problem and the main cause of delays

- Welding problem on the LN₂ cooling lines
- Poor QC at factory

An effective technical solution has been found early in 2004, and agreed with all the partners involved (factory, INFN, and ATLAS)

The LN₂ cooling lines for the remaining coils will be prepared at CERN

Coil fully equipped with heat shields



MLI and cryostating

After the heat shields, the coils are wrapped with multi-layer insulation foils (MLI) and finally put into the cryostats

MLI wrapping is proceeding well, two coils are finished, and two more are worked on currently


However serious non-conformities have been found on welds of the cryostat vessels when preparing the final cryostat welding step \rightarrow repairs are needed which are now ongoing



Today : End Cap Toroid Cold Mass assembly




Cold mass vertical assembly





A manipulation test with an iron structure simulating the coil dimensions was made end of May 2004





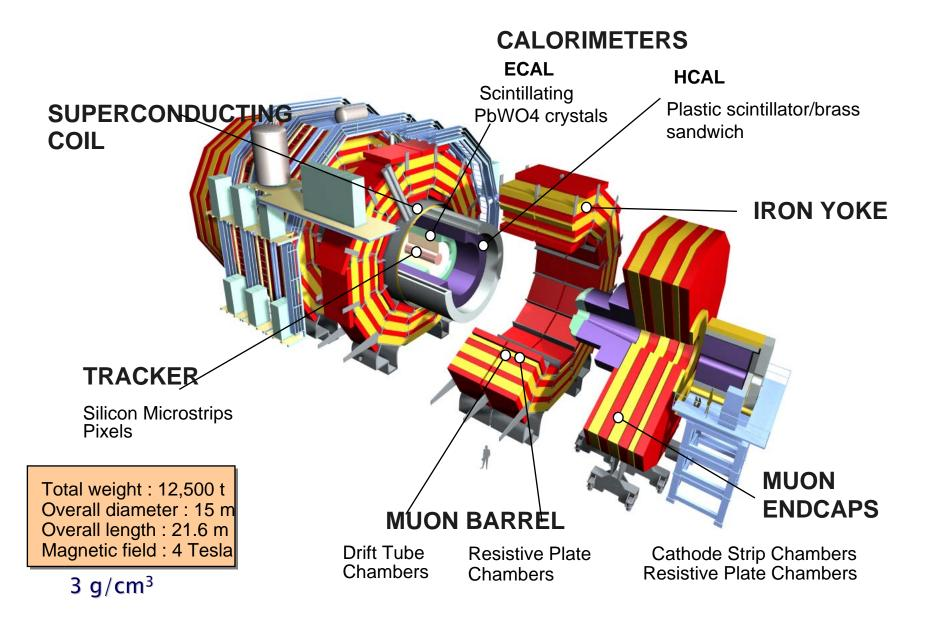


Good progress: coil; civil engineering; contract for 'heavy lifting operation'; production; data challenge

Thick sensors for tracker: ST & HPK

Crystals

The CMS Detector





Civ Eng: SX5 and pit-head cover



Pithead cover complete.

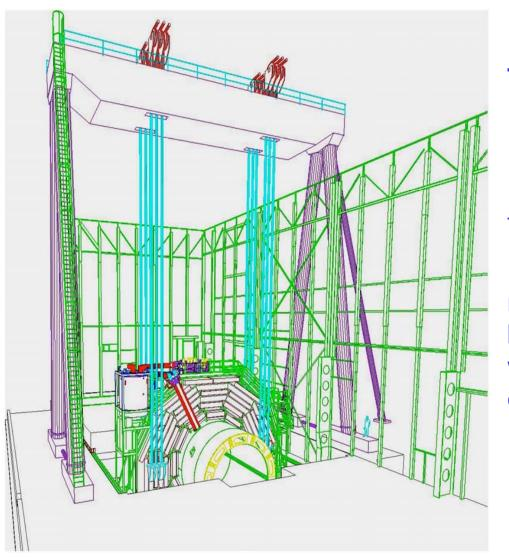
First 'closing' test in July.

SX5 Jura wall removal this summer to extend SX5 over the pithead.

Vienna LHC Workshop



Heavy Lifting Operation




Tender Opened Recently Well within cost.


Cost of the gantry for notified idle periods is likely to be less than foreseen.

Gives added flexibility: allows minus-end installation/testing to be completed on the surface, whilst critical path activities continue underground

CMS



CMS CALORIMETER



Barrel supermodule (1700 crystals)





• An agreement (BTCP-ISTC-CERN) reached and signed before Easter for an interim period of **6 months (April-Sept 04)**

- -6000 crystals to be delivered
- -BTCP restarted 13th April after a stop of ~ 2months
- -All ovens (152) are in operation
- -900 crystals delivered in May. 1000 expected in June in 2 batches of 500.
- -BTCP agrees to production rate of 1200/month by Oct. 04 (1-in-1)
- Set up an oversight board. Evaluating unit Cost

• Next Period : 9 months (Oct 04 – June 05)

-Scionix: = 7800 crystals (Firm). This will bring Scionix contract to the end by July 2005 (total 26K crystals delivered)

–ISTC : 800 (firm) + 1500 t.b.confirmed by end-July 2004. This will bring the ISTC project #1718 to an end with [7500 to 9000] crystals delivered (instead of 30K)



Rest of the Production

New contracts will have to be negotiated for the rest of the production (~21K Barrel crystals + ~15K Endcaps). Tender is being prepared. Aim is to send tender in beg-July, to get answers by mid-August.

 Schedule aim: last EB Xtal by Q2 2006 and last EE Xtal by Q2-2007, (CMS V34).

-This requires production of EB and EE crystals in parallel in at least two production lines

Progress with Other Suppliers

SIC - 50 EE crystals received in Feb, 30 more received in May :

- Good transmission and overall radiation hardness. Evidence of some nonuniformity close to extremities + some (known) absorption linked to reemission in the red for large dose-rate irradiation.
- Several SIC crystals are being irradiated in the H4 test beam.
- **Apatity** 7 EE-size crystals received in May
 - -Transmission and light yield very similar to BTCP (same growing technology)

-However radiation hardness slightly outside specifications (probably need to alter doping)





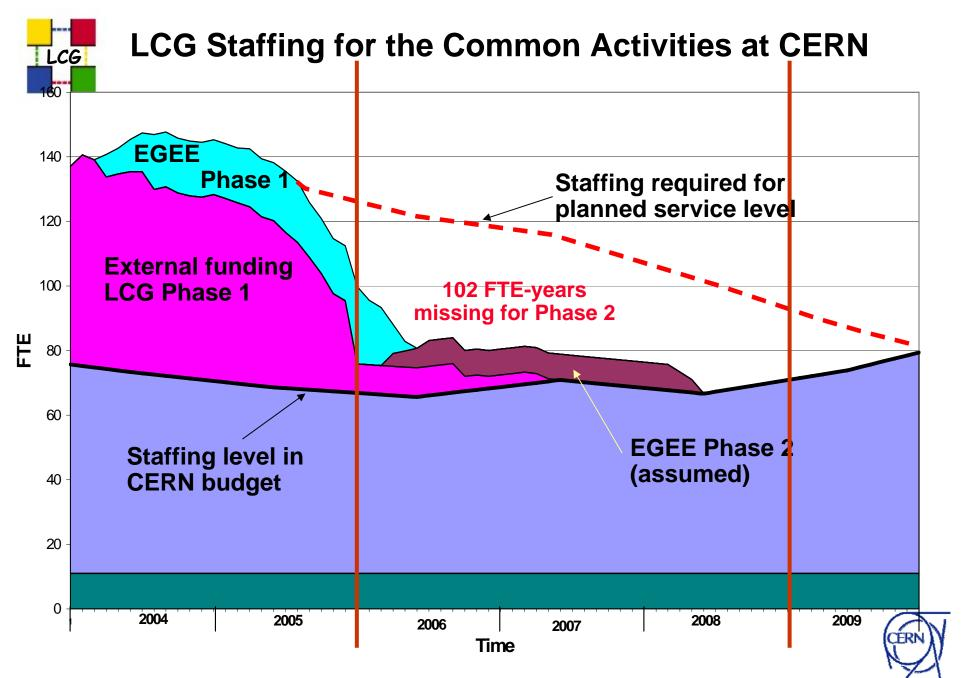
The LHC Computing GRID is being realized, step by step, as the computing infrastructure of the LHC era

Good technical progress

Additional resources needed for the period 06/07/08

Forthcoming 'rapid' LHCC review of requirements, so that reviewed numbers can be used by the centers in their medium term budget discussions with their funding agencies. MoU.

Vienna LHC Workshop



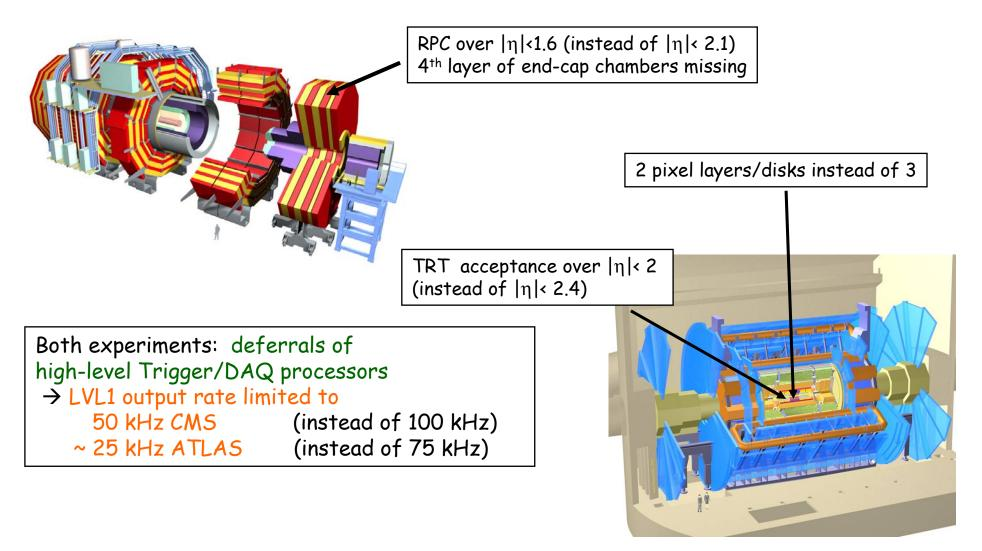


(Initial) Physics

depends on initial detectors, initial luminosity, debugging of machine and detectors...

Vienna LHC Workshop

Jos Engelen, July 13, 2004



Impact on physics visible but acceptable

Main loss : B-physics strongly reduced (single μ threshold p_T > 14-20 GeV)

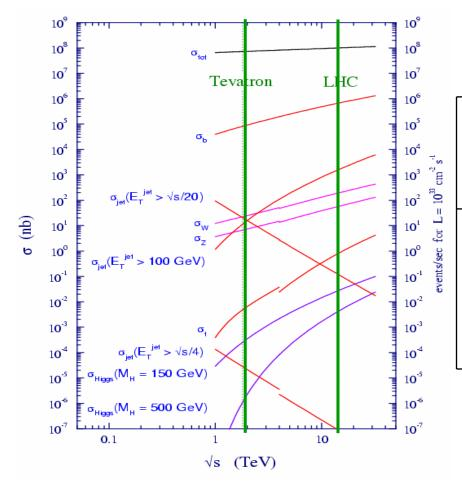
Which physics the first year(s)?

Expected event rates at production in ATLAS or CMS at L = 10^{33} cm⁻² s⁻¹

Process	Events/s	Events for 10 fb ⁻¹	<u>Total</u> statistics <u>collected</u> at previous machines by 2007
$W \rightarrow ev$ Z $\rightarrow ee$	15 1.5	10 ⁸ 10 ⁷	10 ⁴ LEP / 10 ⁷ Tevatron 10 ⁷ LEP
$t\overline{t}$ $b\overline{b}$	1 10 ⁶	10 ⁷ 10 ¹² - 10 ¹³	10 ⁴ Tevatron 10 ⁹ Belle/BaBar ?
H m=130 GeV	0.02	10 ⁵	?
$\widetilde{g}\widetilde{g}$ m= 1 TeV Black holes m > 3 TeV	0.001 0.0001	10 ⁴ 10 ³	
(M _D =3 TeV, n=4)			

Already in first year, <u>large statistics</u> expected from:

- -- known SM processes \rightarrow understand detector and physics at \sqrt{s} = 14 TeV
- -- several New Physics scenarios



<u>Implications for light Higgs</u> (assuming the <u>same</u> luminosity/detector/analysis)

	qq→ WH → ℓv bb qq→ ZH → $\ell \ell$ bb m _H =120 GeV	gg→ H→ WW → ℓv ℓv m _H =160 GeV
S(14)/S(2)	≈ 5*	≈ 30
B(14)/B(2)	≈ 25	≈ 6
S/B(14)/S/B(2)	≈ 0.2	≈ 3
S/√B(14)/ S/√B(2)	≈ 1	≈ 7

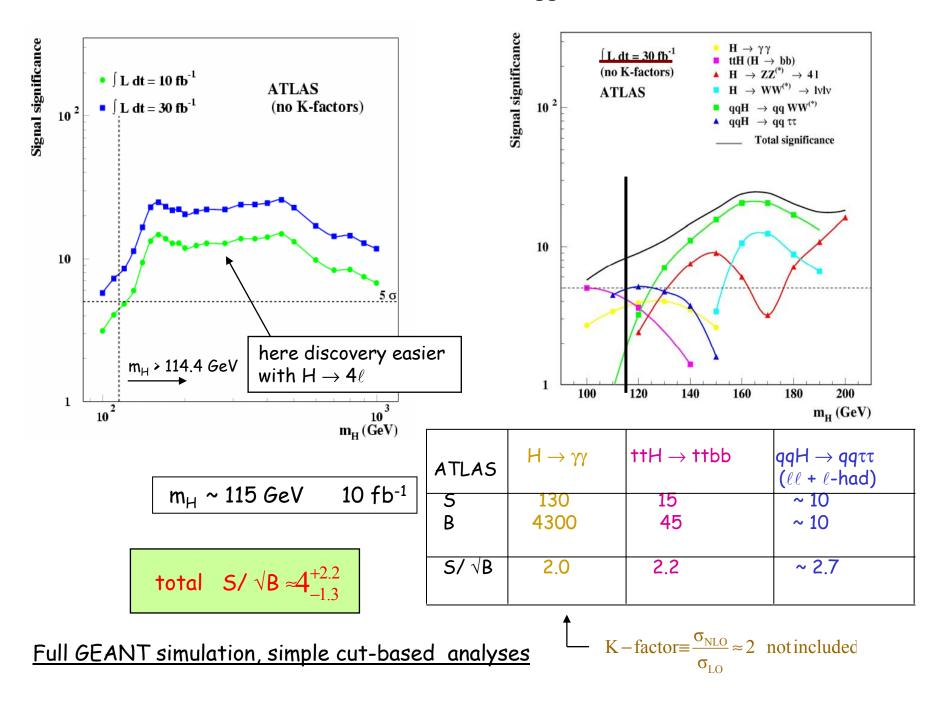
*Acceptance ~ 2 times larger at Tevatron (physics is more central, less initial-state g radiation)

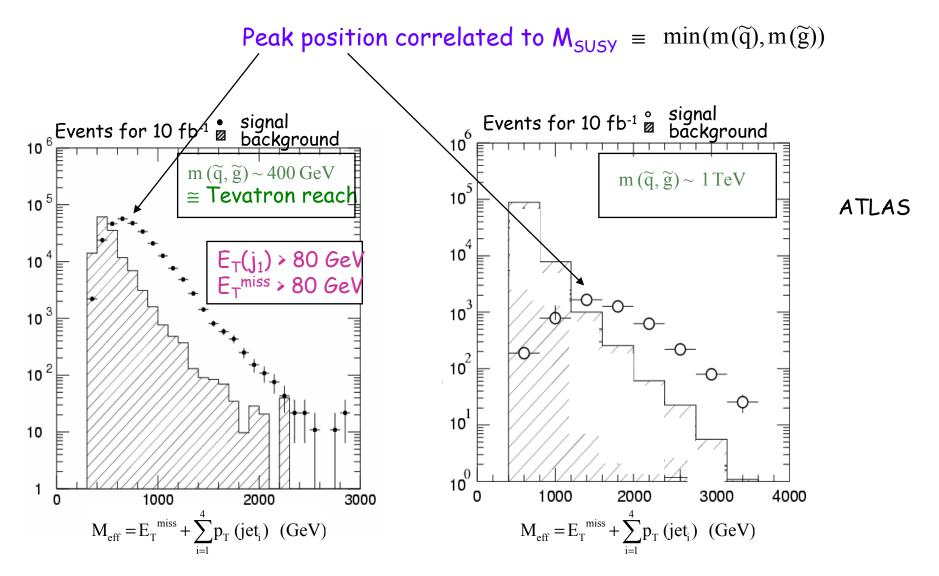
EW cross-sections (e.g. $qq \rightarrow W, Z, WH$) : LHC/Tevatron ~ 10

QCD cross-sections (e.g. tt, $gg \rightarrow H$): LHC/Tevatron ≥ 100 (because of gluon PDF) \rightarrow cf HERA results (not only SF; HERA-LHC workshop)

 $\Rightarrow e/jet \sim 10^{-3} \quad \sqrt{s} = 2 \text{ TeV} \\ e/jet \sim 10^{-5} \quad \sqrt{s} = 14 \text{ TeV} \\ p_T > 20 \text{ GeV}$

Standard Model Higgs

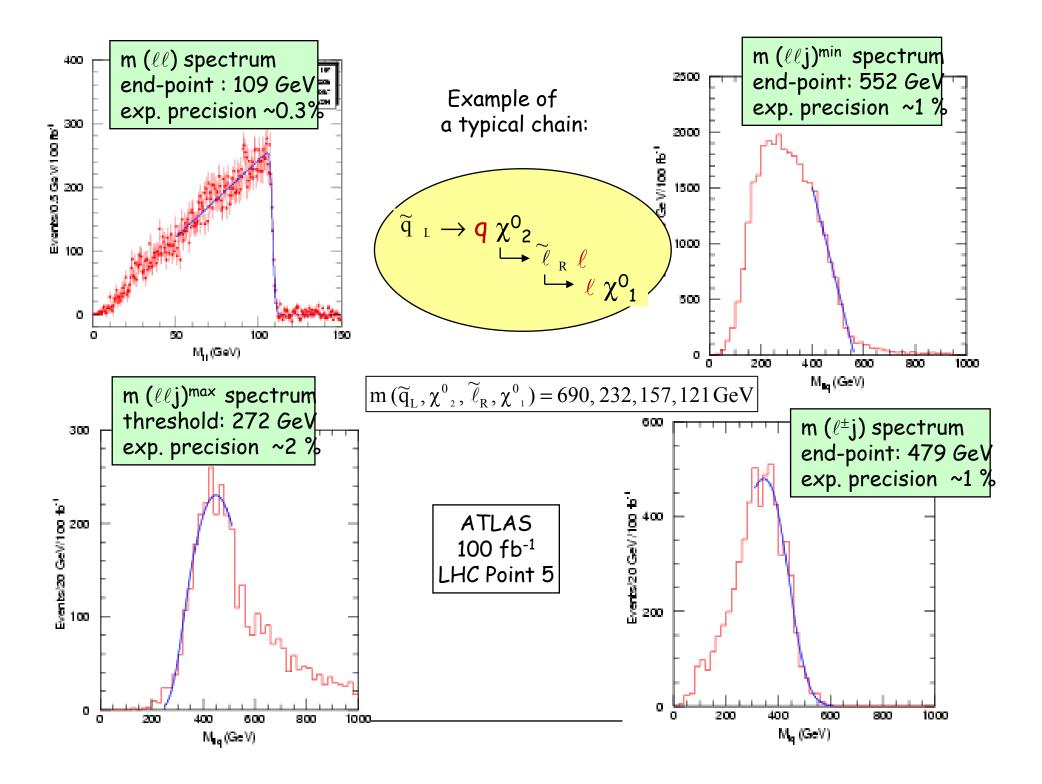




From M_{eff} peak, first/fast measurement of SUSY mass scale to $\approx 20\%$ (10 fb⁻¹, mSUGRA)

Detector/performance requirements:

- -- calorimeter coverage and hermeticity for $|\eta| < 5$
- -- calorimeter energy scale calibration to ~5%
- -- "low" Jet+E_T^{miss} trigger thresholds for low masses at overlap with Tevatron region (~400 Ge





The following strategic orientations are proposed for CERN activities in 2004-2010:

- 1. to keep the utmost priority for the completion of the LHC project, and strive for a start of operations in the summer of 2007 = machine / detectors / LCG
 - 2. to fulfil commitments previously made by CERN: CNGS, EGEE
 - 3. after an in-depth risk analysis review, to mitigate the consequences of failure of old equipment that is necessary for reliable LHC operation.



- 4. in line with the new policy by the European Commission for structuring the European Research Area, by promoting the coordination of laboratories in matters of R&D and new infrastructure (FP6 – CARE programme), to launch in the period 2004-2006 different studies in cooperation with other laboratories.



Their primary goal would be:

- to develop detailed technical solutions for a future LHC luminosity upgrade to be commissioned around 2012-2015.
 - Definition of the Linac4 (160 MeV-H-), in relation with the European Programme for a High Intensity Pulsed Proton Injector (HIPPI)
 - Definition of modifications to the magnets in the interaction regions at two crossing points of the LHC beams, linked with the European programme Next European Dipole (NED), aiming at 15 Tesla
 - Definition of new trackers for the upgrade of the ATLAS and CMS detectors, to withstand a factor 10 higher luminosity.



- to contribute, as far as possible, in collaboration with other European laboratories, to solving design issues that are generic to e⁺e⁻ linear colliders and not specific to any particular design – EUROTEV.
- to keep in touch with other design studies launched in Europe, of Eurisol and SIS 100.

Another goal would be:

 to define possible new fixed-target experiments, highly praised at another "Cogne" meeting in September 2004.



- 5. to decide in 2006 on the possible planning and the start of implementation of the Linac 4 and/or any proposed R&D or experiment, depending on the funds available or expected at that time.
- 6. to accelerate the tests of feasibility of the CLIC concept, in order to arrive by 2010 at a firm conclusion on its possible use in an e+e- linear collider above I TeV. For this to be possible, cooperation with other European (and non European) laboratories would be needed, with exceptional resources to be committed in 2004 and 2005 (contributions "a la carte" from Member States).



7. in 2009-2010, to review and redefine the strategy for CERN activities in the next decade 2011-2020 in the light of the first results from LHC and of progress and results from the previous actions. The possible choices are presently quite open. The future role of CERN will depend on these choices and their effective funding.



Conclusions

The LHC project is the most challenging endeavor in high energy physics of this time

It is well underway

It is our first priority to provide and record first collisions in the summer of 2007