

Server Gerontology in the LHCb experiment

M.DAOUDI on behalf of LHCb SysAdmins Team


M.DAOUDI - CERN, EP department

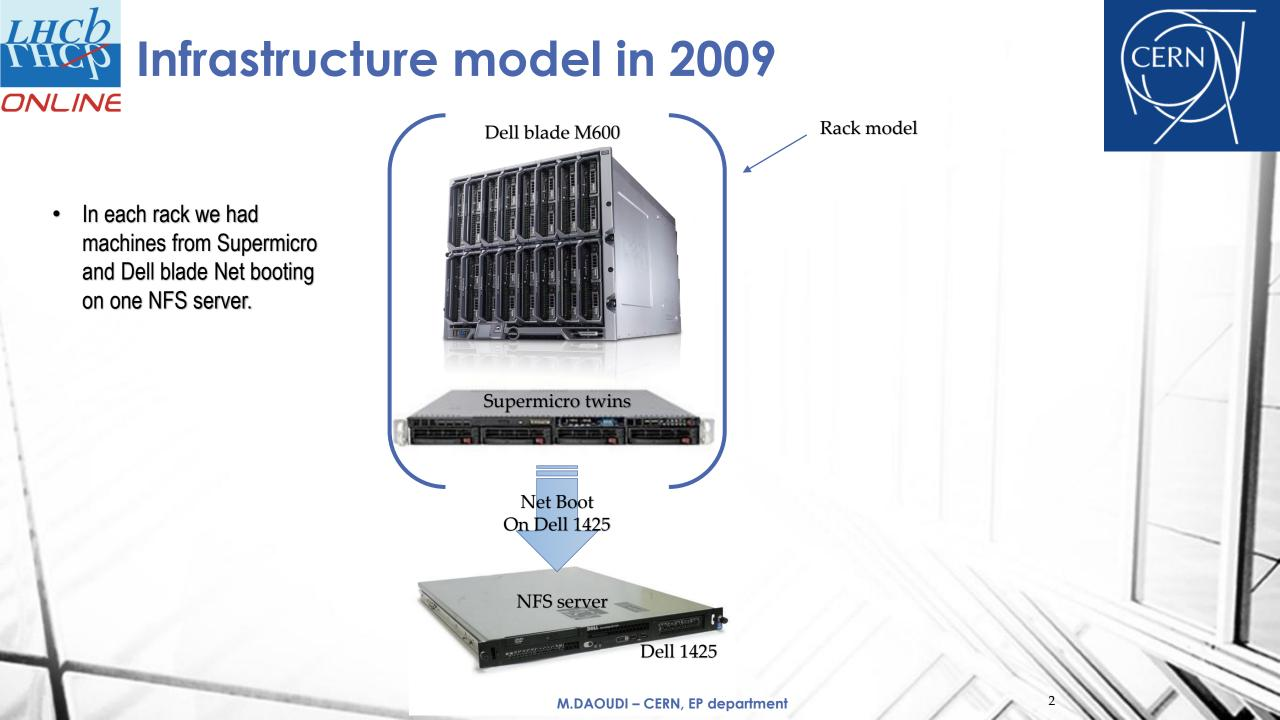
CERN



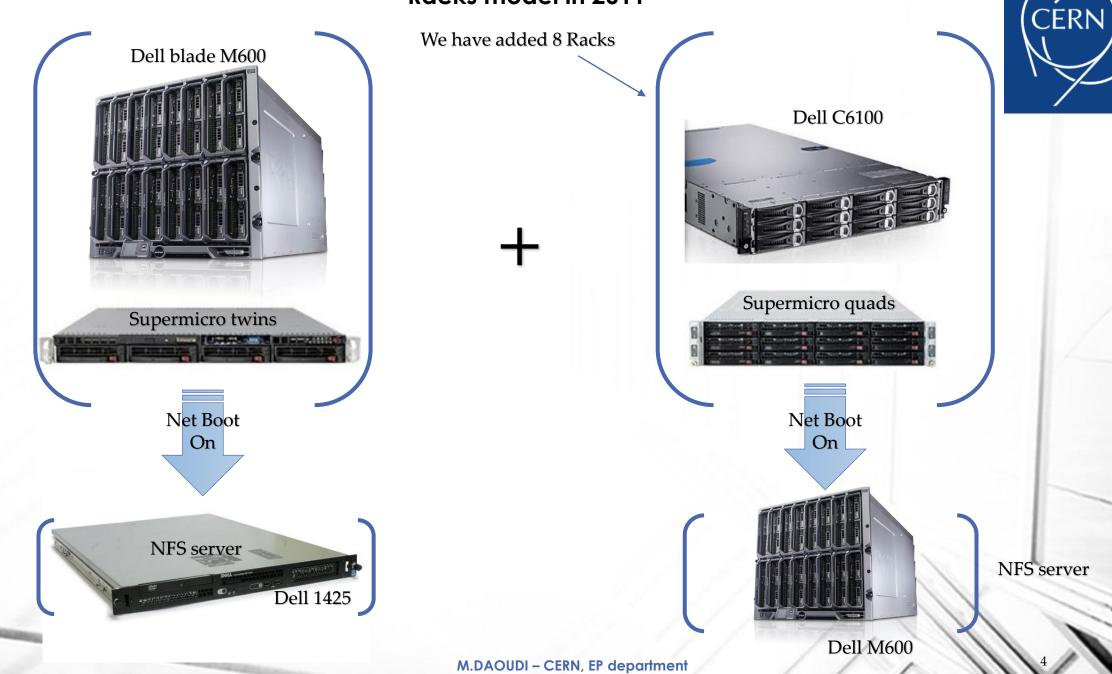
What we have and what are the numbers.

- Most of the machines in the infrastructure are Dell, E4, Supermicro and Megware.
- 102 Supermicro Twins (February 2008): Farm nodes.
- 40 Dell 1950 (May 2008) : Control nodes.
- 300 Dell blade M600 **(December 2008)** : NFS servers.
- 520 Dell C6100 (October 2010): Farm nodes.
- 100 Quads Supermicro (December 2010) : Farm nodes.
- 108 E4 Asus (April 2012): Farm nodes.
- 800 Megware (Mars 2015) : Farm nodes.

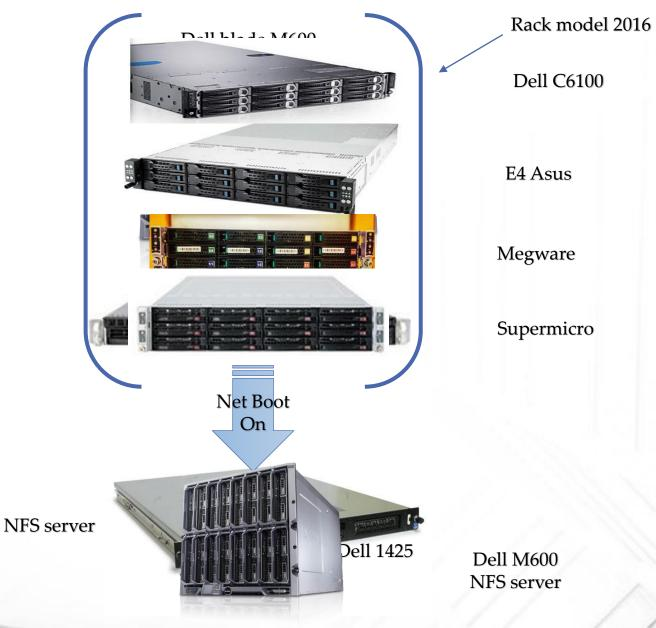




Racks model in 2011











- Since the beginning the Net boot was used in our infrastructure
- In 2011 the need of more storage capacity pushed us to use the local Sata connectivity of the worker nodes (rootfs is still on NFS).
 - I/O load is very low (2 streams (1 read/ 1 write) of about 10 MB/s only))
- We have added 2000 desktop (cost!) disks to the farm servers which permit us to continue using the same material.







CÉRN





Recycling

CERN







How to deal with the old hardware ?

 One of the oldest server we still have in production in our infrastructure is the DELL 1950

PCIe Training Error: integrated RAID









10









11



Network card

 Buying some Network cards from alternative/broker suppliers (Ebay) and spending couple of hour to change them.



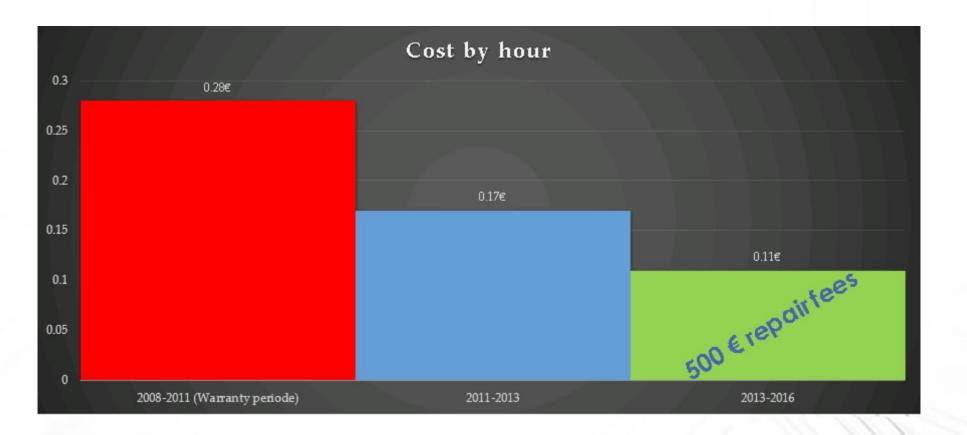




Dell 1950



13



M.DAOUDI - LHCb Experiment - CERN



Conclusion

- The way of managing the old hardware can have an important impact on the budget of any organization.
- Spending time on issues analysis can increase life cycle of hardware.
- The more difficult it's to find the right balance between the manpower and the budget.

