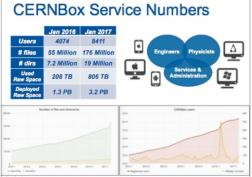
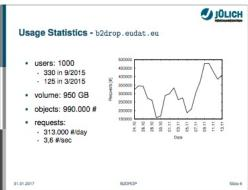
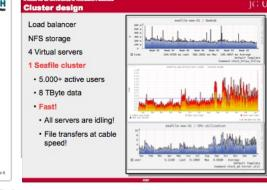


Summary of site report session – Tue. Jan. 31st

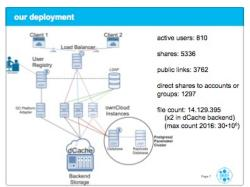













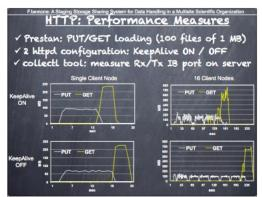












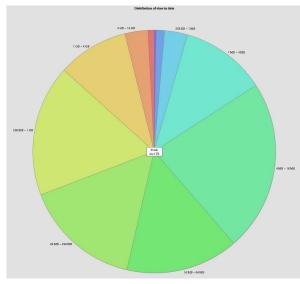


Summary of site report session – Tue. Jan. 31st

- Numbers shown within the site reports may be worth to be reported on a "dashboard".
- If wanted ETH will take the lead for a common dashboard and propose a template to collect data and generate a reporting tool

Bottlenecks being reported from sites could probably be mapped to

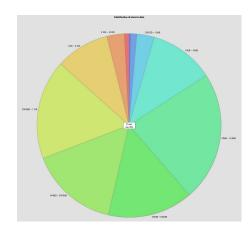
reported numbers -> developers can focus on





Summary of site report session – Tue. Jan. 1st

First proposal – to be discussed



University - Institution	user related numbers	storage related numbers	software related information	transfer & load related information	file types
	# of active accounts	Used TBs	Installed sync & share sw and release	GET / PUT related to unique IPs in a given (e.g.15s) time window -> sync info	# of different mime types stored
	# of different users per day/week/month	user quota			modification rates of files – details tbd
	# of files, dirs / average # of files, dirs per user	Data transfer rates on different time levels / windows			
	# of shared files	Growth rate			
	Geomap of users	Data in versions / trash			