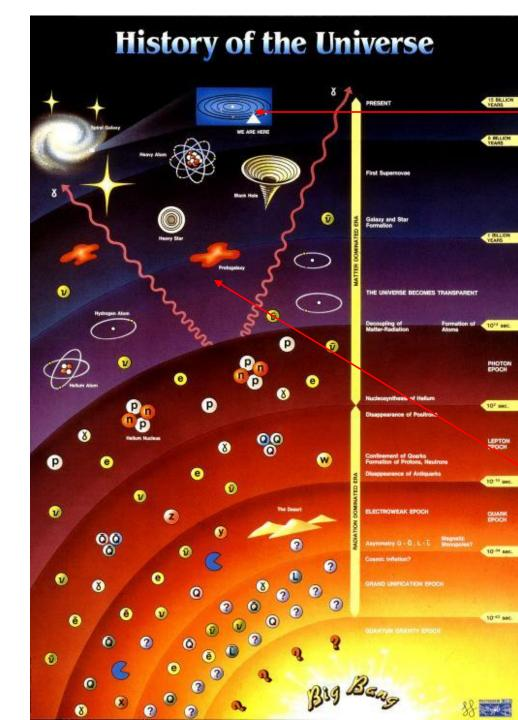

## **Tervetuloa CERNiin**


Helsinki, Jarvenpaa, Hyunkaa lukiot 5.10.2016





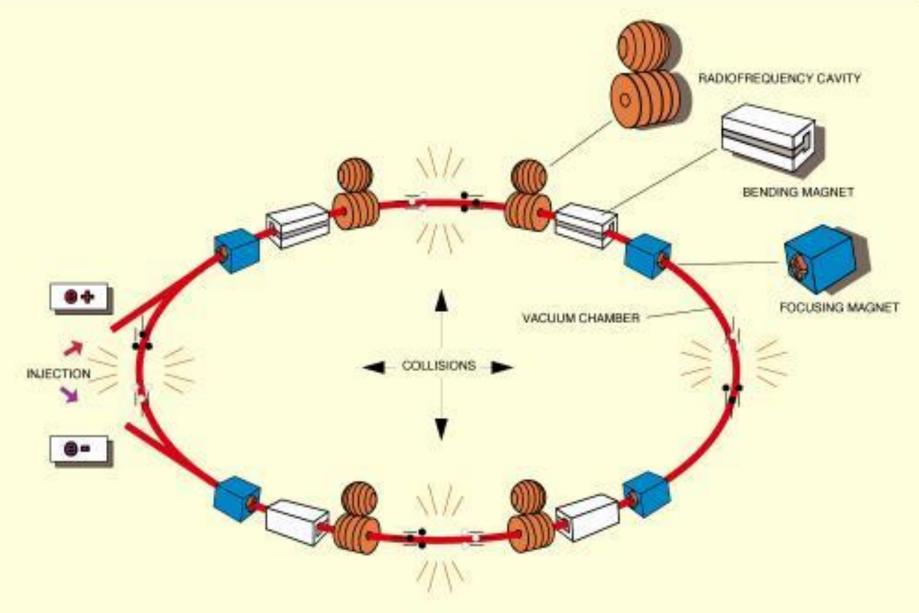




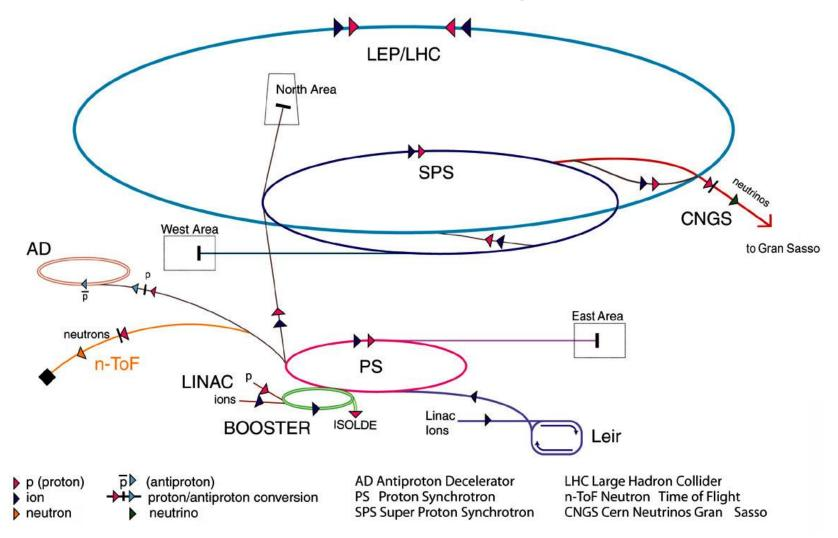



377 155 151	Big Bang	
Instruments	10-34 -	Observables
	- 10-30 -	
	10-26	
Accelerators	- 10-22 -	SUSY particle?
LHC	- 10-18 -	Higgs? Z/W (range of weak force)
	- 10-14 -	Proton (range of Nuclear force)
(Particle beams) Electron	- 10-10 -	Atom
Microscope Microscope	- 10 <sup>-6</sup> -	Virus Cell
	- 1m -	
Callek.	- 10 <sup>6</sup> -	Earth radius
Contraction of the second s	- 1010 -	Earth to Sun
Telescope	- <b>10</b> <sup>14</sup> -	
	- <b>10</b> <sup>18</sup> -	Sec. 1
	- 1022 -	Galaxies
Radio Telescope	- 10 <sup>26</sup> -	Radius of observable Universe
	-	Construction of the second

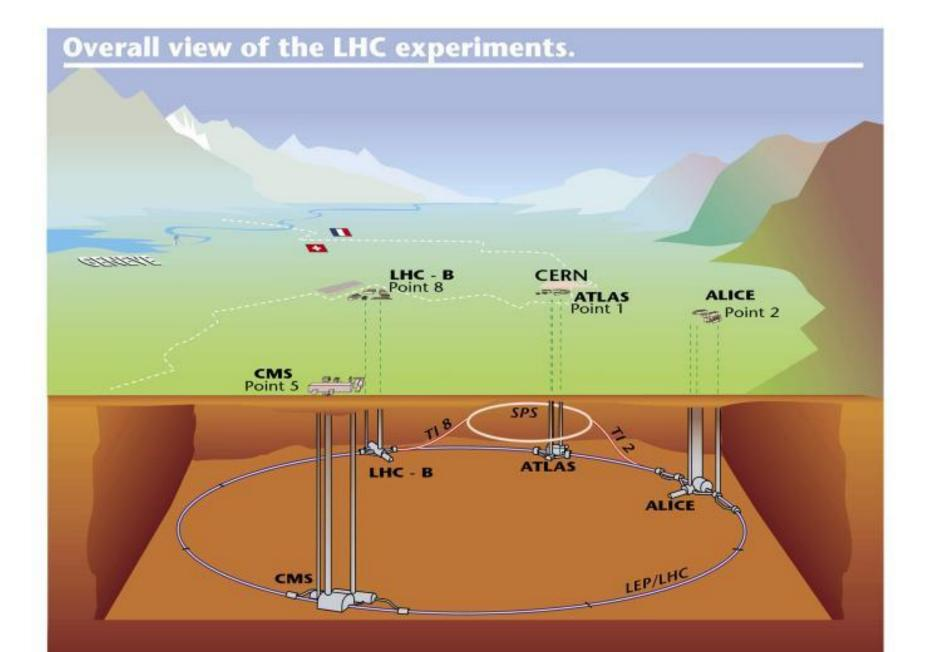
#### THE PRINCIPAL MACHINE COMPONENTS OF THE LEP ACCELERATOR.



Accelerator chain at CERN, a complex business

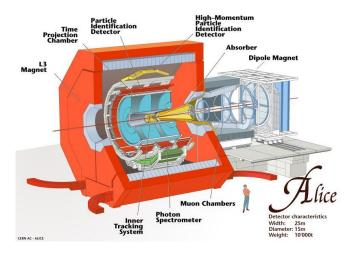


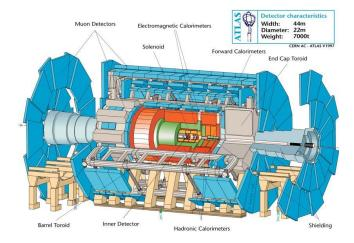


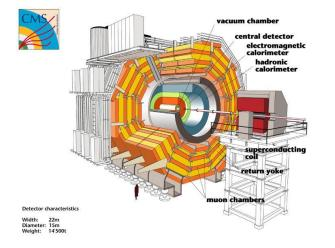


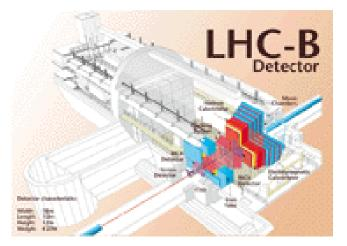
E540 - V10/09/97


# LHC Experiments

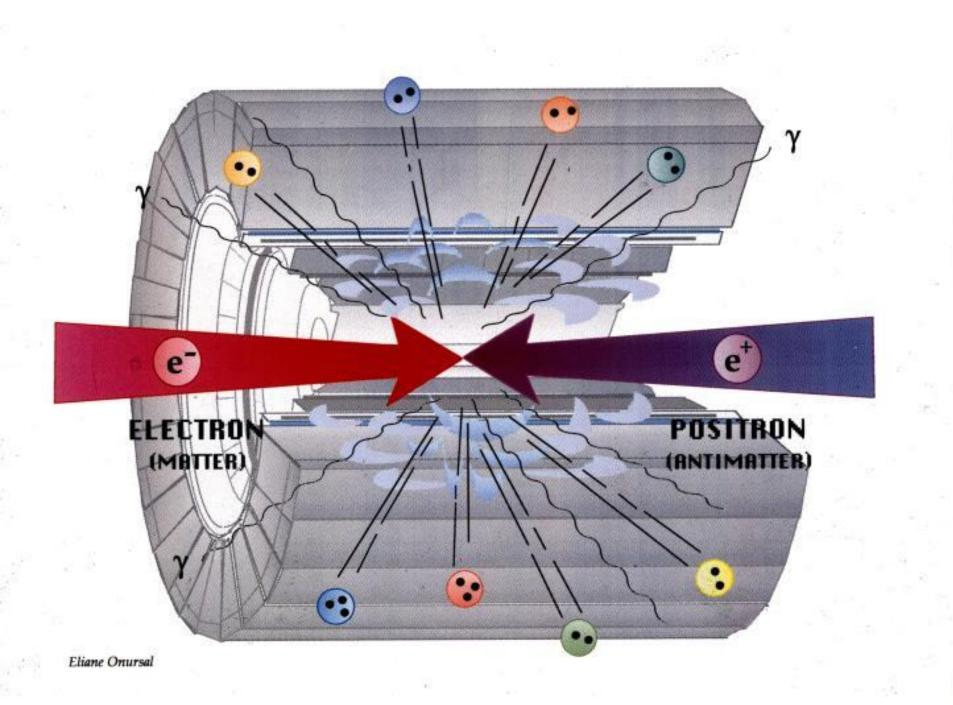


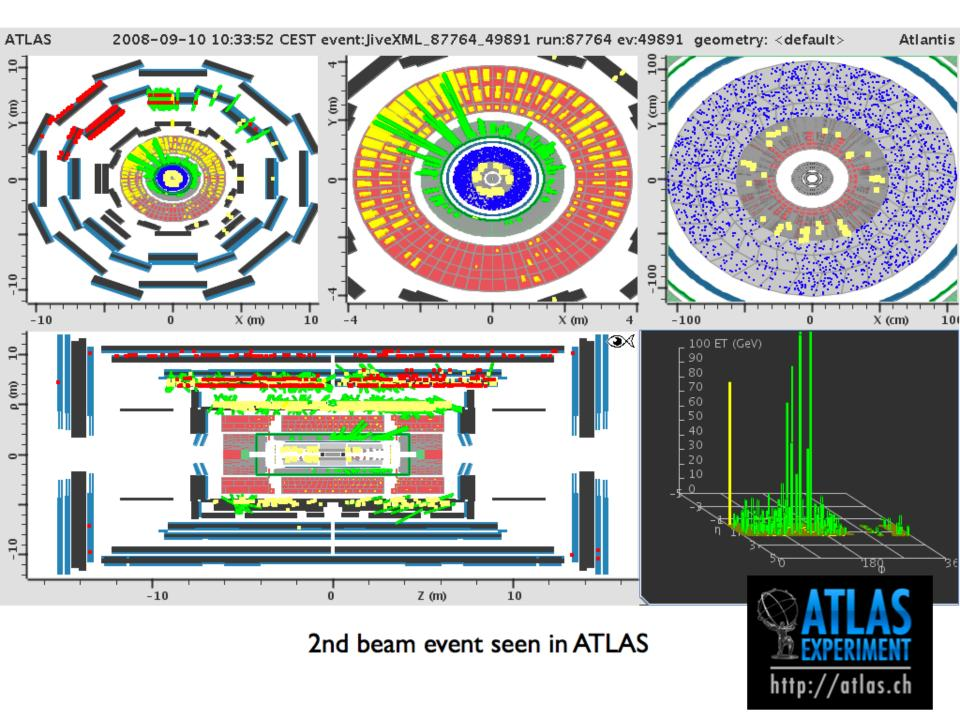

















### Building CMS


















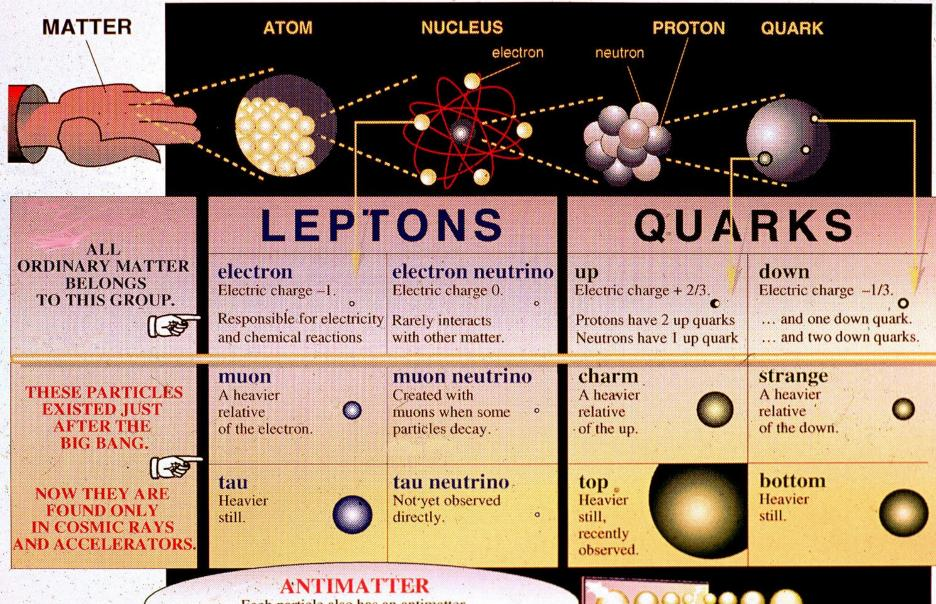












Each particle also has an antimatter counterpart ... sort of a mirror image.

#### Mass Ratios of Elementary Particles (MeV)


	Lepton	Neutrino	Quark 1	Quark 2
1st Family	0.5	0	3	6
2nd Family	106	0	1300	100
3rd Family	1800	0	175000	4500


	Lepton	Neutrino	Quark 1	Quark 2
1st Family	1	0	1	1
2nd Family	212	0	433	17
3rd Family	3600	0	58333	750

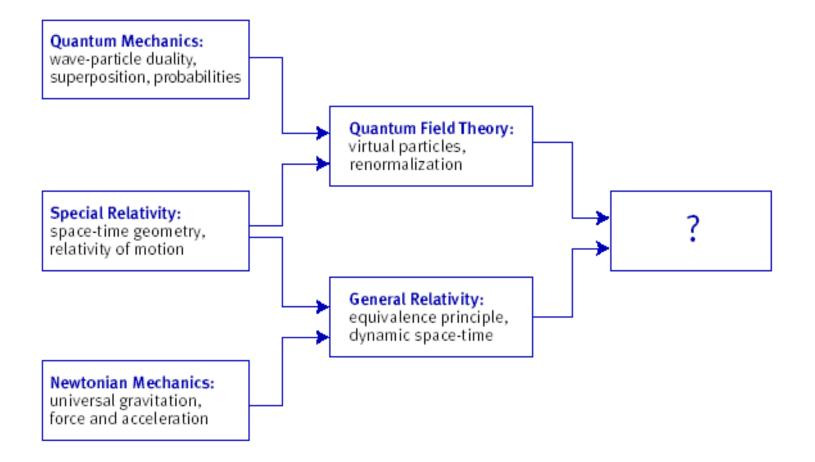
_	Lepton	Q1/Q2	L/(Q1/Q2)
1st Family	1	1	1
2nd Family	212	26	8
3rd Family	3600	78	<b>46</b>

### **Basic Forces and their Carriers**

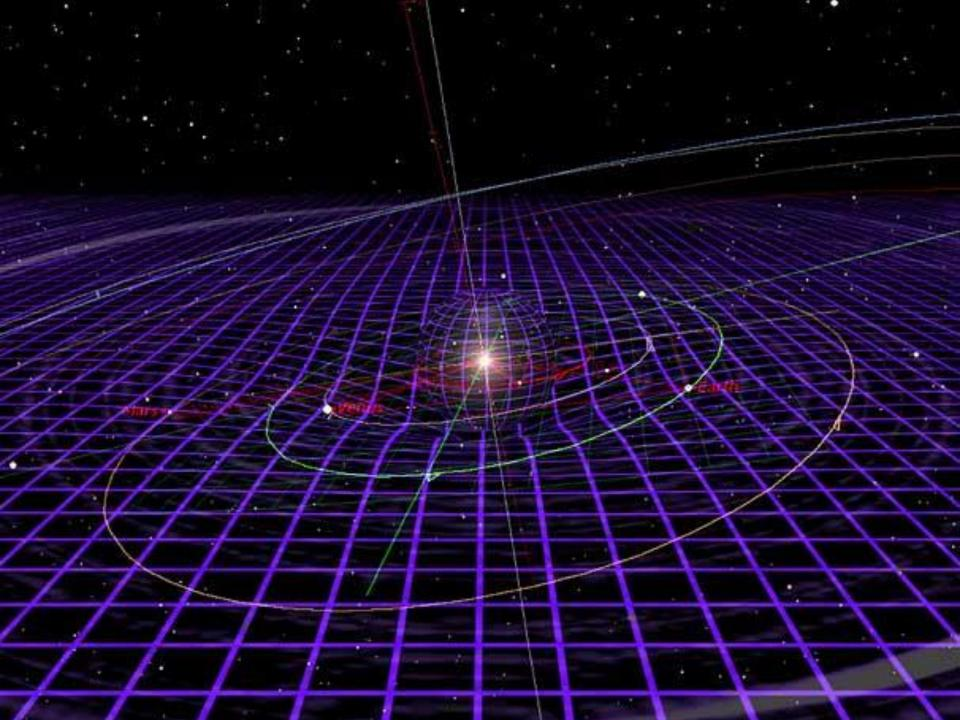
	Strong Force:	Gluon
5	Electro-Magnetic Force:	Photon
2008/06/28 1412	Weak Force:	Bosons (W, Z)
	Gravitation: Falling apples, orbiting Moon	Graviton
	Relative strength ~ $(1/10^{38})$	No mass (?)


















Copyright 1997 Scientific American, Inc.

Bringing Schrödinger's Cat to Life









#### SEEING INTERFERENCE

- Wrap the tinfoil around the business end of the laser and put a pinhole in it to let through some of the light beam.
- Set up the laser so it shines on the screen from at least six feet away. It should produce a circular spot of light on the screen.
- Position the wire vertically and centered in the light.
  WHAT HAPPENS: As shown, you should see an interference pattern consisting of a row of fringes (bright and dark bands). The interference pattern arises because light passing on the left of the

wire is combining, or "interfering," with light passing on the righthand side. If you hold a piece of paper just after the wire, you will see a lobe of light on each side of the shadow of the wire. The lobes expand and largely overlap by the time they reach the screen. For each individual photon arriving at the screen in the overlap region, it is impossible to tell whether it went on the left or the right side of the wire, and the combination of the two ways it went causes the fringes. Although you are looking at trillions of photons, each of them is interfering only with itself.





INTERFERENCE seen is captured in this photograph. The size and other features of the patterns depicted in the diagrams are exaggerated.

#### LABELING THE PATH


- Take two polarizers and rotate one of them so that their axes are perpendicular; you have done this correctly if when you overlap the film temporarily, no light goes through the overlap region.
- Tape them together side by side with no gap or overlap. Do the taping along the top and bottom so the tape will not block the light. We will call this the path labeler.

Path labeler

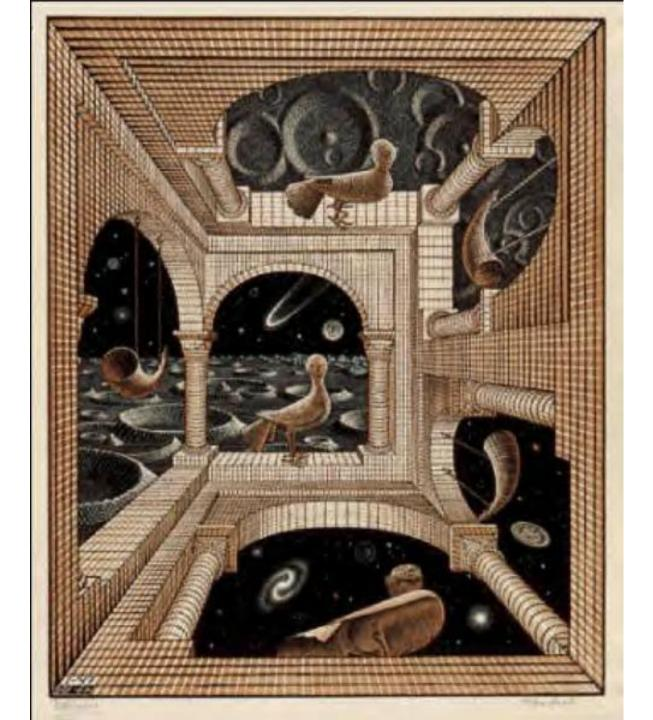
- Position the labeler in the beam so that its join is right behind the wire. Attaching the wire to the labeler might be easiest. Wire and labeler will not be moving for the rest of the experiment. We will say that the left-hand polarizer produces vertically polarized light (V), and the right-hand one horizontally polarized (H). It does not matter if we have these labels reversed.
- WHAT HAPPENS: Even though the light is again passing on both sides of the wire, the fringes should be gone. If a photon reaches the screen by passing to the left of the wire, it arrives V-polarized; if to the right of the wire, H-polarized. Thus, the labeler has made available the information about which way each photon went, which prevents the interference.

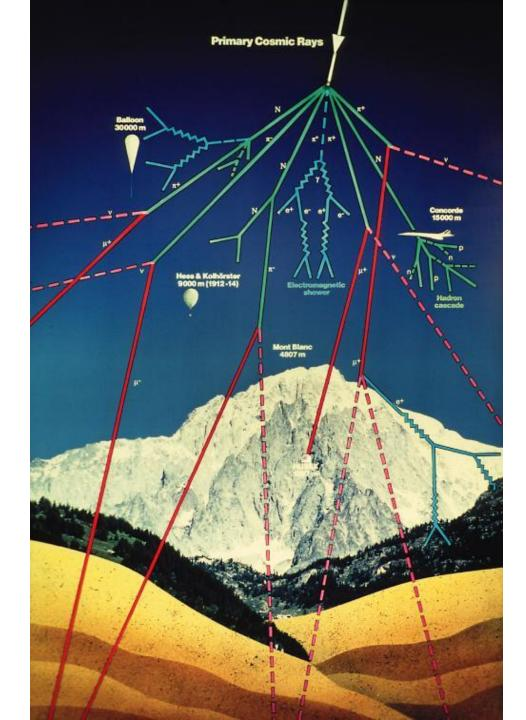


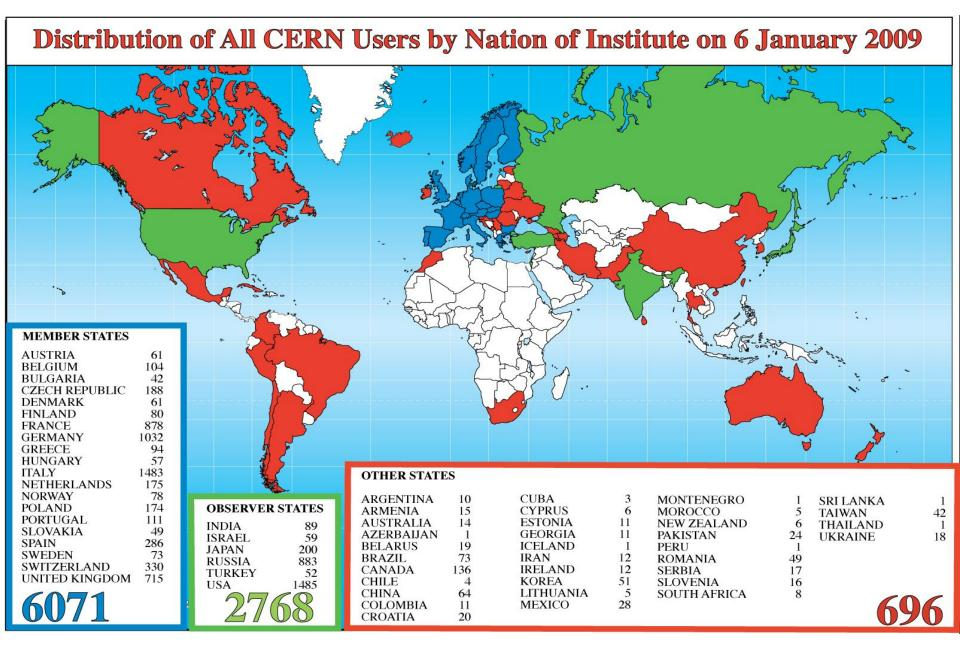













# CERN

## **European Organization for Nuclear Research**

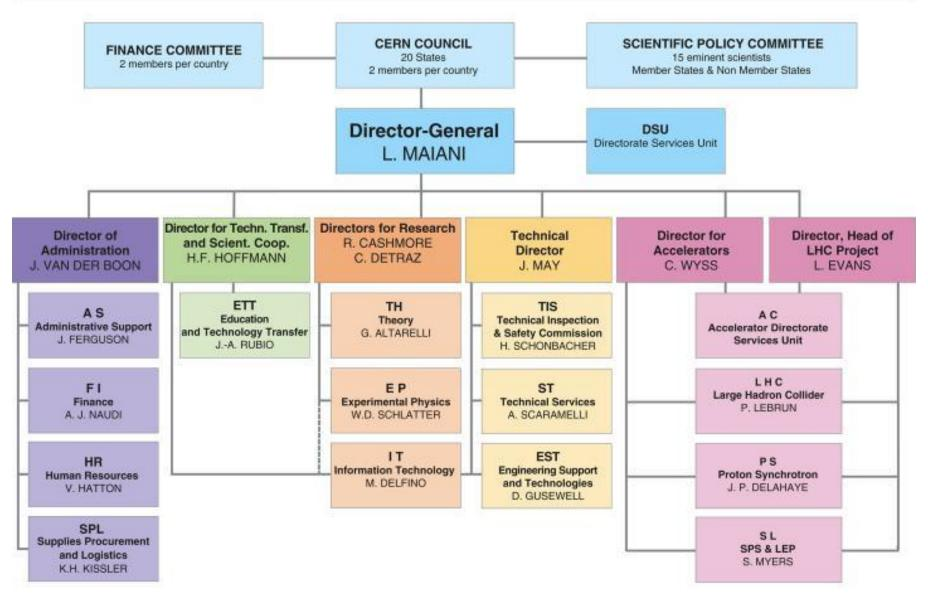
- Founded in 1954 by 12 countries
- Now: 22 member states, 5 + 2 observers (jp, ru, tr, us, EU, Unesco)
- More than 7000 users from all over the world
- ~1000 Meur / Year budget





2007: The 20 member states

### **CERN ORGANISATIONAL CHART 07/2001**



CERN ACIDI/MM. (6532\_ V07)2001



### DID YOU KNOW YOUR TELEVISION SET IS AN ACCELERATOR ?

