Measurements of Beauty and Charmonium Production with the ATLAS Detector

Aidan Grummer

on behalf of the ATLAS Collaboration

University of New Mexico



Pheno2017 Symposium May 9, 2017 University of Pittsburgh



Recent Heavy Flavor Production Results

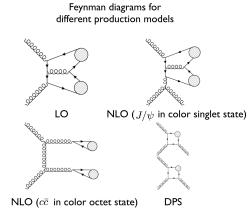
- Measurement of the prompt J/ψ pair production cross-section, and measurements of the differential cross section in several kinematic variables ¹
- Measurement of prompt and non-prompt $\psi(2S) \rightarrow J/\psi \pi^+\pi^-$ and $X(3872) \rightarrow J/\psi \pi^+\pi^-$ production ²
- Both measurements are made using $\sqrt{s} = 8$ TeV, corresponding to an integrated luminosity of 11.4 fb⁻¹

¹ATLAS Collaboration, Eur. Phys. J. C (2017) 77: 76, arxiv:1612.02950v2

²ATLAS Collaboration, JHEP 1701 (2017) 117, arxiv:1610.09303v1

Motivation for Studying the Prompt J/ψ Pair Production

- Opportunity to test our understanding of non-perturbative QCD¹
- These events are also sensitive to next-to-leading-order (NLO) and higher-order perturbative QCD
- Opportunity to study and compare di- J/ψ production from single parton scattering (SPS) and double parton scattering (DPS)



¹L. P. Sun, H. Han and K. T. Chao, Phys. Rev. D 94 (2016) 074033, arXiv: 1404.4042

Production of Prompt di- J/ψ Mesons

 A differential cross section measurement is made, assuming unpolarized J/ψ production, where each J/ψ is required to have a transverse momentum p_T > 8.5 GeV and rapidity |y| < 2.1¹, using the equation for signal extraction:

$$\frac{\Delta \sigma_i (pp \to J/\psi J/\psi + X)}{\Delta x} = \frac{N_{sig}^i}{A_i \times \epsilon_i \times BF(J/\psi \to \mu^+ \mu^-)^2 \times \Delta x \times \mathcal{L}}$$

• where x is the kinematic variable $(p_T, \text{mass, rapidity,} azimuthal angle), i is the differential cross-section bin of size <math>\Delta x, A_i$ is the kinematic acceptance correction, ϵ_i is the efficiency, and \mathcal{L} is the total integrated luminosity

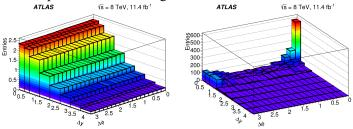
¹Further event selection criteria in backup slides

Production of Prompt di- J/ψ Mesons

- The fraction of prompt pair events due to DPS is determined by studying kinematic correlations
- The total and DPS scattering cross-sections are compared with predictions
- The effective cross-section of DPS, which is related to the spatial separation between partons inside the proton, is measured

A Data-Driven Model for Extracting the DPS Fraction

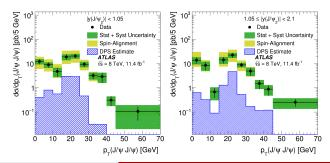
- The fraction of DPS events, f_{DPS} , is determined by fitting DPS (left figure) and SPS (right figure) templates to the data
- The difference of rapidities, Δy , of the two J/ψ mesons versus the difference in the azimuthal angle, $\Delta \phi$, is shown here
- The DPS sample is simulated by combining two independently produced J/ψ mesons
- The template for the SPS component is obtained by subtracting the DPS template from the background-subtracted data



A. Grummer

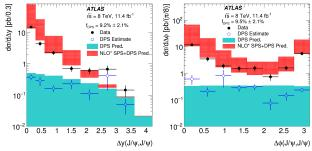
Cross Section of di- J/ψ as a Function of $p_T(\text{di-}J/\psi)$

- Prompt-prompt di- J/ψ and DPS cross sections are shown separately in the central and forward rapidity regions of the lower $p_T J/\psi$
- This measurement is also made for the lower $p_T J/\psi$ and the di- J/ψ invariant mass.
- Forward and away topology accounts for the two peaks (one near $0 p_T$ and one at higher p_T) seen in the figures



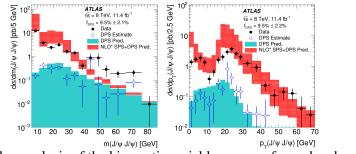
A. Grummer

- The total and DPS cross-sections are shown for the kinematic variables:
 - Difference in rapidity of the two J/ψ mesons (left)
 - Difference in azimuthal angle of the two J/ψ mesons (right)
- The shape of the leading-order (LO) DPS prediction is similar to the DPS estimate
- There is tension between the total data distribution and the SPS + DPS predictions¹ at large Δy



¹NLO* is the next to leading order color singlet non-relativistic QCD calculation without loops

- The total and DPS cross-sections are shown for the kinematic variables:
 - $J/\psi + J/\psi$ invariant mass (left)
 - $J/\psi + J/\psi p_T$ (right)
- The shape of the LO DPS prediction is similar to the DPS estimate
- There is tension between the total data distribution and the SPS + DPS predictions at large invariant mass and in the low- p_T region



• Further analysis of the kinematic variables was performed and can be found in the recently published ATLAS paper ¹

¹ATLAS Collaboration, Eur. Phys. J. C (2017) 77: 76, arxiv:1612.02950v2

A. Grummer

Effective Differential Cross Section

• Measurement of the effective differential cross-section of the DPS is made using:

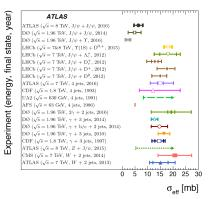
$$\sigma_{eff} = \frac{1}{2} \frac{\sigma_{J/\psi}^2}{\sigma_{DPS}^{J/\psi, J/\psi}} = \frac{1}{2} \frac{\sigma_{J/\psi}^2}{f_{DPS} \times \sigma_{J/\psi, J/\psi}}$$

- Where the prompt J/ψ differential cross-section is determined from Ref. [1], and f_{DPS} is determined through the data driven model described on slide 6
- The effective differential cross-section is measured to be: $\sigma_{eff}=6.3\pm1.6({\rm stat})\pm1.0({\rm syst})~{\rm mb}$

¹ATLAS Collaboration, Eur. Phys. J. C 76 (2016) 283, arXiv: 1512.03657

Comparison to Other Experiments

- The effective cross-section measured in this analysis is compared to measurements from other experiments
- The ATLAS and D0¹ analyses provide a hint that the effective cross-section from the prompt di- J/ψ final state could be lower than that measured for the other final states



¹D0 Collaboration, Phys. Rev. D 90 (2014) 111101, arXiv: 1406.2380

Measurement of $\psi(2S) \rightarrow J/\psi \pi^+\pi^-$ and $X(3872) \rightarrow J/\psi \pi^+\pi^-$ Production

- The hidden-charm state X(3872) was discovered by the Belle Collaboration¹ in 2003, and subsequently confirmed by CDF^2 , BaBar³, and D0⁴.
- It was the first observation of an unexpected charmonium state
- CDF determined that the only possible quantum numbers for X(3872) were $J^{PC} = 1^{++}$ and 2^{-+} and recently LHCb⁵ confirmed its quantum numbers to be 1^{++}
- Differential cross sections are presented for the prompt and non-prompt production of $\psi(2S)$ and X(3872)

¹Belle Collaboration, Phys. Rev. Lett. 91 (2003) 262001, arXiv:hep-ex/0309032

²CDF Collaboration, Phys. Rev. Lett. 93 (2004) 072001, arXiv:hep-ex/0312021

³BaBar Collaboration, Phys. Rev. D 71 (2005) 071103, arXiv:hep-ex/0406022

⁴D0 Collaboration, Phys. Rev. Lett. 93 (2004) 162002, arXiv:hep-ex/0405004

⁵LHCb Collaboration, Phys. Rev. D 92 (2015) 011102, arXiv:1504.06339

A. Grummer

Motivation for Studying $X(3872) \rightarrow J/\psi \pi^+\pi^-$ Production

- Interestingly, the X(3872) mass (3871 \pm 0.17) MeV is close to the $D^0\bar{D}^{*0}$ threshold
- CMS¹ performed a cross-section measurement of promptly produced X(3872) and showed the NRQCD prediction², assuming a $D^0 \overline{D}^{*0}$ molecule, to be too high
- A later interpretation³ of X(3872) as a mixed $\chi_{c1}(2P)$ - $D^0 \overline{D}^{*0}$ state was adopted in conjunction with the NLO NRQCD model, with the production being dominated by the $\chi_{c1}(2P)$ component, and showed good agreement with the CMS data

¹CMS Collaboration, JHEP 04 (2013) 154, arXiv:1302.3968

²P. Artoisenet and E. Braaten, Phys. Rev. D 81 (2010) 114018, arXiv:0911.2016

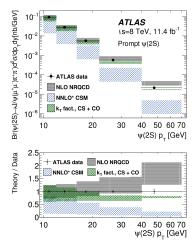
³C. Meng, H. Han and K.-T. Chao, arXiv:1304.6710

Event Selection

- Events in this analysis are triggered by a pair of muons fitted to a common vertex
- Oppositely charged muon candidates are reconstructed with the requirements $|\eta^{\mu}| < 2.3$ and $p_T^{\mu} > 4$ GeV and the dimuon system is required to fall within ± 120 MeV of the J/ψ mass (3096.916 \pm 0.011) MeV
- A four-track vertex fit of the two muon tracks and a pair of non-muon tracks is performed
- The two non-muon tracks are assigned pion masses, and are required to have opposite charges and satisfy the conditions $|\eta^{\pi}| < 2.4$ and $p_T^{\pi} > 0.6$ GeV
- The production cross-section is measured in five bins of $J/\psi \pi^+\pi^-$ transverse momentum

Cross Section of Prompt $\psi(2S)$

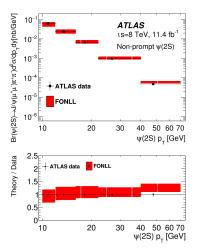
- The measured cross-section times branching fraction as a function of p_T for prompt $\psi(2S)$ is shown here
- Predictions made with NLO NRQCD describe the data well with overestimation at high p_T
- A k_T factorisation prediction¹ includes color octet contributions and color singlet production and underestimates the data at high p_T
- NNLO* color singlet model (CSM) significantly underestimates the data at high p_T



¹S. P. Baranov, A. V. Lipatov and N. P. Zotov, Eur. Phys. J. C 75 (2015) 455, arXiv:1508.05480

Cross Section of Non-Prompt $\psi(2S)$

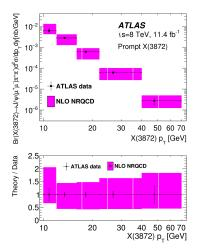
- The measured cross-section times branching fraction as a function of p_T for non-prompt $\psi(2S)$ is shown here
- Predictions made with fixed-order next-to-leading logarithm (FONLL) calculations¹ match the data well over the whole p_T range



¹M. Cacciari et al., JHEP 10 (2012) 137, arXiv:1205.6344

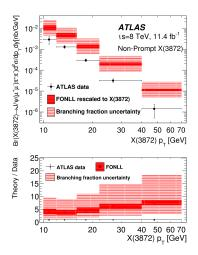
Cross Section of Prompt X(3872)

- The measured cross-section times branching fraction as a function of p_T for prompt X(3872) is shown here
- It is described within theoretical uncertainty by the prediction of the NLO NRQCD model where X(3872) production is dominated by the $\chi_{c1}(2P)$ component of the $\chi_{c1}(2P)-D^0\bar{D}^{*0}$ molecular state



Cross Section of Non-Prompt X(3872)

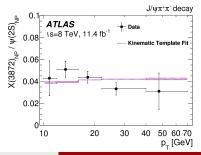
- The measured cross-section times branching fraction as a function of p_T for non-prompt X(3872) is shown here
- It is compared to a calculation based on the FONLL model prediction for $\psi(2S)$, recalculated for X(3872) using [1] based on the Tevatron data with large branching fraction uncertainty
- This calculation overestimates the data by a factor increasing with p_T from ~ 4 to ~ 8 over the p_T range



P. Artoisenet and E. Braaten, Phys. Rev. D 81 (2010) 114018, arXiv:0911.2016

Kinematic Template Fit

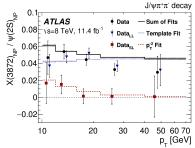
- The measured ratio of non-prompt cross-sections times branching fractions of X(3872) and $\psi(2S)$ is shown
- The kinematic template is calculated as a ratio of the simulated p_T distributions of non-prompt X(3872) and non-prompt $\psi(2S)$, assuming the same mix of parent b-hadrons
- The shape of the template reflects the kinematics of a b-hadron decay into $\psi(2S)$ or X(3872)



A. Grummer

Alternative Fit: "Two-Lifetime Fit"

- The measured ratio of non-prompt cross-sections times branching fractions of X(3872) and $\psi(2S)$ is shown
- A lifetime study was performed to separate the signal into short-lived (SL) and long-lived (LL) non-prompt components
- The LL components were fit with the same simulated kinematic template
- The SL components were fit with a function a/p_T^2 , consistent with production of B_c mesons dominated by non-fragmentation processes^[1, 2]



¹A. V. Berezhnoy and A. K. Likhoded, arXiv:1309.1979

²M. Cacciari et al., JHEP 10 (2012) 137, arXiv:1205.6344

Production due to B_c Decays

• The fit to the ratio of short-lived non-prompt X(3872) to non-prompt $\psi(2S)$ and the measured non-prompt yields of X(3872) and $\psi(2S)$ are used to determine the fraction of non-prompt X(3872) from short-lived sources:

 $\frac{\sigma(pp \to B_c)\mathcal{B}(B_c \to X(3872))}{\sigma(pp \to \text{non-prompt } X(3872))} = (25 \pm 13(\text{stat}) \pm 2(\text{sys}) \pm 5(\text{spin}))\%$

• Since B_c production is only a small fraction of the inclusive beauty production, this value indicates that the production of X(3872) in B_c decays is strongly enhanced compared to its production in the decays of other b-hadrons

Summary of the Presented Results

- The production cross-section of the prompt di- J/ψ as a function of p_T was shown, with *forward* and *away* topology characteristics
- Total and DPS cross-sections of several kinematic variables were presented and match predictions well, noting exceptions in high Δy , high di- J/ψ mass, and low di- J/ψ p_T regions
- An effective differential cross-section measurement of the DPS fraction of prompt di- J/ψ events was made and found to be lower than the cross-section for other final states
- The prompt $\psi(2S)$ cross-section was best described by the k_T factorisation prediction while NLO NRQCD overestimated and NNLO^{*} CSM underestimated in the high p_T regions and the non-prompt cross-section was well described by FONLL
- The prompt X(3872) cross-section was well described by NLO NRQCD while the non-prompt cross-section was overestimated by FONLL

Thank You

• Thank you for your attention



• Please let me know if you have questions

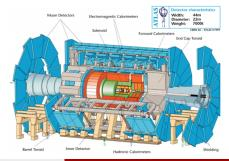
A. Grummer

Backup Slides

A. Grummer

ATLAS Detector Performance Relative to B-Physics

- Subsystems essential for B-physics: Inner detector and Muon spectrometer
- Inner detector: tracking, momentum and vertexing, $|\eta| < 2.5$, d_0 resolution $\sim 10 \ \mu$ m.
- Muon spectrometer: trigger and muon identification, $|\eta| < 2.7$.
- J/ψ mass resolution: 60±1 MeV



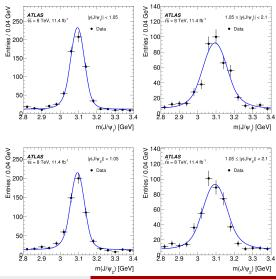
A. Grummer

Event Selection for J/ψ Pair Production

- The integrated luminosity value of 11.4 fb⁻¹ is due to prescaling of the J/ψ dimuon trigger (see ATLAS, arXiv: 1608.03953)
- $|\eta^{\mu}| < 2.3$ and $p_T^{\mu} > 2.5~{
 m GeV}$
- $2.8 \le m(\mu\mu) \le 3.4 \text{ GeV}$
- $|y^{J/\psi}| < 2.1$ and $p_T^{J/\psi} > 8.5~{
 m GeV}$
- For the triggered J/ψ , both of the reconstructed muons must have an ID track matched to a MS track
- For the non-triggered J/ψ candidate, at least one of the reconstructed muons must have and ID track matched to a MS track
- The distance between the two J/ψ decay vertices along the beam direction is required to be $|d_z| < 1.2$ mm. This requirement aims to select two J/ψ mesons that originate from the same pp collision.
- The uncertainty in the measurement of the signed transverse decay length, L_{xy} , is required to be less than 0.3 mm.

A. Grummer

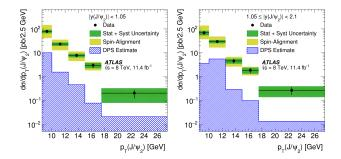
Non-Weighted Invariant Mass Spectrum Fits



A. Grummer

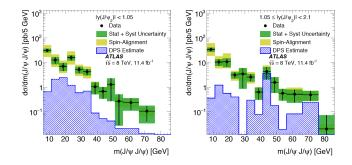
Cross Section of J/ψ_2 vs. $p_T(J/\psi_2)$

• Cross-section of the lower $p_T J/\psi$ as a function of p_T

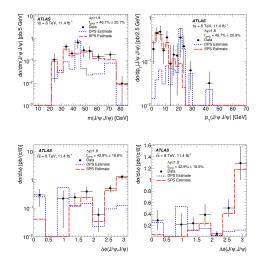


Cross Section of $J/\psi + J/\psi$ vs. $m(J/\psi + J/\psi)$

• Cross Section of prompt di- J/ψ as a function of $m(J/\psi + J/\psi)$

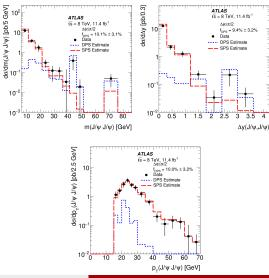


Prompt di- J/ψ Kinematic Variable Studies: $\Delta y \ge 1.8$



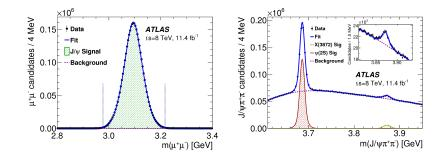
A. Grummer

Prompt di- J/ψ Kinematic Variable Studies: $\Delta \phi \leq \pi/2$



A. Grummer

J/ψ and $J/\psi\pi^+\pi^-$ Candidates

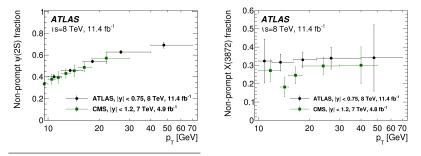


Beauty and Charmonium Production

A. Grummer

Measured Non-Prompt Fractions of $\psi(2S)$ and X(3872)

- The measured non-prompt fractions of $\psi(2S)$ and X(3872) are shown here
- That of $\psi(2S)$ increases with p_T while X(3872) shows no sizeable dependence on p_T
- The measurement agrees within errors with the CMS result¹ obtained with $\sqrt{s} = 7$ TeV



¹CMS Collaboration, JHEP 04 (2013) 154, arXiv:1302.3968