Lattice studies for SOLEIL ring upgrade

21-22 November 2017

Alexandre Loulergue

On behalf of the accelerator physics group



Upgrade lattice outline

2016 proposition 200 - 250 pm.rad

2017 investigation < 150 pm.rad

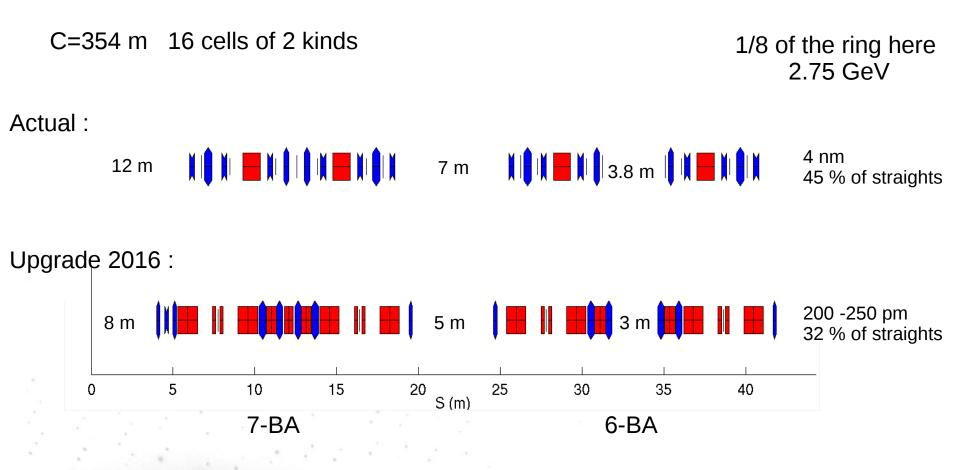
Today baseline 72 pm.rad

Try vertical off axes injection

L. Farvacque et al. , A Low-Emittance Lattice for the ESRF, Proceedings of IPAC (2013) A. Streun, The anti-bend cell for ultralow emittance storage ring lattices NIMA, 737 (2014)



Upgrade lattice evolution





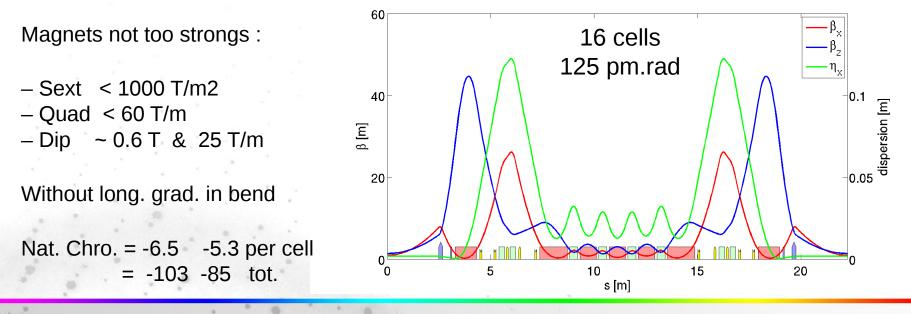
Upgrade lattice evolution

The emittance of 250 pm was still considered rather high

We reduced again the straight length with pure 7BA cells and a symmetry of 16 with 16 straights of 5 m (22.5% of the circumference)

The natural emittance is reduced down to 140 pm.rad (125 with reverse bend)

The optics includes low beta function (~ 1 m) at straight center for photon matching





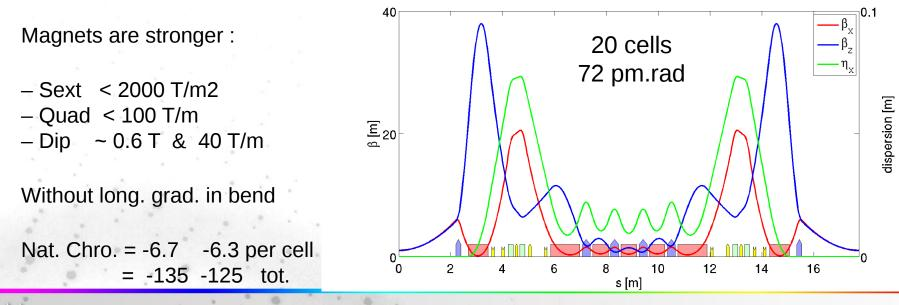
Upgrade lattice evolution

The number of straights (16) was not enough (24 today !) according to SOLEIL scientific case

We increased the number of cells from 16 to 20 with straights length of 4.4 m (25% of the circumference)

The natural emittance is reduced down to 72 pm.rad (60 with reverse bend) At full coupling, the emittances are 50 pm.rad (42 with reverse bend)

The optics also includes low beta function (~ 1 m) at straight center for photon matching



Ring beam dynamics

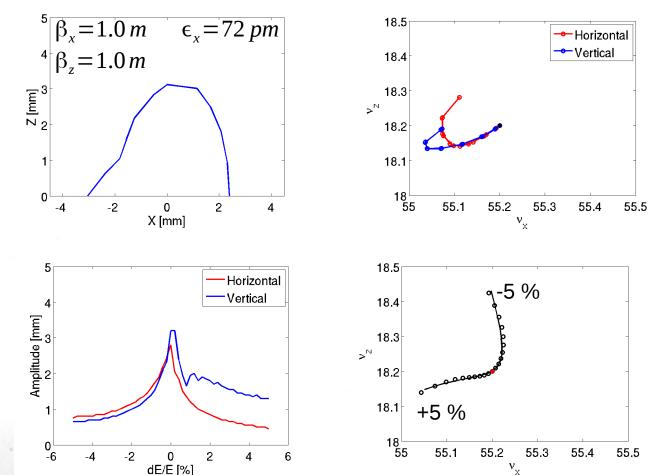
Perfect lattice AT2.0

5 sextupoles families and 3 octupoles families are used here

On momentum DA is about 3 mm in both planes

Tune footprints are kept ±0.1 over 1 turn

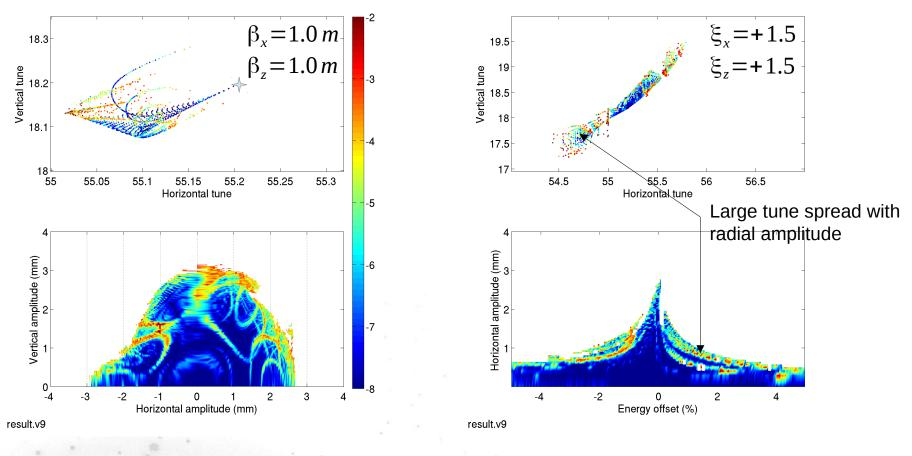
Fast drop of the amplitude with energy Larger tune shift with amplitude when off momentum





Ring FMA

Perfect lattice TRACYIII





ESLS 21-22 November 2017, Dortmund

7

Lifetime

Perfect lattice Momentum acceptance 6 5 4.5 4 $\epsilon_r = 10 \, pm.rad$ fixed 4 2 dp [%] [4] ^{3.5} ⊢ 3 ManManMahMi 0 3 -2 2.5 -4 2 -6 1.5 5 10 15 0 100 200 300 0 400 S [m] H Emittance [pm.rad]

Beam pipe diameter of 16 mm RF Voltage of 1.1 MV Natural bunch length of 3.7 mm rms

With 72 and 10 pm.rad the beam lifetime Is about 3 h at 500 mA (1.4 nC per bunch)

Up to 7 h at full coupling (50 x 50 pm.rad)

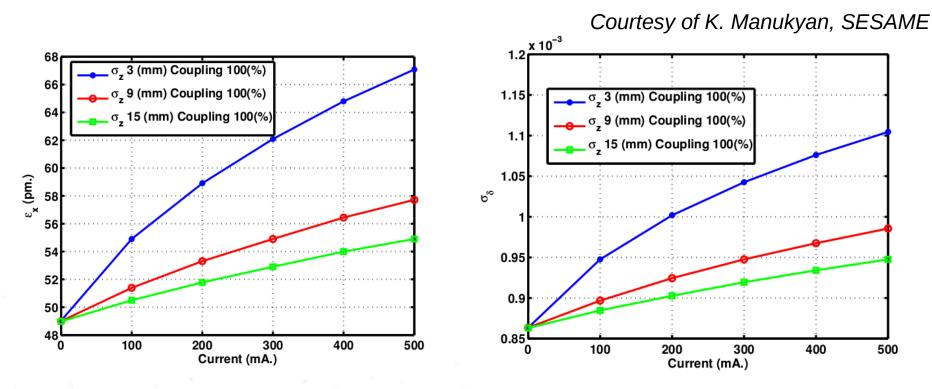


ESLS 21-22 November 2017, Dortmund

Simple horizontal emittance scan Seems to be on the good side !



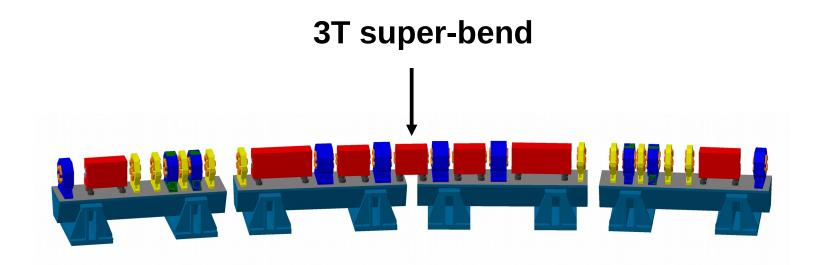
IBS emittance increase



Preliminary IBS effect computed with Elegant code : Simple Gaussian distribution model ZAP code gives equivalent values

Emittance increase by 30 % with natural bunch length (0 mA) Limited to 10 % with RF harmonic bunch lengthening (x 5)

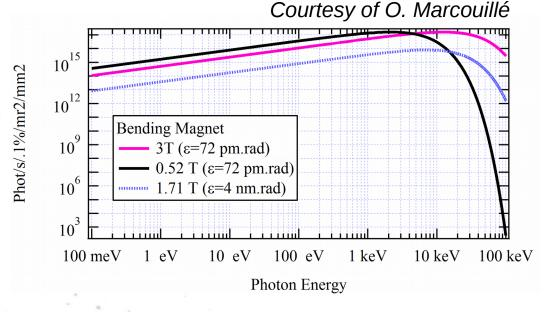




Insertion of 3T super-bend in the central magnet of the cell

4 are foreseen, one each 5 cells

Emittance impact is not negligible The present H-function is not well suited



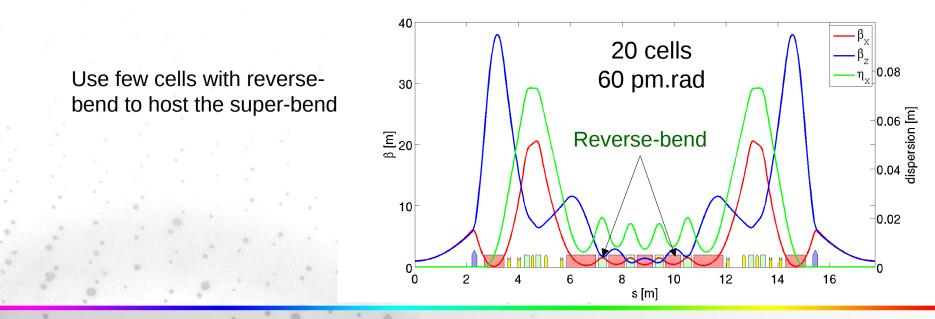


Ring lattice options with reverse bends

Including reverse bend in central part, the natural emittance is further decreased from 72 to 60 pm.rad, but at the cost of a higher horizontal damping partition Jx from 2.1 up to 2.45 leading to higher energy spread from 0.86 up to 1.1 ‰ It may alter the high harmonic photons from ID emission

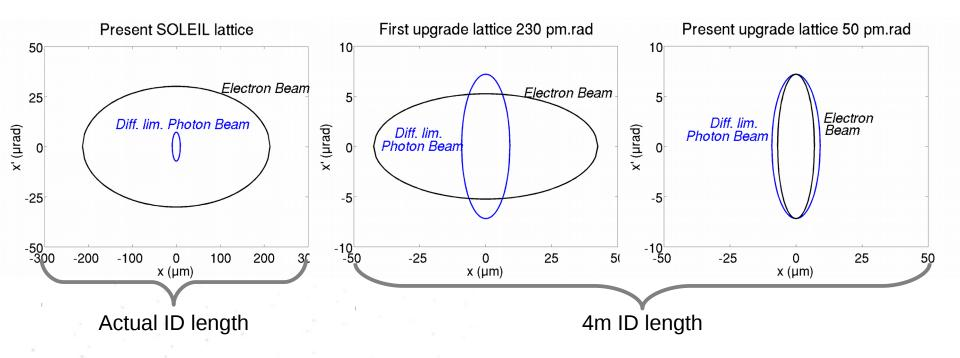
The beam dynamics is preserved and the beam lifetimes is even increased. At full coupling, the emittances are dropped down to 42 pm.rad.

The lower H-function in the central dipole make the inclusion of a 3T super-bend field almost transparent for the emittance.





Photon matching



Diffraction limited photon beam emittance is 65 pm.rad at an energy of 3 keV

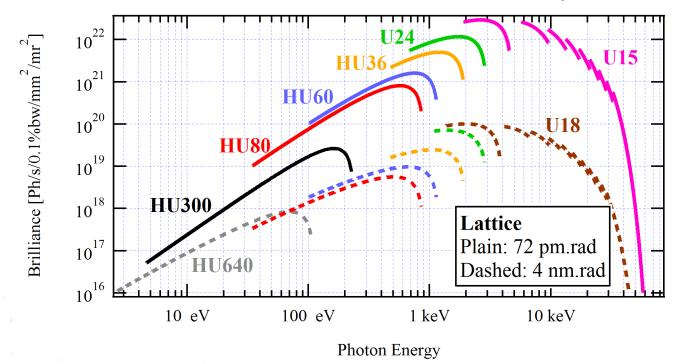
 $\beta_{matched} = L/\pi \approx 1.27 \, m$ for a undulator of 4 m

With 50 pm.rad and $\beta = 1m$ the beam size is 7 µm and 7 µrad rms in divergence in both planes at source.



Photon brilliance comparison

Courtesy of O. Marcouillé



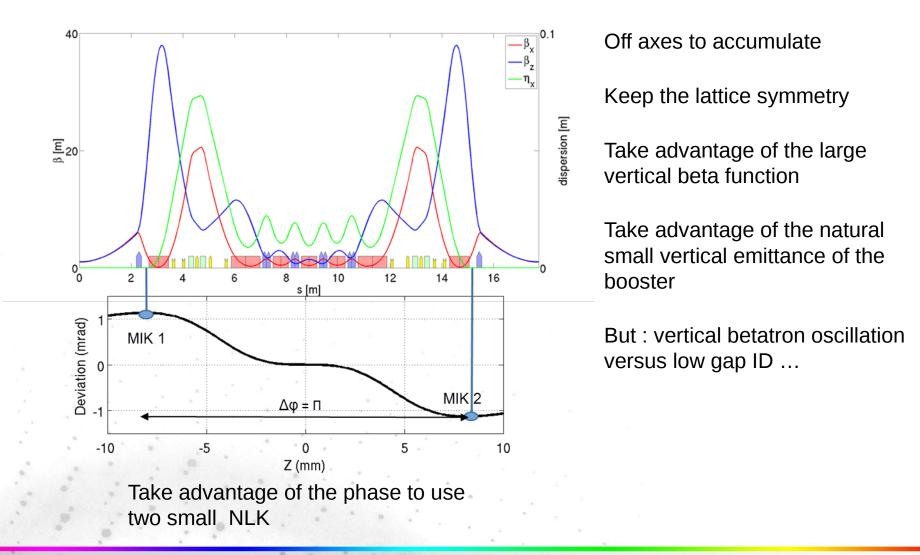
The brilliance increase reach two orders of magnitude in the region of interest:

Between 1 to 3 keV, exceeding a value of 10²² photons/s/mm2/mrad2/0.1%b.w

It can exceed 10²⁰ photons/s/mm2/mrad2/0.1%b.w at 40 keV,

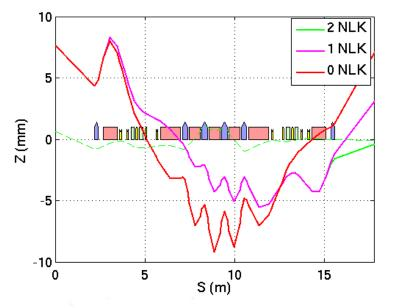


Try vertical injection with Non Linear Kicker





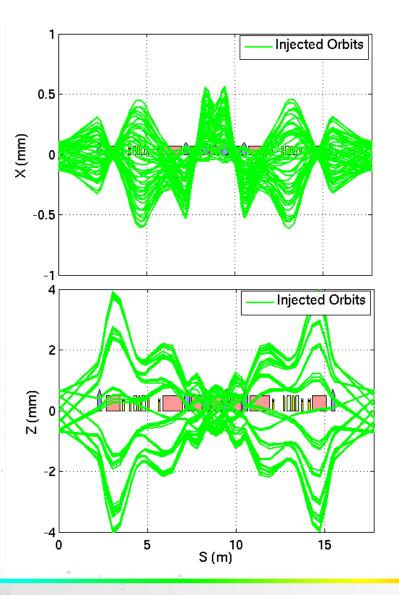
Try vertical injection with Non Linear Kicker



Orbits tracking in the first cell with the 2 MLKs

Deviation max : 2 mrad

Vertical off axes generate also small horizontal orbits





Try vertical injection with Non Linear Kicker

Tracking with emittance (9 rms):

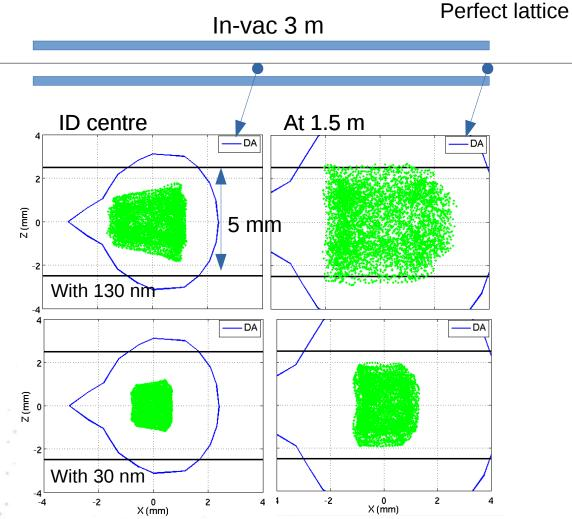
With present 130 nm.rad from the booster

First cell large orbit and strong sextupoles enlarge the particles vertical excursions and reach the 5 mm gap

With only 30 nm.rad, vertical excursion are reduced

We envisage to upgrade the booster too :

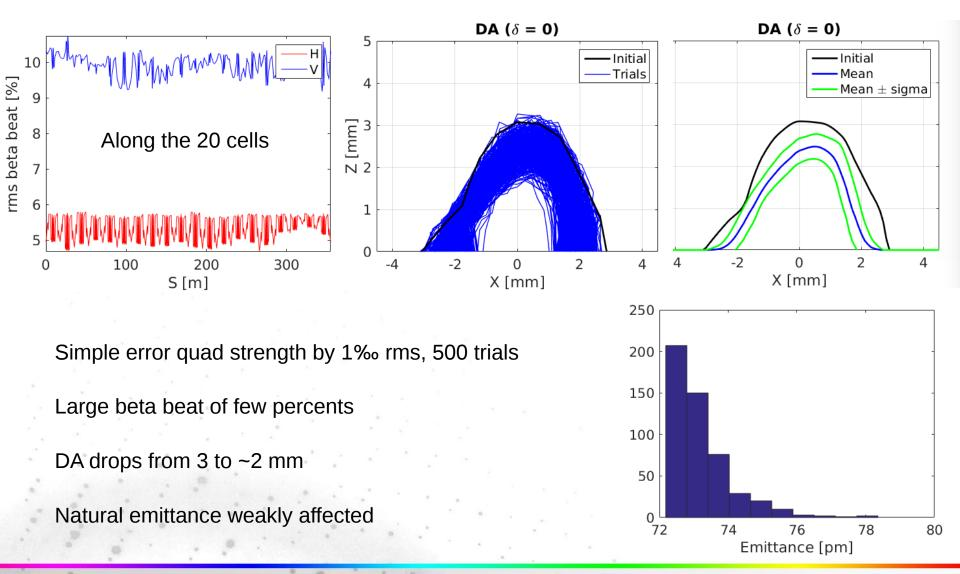
=> Doubling the cells gives 30 nm Reuse ring quad and sext ?



The booster 130 nm.rad became rather large as compared to low emittance acceptance lattices ...



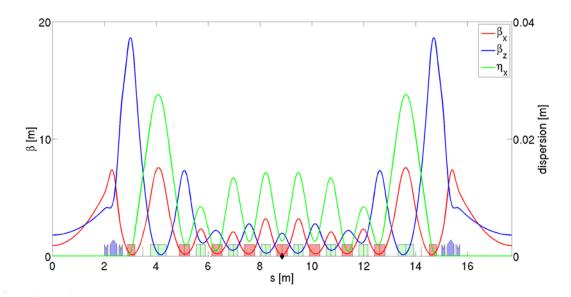
Quadrupole strength errors





Lower emittance with on axes injection

As a possible candidate ...



9BA variation giving a natural emittance of 32 pm.rad Also 20 cells for one turn

On momentum DA is limited but has a rather large off momentum DA Intensive MOGA optimization On axis injection / off momentum



Conclusion

The present SOLEIL upgrade lattice baseline achieve a low natural emittance of 72 pm.rad or 50 x 50 pm.rad at full coupling

Including a third harmonic cavity should guarantee a correct beam lifetimes as well as a limited emittance increase from IBS

Low beta function at straight level for a good photon matching up enabling a very high brilliance in the 1 to 3 keV region (SOLEIL scientific case target).

Off axes injection is still under investigation while keeping the high lattice symmetry enabling a more comfortable beam dynamics acceptance.

Injector upgrade with much lower emittance from the booster is envisaged too

Ongoing task :

Extensive errors analysis Commissioning strategy Magnet R&D feasibility just started



Thank you for your attention



