



Мы вправе ждать от ученых Беларуси открытий на грани невозможного А.Г. Лукашенко 2/02/2018

# INSTITUTE OF PHÝSICS NAS OF BELARUS IN THE ATLAS AT LHC

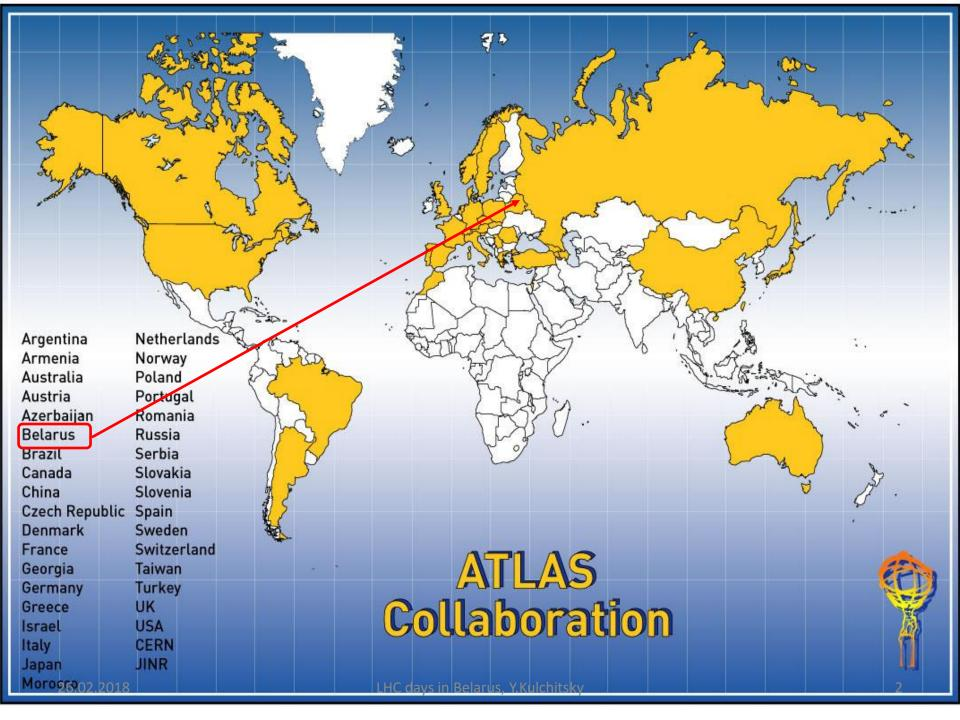
TO 25TH ANNIVERSARY OF THE EXPERIMENT ATLAS

## YURI KULCHITSKY \*), YURI KUROCHKIN

INSTITUTE OF PHÝSICS, NATIONAL ACADEMÝ OF SCIENCES, MINSK, BELARUS <sup>\*)</sup> JINR, DUBNA, RUSSIA



26.02.2018, LHC Days in Belarus, Y.Kulchitsky Belarus 2018, Minsk, Belarus



## **ATLAS COLLABORATION**

**Belarus Institutes in** the ATLAS **Collaboration B.I.Stepanov Institute of Physics**, National Academy of **Sciences of Belarus**, since 1994

National Centre of Particle and High Energy Physics at BSU, since 1996



3

ATLAS Collaboration comprises ~2900 scientists (~1000 PhD students); ~1900 authors from about 210 institutions around the world, representing 38 countries from all the world's populated continents



## ATLAS & CMS IN COMPARISON WITH BLD.40 AT CERN



## **ATLAS CONTROL ROOM IN POINT 1**



## REQUEST OF IP NASB DIRECTOR FOR PARTICIPATION IN THE ATLAS COLLABORATION



ИНСТИТУТ ФИЗИКИ им. Б. И. СТЕПАНОВА АКАДЕМИИ НАУК Белорусской ССР

ІНСТЫТУТ ФІЗІКІ імя Б. І. СЦЯПАНАВА АКАДЭМІІ НАВУК БЕЛАРУСКАЙ ССР

220602, г. Минск, ГСП, Ленинский пр., 70. Тел. 39-47-55 Р/с № 000120217 в Первомайском отд. Промстройбанка г. Минска

Ha  $N_2$  03.08.1994 Professor F. Dydak Mea Go [14451, 2 - 284 3.08.947 Dear colleagues!

Institute of Physics of the Academy of Sciences of Belarus (Minsk, Republic of Belarus) is interested to participate in ATLAS project.

We can contribute to the simulation and to the design and fabrication of calorimeters and connected subsystems.

For the long period of time our Institute is cooperating in its research program with our Joint Institute for Nuclear Research (Dubna) coleagues from the group of *prof.J.A.Budagov*. As a result of such collaboration our Institute has a large group of experienced physicists. We think joining of Minsk efforts with efforts of Dubna colleagues will bring good results in our cooperation for ATLAS project realization.

Necessary information conserving our group you may request from *dr.N.A.Russakovich*. Please be so kind to initiate the consideration of our request to join ATLAS project by ATLAS scientific community.

Our coordinates at Minsk are	Institute of Physics of the Academy of Sciences of Belarus (IP ASB) Avenue F.Skorina 70, Minsk 220602
	Republic of Belarus
E-mail is	i fan bel@adon is.i as.msk.su
Fax is	007 - 0172 - 393131

His present mail address is

His e-mail is

Laboratory of Nuclear Problems Joint Institute for Nuclear Research Dubna, Moscow reg., 141980, Russia kulchitsky@main1.jinr.dubna.su

Sincerely,

a. Bryush

/ Director of Institute of Physics of ASB Akademician of ASB P.A.Apanasevich

Head of Laboratory of High Energy Physics Korresponding member of ASB A.A.Bogush



Participation of the Corresponding Member NANB, head of laboratory of high energy physics IP NASB Prof. A.A.Bogush and leader scientist, IP NASB ATLAS team leader Yu.A.Kulchitsky on an international conference "ATLAS Collaboration week of meetings" for presentation of theoretical and Tile Calorimeter analysis results, CERN, Geneva 1996

## **BELARUSSIAN PHÝSICISTS IN LHC EXPERIMENTS**

14 physicists from 8 Belarussian scientific organizations took part in the *1st ATLAS – JINR International Conference "JINR and Member States cooperation with ATLAS experiment at LHC" Dubna, 28-29 October 1994* Y. Kulchitsky was the member of the Conference organizine committee

Participants of the Workshop "Belarus–CERN cooperation for experiments at LHC", National Center for Particle and High Energy Physics, Minsk, **1996** 



26.02.2018

#### IP NASB PARTICIPATION IN THE ATLAS EXPERIMENT

- Is December 1994: ATLAS submits the Technical Proposal for the experiment to the LHC Experiments Committee
- Approval to proceed with Technical Design Reports (TDR) granted in early 1996, followed by the submission of one of the ATLAS first TDRs "ATLAS Tile Calorimeter"
- Teams all over the world built detector components and worked on final technical developments





#### **Team of IP NASB in the ATLAS Collaboration** 1994 – ATLAS Technical Proposal:

A.Bogush, A.Dajneko, Y.Kulchitsky (Team Leader), I.Satsunkevich, M.Sergeenko, F.Zyazyulya

#### **1996 – ATLAS Tile Calorimeter TDR:**

M.Baturitsky, A.Bogush, A.Gazizov, V.Gilevsky, Y.Kulchitsky (Team Leader), M.Kuzmin, M.Levchuk, I.Satsunkevich

(Y.Kulchitsky contributed as an editor to the Calorimeter Performance section)

Corresponding Member NANB, **ATLAS nowadays members:** S.Harkusha, Y.Kulchitsky (Team head of laboratory of high energy Leader), Yu.Kurochkin, M.Levchyuk, P.Tsiareshka, D.Shoukovy, Ya.Saprunou physics, Prof. **A.A. BOGUSH** 

□ ATLAS: Technical Proposal for a general-purpose pp experiment at the Large Hadron Collider at CERN, CERN-LHCC-94-43, LHCC-P-2 (Geneva, CERN, 1994), 272 pp.

□ ATLAS Tile Calorimeter: Technical Design Report, CERN-LHCC-96-042, ATLAS-TDR-3 (CERN, 1996), 333 pp

## SCSTB SUPPORT BELARUS ORGANIZATIONS TO PARTICIPATE IN THE ATLAS EXPERIMENT

КАМІТЭТ ПА НАВУЦЫ І ТЭХНАЛОГІЯХ Мінистэрства адукацыі і навукі Рэспублікі Беларусь

тэл. 34-90-52, факс 62-34-31



КОМИТЕТ ПО НАУКЕ И ТЕХНОЛОГИЯМ Министерства образования и науки Республики Беларусь

тел. 34-90-52, факс 62-34-31

220040, г.Мінск, вул. М.Багдановіча, 155 220040, г.Минск, ул. М.Богдановича, 155

#### 06.01.1995

№ 6 от 6.01.95 г. Директору Объединенного Института Ядерных исследований членукорреспонденту РАН В.Г.Кадышевскому

#### Глубокоуважаемыё Владимир Георгиевич !

Информирую Вас, что в рамках координационного плана научных исследований, выполняемых в ОИЯИ, рад крупных научных центров Республики Беларусь проводит работы в рамках эксперемента Atlas (тема № 02-2-1007-94/95 ПТП ОИЯИ), который готовится на создаваемом в CERN pp-колайдере LHC (Женева, Швейцария).

Комитет по науке и технологиям Республики Беларусь поддерживает усилия белорусских ученых по выполнению этой фундаментальной научноисследовательской программы XXI века.

Комитет подтверждает готовность ученых Беларуси работать совместно с ОИЯИ и CERN над выполнением физических и технологических задач, определяемых программой ATLAS.

С глубоким уважением,

Председатель Комитета по науке и технологиям, член-корреспондент АНБ

Н.В.Румак



1994 – 1995 Chairmen of the State Committee of Sciences and Technology of Belarus, **Corresponding Member** NANB, Prof. N.V. RUMAK

## THE CONSTRUCTION MOU WAS SIGNED BY SCSTB

#### The Construction MoU was signed by all initial ATLAS Funding Agencies in 1998-1999

#### And new partners also signed Addenda to the MoU when they joined later on



1997-2000 Chairmen of the State Committee of Sciences and Technology of Belarus, **Prof. V.A.GAISYONOK** 

	orgrica	Signed by
	date	
Armenia	10/7/98	R. Mkrtchyan
Australia	26/5/98	S. Tovey
Austria	18/6/98	R. Kneuker
Azerbaijan	30/6/98	N. Gulivev
Belarus	24/6/98	V.A. Gaisvonok
Brazil	6/9/99	E. Mirra de Paula e Silva
Canada	26/4/99	N. Lloyd
China	30/11/99	N. Wang
Czech Republic	26/5/98	F. Suransky, J. Niederle
Denmark	26/5/98	E. Larsen
Finland	26/5/98	E. Byckling
FRANCE CEA	6/1/99	C. Cesarsky
France IN2P3	8/6/98	C. Detraz
Georgia	22/11/99	A. Tavkhelidze
Germany BMBF	12/6/98	H. Schunck
Germany MPI	22/4/99	V. Soergel
Greece	15/6/98	E. Floratos
Israel	1/6/98	D. Horn
Italy	28/5/98	L. Maiani
Japan	23/6/98	H. Sugawara
JINR	10/6/98	A.N. Sissakian
Morocco	1/6/98	S. Belcadi
Netherlands	15/10/98	G. van Middelkoop
Norway	22/6/98	K. Kveseth
Poland	28/5/98	J. Frackowiak
Portugal	5/6/98	A. Trigo de Abreu
Romania	30/7/98	V. Lupei
Russia	10/10/98	N. Kirpichnikov
Slovak Republic	7/7/98	O. Nemcok
Slovenia	15/12/99	L. Marincek
Spain	30/4/98	F. Aldana
Sweden	29/4/99	G. Oequist
Switzerland	26/5/98	B. Fulpius, Ch. Schäublin
Turkey	2/6/98	D. Ulkü
United Kingdom	14/7/98	I.G. Halliday
US DoE + NSF	26/10/98	O'Fallon, N. Lightbody, T. Kirk, W. Willis
CERN	26/6/98	V.G. Goggi

signed

ATLAS History

signed by

#### SCSTB AGREEMENT ON MOU OF ATLAS EXPERIMENT

#### ATLAS COLLABORATION

The European Organization for Nuclear Research (CERN)

and

State Committee for Science and Technology of the Republic of Belarus, Minsk

declare that they agree on the present Memorandum of Understanding for the ATLAS Experiment.

The European Organization for Nuclear Research (CERN)

and

The State Committee on Science and Technologies of the Republic of **Belarus** 

declare that they agree on the present Memorandum of Understanding for the ATLAS Experiment.

Done in Geneva

14th March 2005

For CERN

Jos Engelen


Chief Scientific Officer Deputy Director-General Done in Minsk

23.03.05

For the State Committee on Science and Technologies of the Republic of Belarus

CERN-RRB-2002-035

Yury Pleskache Chairman



30th April, 1998

Done in Geneva



Geneva

24th June, 1998

State Committee for Science and For Technology of the Republic of Belarus

Done in

on

V.A. Gaisyonok

12

#### Since 1995 there are ATLAS Resources Review Board meetings twice a year



## IP NASB DIRECTOR SUPPORT TO PARTICIPATION IN THE ATLAS COLLABORATION



5

С уважением,

ИНСТИТУТ ФИЗИКИ им. Б. И. СТЕПАНОВА АКАДЕМИИ БЕЛОРУССКОЙ ССР

ІНСТЫТУТ ФІЗІКІ імя Б. І. СЦЯПАНАВА АКАДЭМІІ Н. БЕЛАРУСКАЙ ССР

220602, г. Минск, ГСП, Ленинский пр., 70. Тел. 39-47-55 Р/с № 000120217 в Первомайском отд. Промстройбанка г. Минска

Ha No \_\_\_\_\_\_

Вице-директору ОИЯИ проф. Сисакяну А.Н. Директору ЛЯП ОИЯИ, руководителю работ по проекту доктору ф.-м. наук Русакови Копия: начальнику НЭОМАП Л проф. Будагову Ю.А.

#### Глубокоуважаемый Алексей Норайрович! Глубокоуважаемый Николай Артемьевич!

Институт физики Академии наук Республики Беларусь заинтересован в участии совместно с Объединенным Институтом Ядерных Исследований в работах по проекту ATLAS и в проведении экспериментов на pp коллайдере LHC (ЦЕРН, Женева).

Обращаемся к Вам с просьбой рассмотреть вопрос о включении ИФ АНБ в проблемно-тематический план ОИЯИ по теме ATLAS (тема N<sup>O</sup> 02 — 2 — 1007 — 94/95) в состав ее исполнителей совместно с Лабораторией Ядерных Проблем (отдел **роф. Будагова Ю.А.**).

В случае Вашего согласия предлагаем заключить договор о сотрудничестве между нашими организациями, в котором будут конкретизированы содержание и этапы совместных работ.

Руководителем работ от Институт физики Академии наук Республики Беларусь по проекту ATLAS является старший научный сотрудник Лаборатории физики высоких энергий Кульчицкий Юрий Александрович.

(Foregue AA)

Je, accours


Директор ИФ АНБ, академик АНБ Апанасевич П.А.

Concercore 3 aburgummin 14B2 56 6. 81. 19952.



Visit in 1995 of JINR delegation in Minsk for discussion of the TileCal Module-0 production. Persons from left to right: prof. N.M. Shumeiko (*Director, National Centre for Particle and High Energy Physics*), Y.A. Kulchitsky (*leader scientist of IP NASB*), cand. of phys.-math. sciences Yu.F. Lomakin (*head of scientific sector, LNP JINR*), prof. J.A. Budagov (*head of Department LNP JINR*), <sup>12</sup>

## **COOPERATION WITH CERN ATLAS TEAM**



Our participation in the ATLAS Collaboration was in close contact with the ATLAS Collaboration Spokespersons Prof. Peter Jenni and Prof. Fabiola Giannoti



Our participation in the ATLAS hadronic barrel scintillator-tile calorimeter subsystem was very fruitful in close cooperation with TileCal Project Leaders: Dr. Marcio Nessi, Dr. Ana Henriques and Dr. Oleg Solovianov






LHC days in Belarus, Y.Kulchitsky



## **COOPERATION WITH JINR FOR TILE CALORIMETER**




In period of 1993 – 2010 our team works in the close contact with JINR ATLAS Team under leadership of *Prof. Nikolai Russakovich*, the former member of the IP NANB



For Tile Calorimeter design development, modules production, calorimeter construction and performance study our team works in close contact with JINR TileCal team under the leadership of *Prof. Julian Budagov and Prof. Jemal Khubua* 

#### **ATLAS EXPERIMENT SUPPORT FROM BELARUS**



Visit of the Deputy Chairman of SCSTB V.Nedilko to the ATLAS at LHC in period of Tile Calorimeter construction in the cavern in 2006. Y. Kulchitsky discusses the subject.

The meeting in the Directorate of IP NASB during the visit of ATLAS Collaboration Spokesman Prof. P. Jenny to Minsk in 2006 Chairmen of **the State Committee of Sciences and Technology of Belarus** (**SCSTB**) supports the participation of the Belarus institutes in the ATLAS Collaboration: N. Rumak, V. Gaisenok, A.Lesnikovich, I. Voitov, A. Shumilin and Deputy Chairman of SCSTB V.Nedilko.

Vise-Chairman of NASB Academician **S.Kilin** supports the participation of the Belarus institutes in the ATLAS at LHC.



#### BELARUS ACADEMY OF SCIENCES ABOUT LHC AT CERN



As Vice-Chairman of the NASB Presidium Sergei Kilin said before the *meeting NANS Belarus – JINR at 19.11.2015*: "*Belarusian researchers would be discussing the possibility of participation in new projects at the Large Hadron Collider*. Belarusian science works in a range of areas: *high energy physics*, solid state physics, including elements of microelectronics and microtechnology.

Ander the leadership of Vice-Chairman of the NASB Presidium Sergei Kilin the "Integration of Belarusian Scientists into Research Programs of Leading International Nuclear Physics Centers" was held at 26-28/04.2017 in NANB. The final Declaration adopted by the Symposium participants states that Belarusian scientists are interested in involving our industrial capabilities in the development and creation of large-scale experimental physical facilities, as well as in processing data being obtained with their use. One of the proposals received during the summing up of the Symposium was to create a Coordinating Committee in order to better organize scientific activities in the field of nuclear physics. NASB would like to install closer cooperation with CERN, JINR, ... and we suppose that Coordination Committee will play here crucially important role. 15

## **A TOROIDAL LHC APPARATUS (ATLAS)**

#### **Muon spectrometer**

(*µ Trigger/tracking and Toroid Magnets*) **Precision Tracking:** 

- **MDT** (Monitored Drift Tubes)
- **CSC** (Cathode Strip Chambers)  $|\eta| > 2.4$ Trigger:
- **RPC** (Resistive Plate Chamber) barrel
- **TGC** (Thin Gas Chamber) endcap

#### **Inner Detector (ID)**

Tracking; 2T Solenoid Magnet

- Silicon Pixels 50 x 400 μm<sup>2</sup>
- Silicon Strips (SCT) 40 μm rad stereo strips 25 m

 Transition Radiation **Tracker** (**TRT**) up to 36 points/track

**Two Level Trigger system** • L1 – hardware: 100 kHz, 2.5 µs latency • HLT – farm: merge the former L2 and Event Filter 1.5 kHz, 0.2 s latency

**Calorimeter**: EM and Hadronic energy • Liquid Ar (LAr) EM barrel and End-cap & Hadronic End-cap

**46** m

• Tile calorimeter (Fe-scintillator) Hadronic barrel

SemiConductor Tracker

Hadronic Calorimeter **EM** Calorimeter **Pixel Detector Transition Radiation Tracker** 

**7 000 tons** 

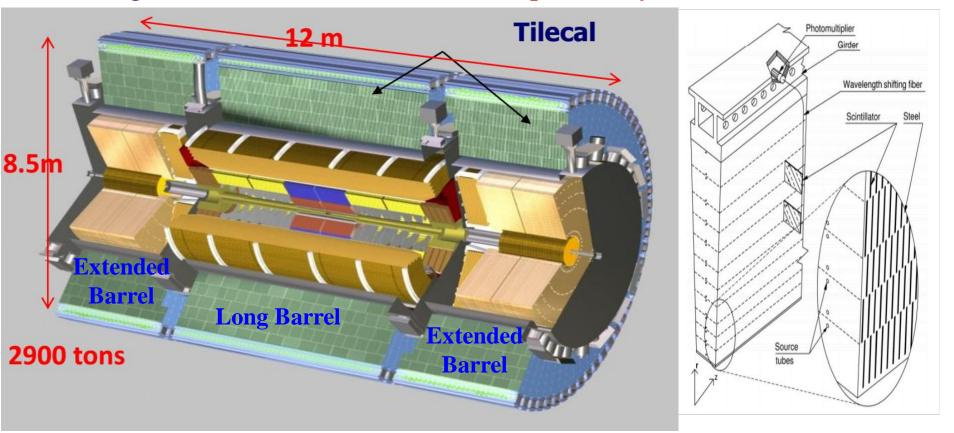
Muon Spectrometer

**Toroid Magnets** 


Solenoid Magnet

#### **ATLAS IRON-SCINTILLATOR HADRON TILE CALORIMETER**

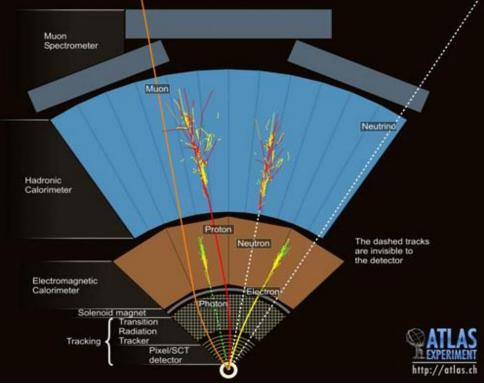
Barrel and Extended barrel Tile iron-scintillation hadron calorimeter is the most central region of the ATLAS detector. It uses iron plates as absorber and plastic scintillating tiles as the active material. Scintillation light produced in the tiles is transmitted by wavelength shifting fibers to photomultiplier tubes (PMTs). The resulting electronic signals from the approximately 10 000 PMTs are measured and digitized every 25 ns before being transferred to off-detector data-acquisition systems.



## **ATLAS CALORIMETERS**

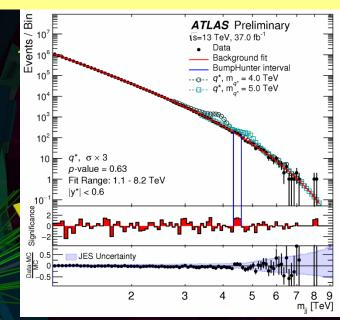


- Very stable performance
- Improved stability of new Tile power supplies
- Good operation efficiency: 99.4% LAr and 100% Tile
- LAr using 4 sample readout to achieve 100 kHz



### THE HIGHEST-MASS DIJET EVENT AT 13 TEV

These jets can provide a window into new physics phenomena, and allow ATLAS physicists to search for mediators between Standard Model and dark matter particles or other hypothetical objects such as nonelementary quarks, heavy "partners" of known Standard Model particles or miniature quantum black-holes

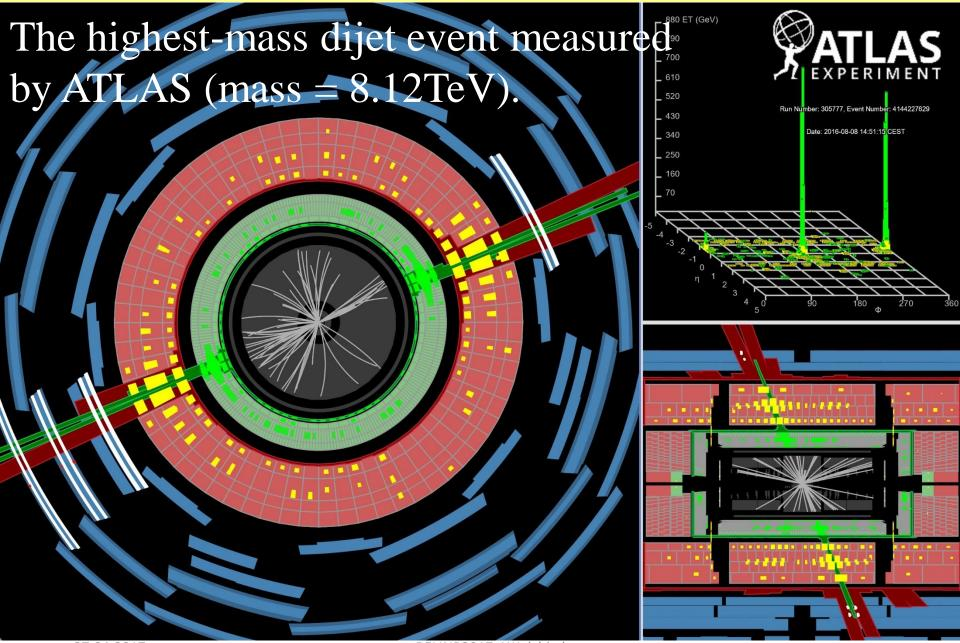


Dijet resonance search results.



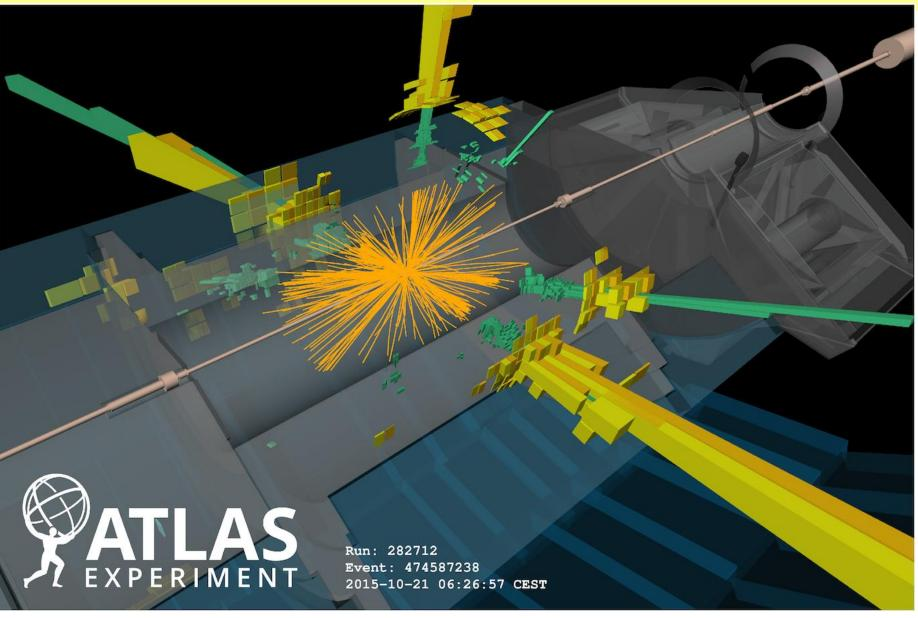
Run: 305777 Event: 4144227629 2016-08-08 08:51:15 CEST

## THE HIGHEST-MASS DIJET EVENT AT 13 TEV




BELINP2017, Y.Kulchitsky

# HIGH $P_{\rm T}$ MULTI-JET EVENT AT ATLAS AT 13 TEV




## ATLAS HADRONIC TILE CALORIMETER MODULE-ZERO

In cooperation of IP NASB and JINR with Physical Technical Institute National Academy of Sciences of Belarus: Study of the possibility to use a laser cutting system for production of **master** and **spacer** plates for ATLAS Tile Calorimeter Module-zero.



**1.5 m** 



The team of PTI NASB was under direction of Prof. Alexander Alifanov and Dr. Valery Golubev

### **ATLAS HADRONIC TILE CALORIMETER MODULES**

For the ATLAS hadronic barrel ironscintillator Tile Calorimeter (RD34): we took active part in the design, modules mass production, construction, installation in the cavern, study of the ATLAS combined barrel Calorimeter and Tile Calorimeter performance in the test beam on SPS (CERN) in pion, proton, electron and muon beams with energy 3–350 GeV






#### Main publications:

- 1. J. Abdallah et al, JINST 8 (2013) T11001
- 2. J. Abdallah *et al*, JINST 8 (2013) P01005, ATL-TILECAL-PUB-2008-005, CERN, Geneva
- 3. J. Abdallah et al, ATL-TILECAL-PUB-2008-001 (2008)
- 4. V.Batusov, Yu.Budagov, Y.Kulchitsky *et al*, Phys.Part.Nucl. 37 (2006) 785-806
- 5. J. Abdallah et al, Trans. Nucl. Sci. 53 (2006) 1275-1281

### ATLAS HADRONIC TILE CALORIMETER TEST BEAM

Study of Tile Calorimeter performance using barrel module-zero, production barrel module and two extended barrel modules on SPS (CERN) pions, protons, electrons and muons beams with energy from 10 to 350 GeV. The Tail calorimeter energy resolution, and linearity were investigated. The electromagnetic calibration of 11% of TileCal modules has been made.

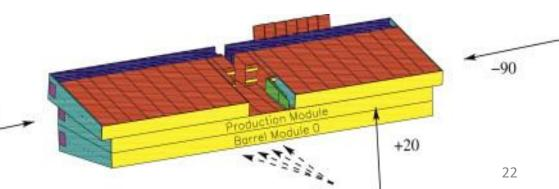


Participation of physicists from IP NASB (Y.Kulchitsky, M.Kuzmin) in the performance studies of Tile Calorimeter production modules

P.Adragna et al, Test beam studies of production modules of the ATLAS tile calorimeter, NIMA606 (2009) 362-394, ATL-TILECAL-PUB-2009-002

+90

Scratch of the test beam set-up for TileCal modules in 1996 – 2004



### PREPARATION TILECAL MODULES TO TEST BEAM

avs in

AR

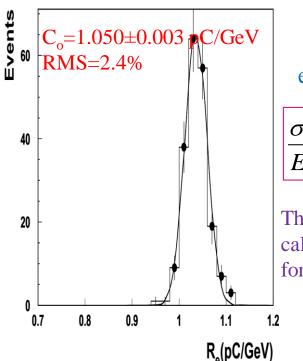
ulchitsky

In the first line: I.Minashvili (JINR), R.Stanek (TileCal project leader, USA), M.Kuzmin (Belarus), Y.Kulchitsky (Belarus) made installation of a Drawer in the TileCal Long Barrel module for test beam setup

Need Lotsa Guys....

#### **ELECTROMAGNETIC CALIBRATION OF TILECAL**

With the aim of establishing of electromagnetic scale and understanding of performance of the Tile calorimeter to electrons 11% of modules have been exposed in electron beams with energies from 10 to 180 GeV by three possible ways: cell-scan at  $\theta = 20^{\circ}$  at the centers of the front face cells,  $\eta$ -scan and tile-row scan at  $\theta = 90^{\circ}$  for the module side cells.



The energy resolution for electron at 20° is

$$\frac{\sigma}{E} = \frac{28 \%}{\sqrt{E}} \oplus 1.2\%$$

The electromagnetic calibration constants for electrons at  $\theta = 20^{\circ}$ 



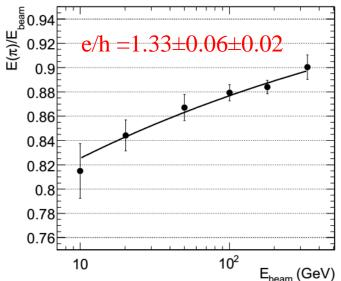
D.Pantea (Romania), Y.Kulchitsky (Belarus), J.Budagov (JINR), and S.Tokar (Slovakia) studied TileCal performances in the test beam control room on SPS CERN

Y.Kulchitsky *et al.* Electromagnetic cell level calibration for ATLAS TileCal modules, ATL-TILECAL-PUB-2007-001

The obtained calibration constants have been included in the TileCal calibration database

#### **TEST BEAM STUDIES OF THE TILE CALORIMETER**

The test beam studies of 11% of the production ATLAS Tile Calorimeter modules has been performed. The studies used muon, electron and hadron beams ranging in energy from 3 to 350 GeV. Over 200 calorimeter cells the variation of the response was 2.4%. The energy linearity and resolution with energy were measured. The mean response to hadrons of fixed energy had an RMS variation of 1.4% for the modules. The response to hadrons normalized to incident beam energy showed an 8% increase between 10 and 350 GeV, consistent with expectations for a non-compensating calorimeter.



18 The fractional д/Е  $\sigma$ energy resolution 16 for pions at  $\eta = 0.35$ 14 as a function of beam energy. 12 Experimental data 80 GeV 10 350 GeV (circles) and Geant4 simulations 8 (squares) are in good agreement. 0.05

Normalized pion response vs. energy of incident pions at  $\eta$ =0.35. The noncompensation of tile calorimeter is e/h =1.33±0.06±0.02.

P. Adragna et al, Test beam Studies of Production Modules of the ATLAS Tile Calorimeter, NIM A606 (2009) 362; TILECAL-PUB-2009-002

53 %

50 GeV

0.15

100 GeV

0.1

 $\oplus 5.7\%$ 

GeV

20

0.25

0.2

0.3

1λ/E<sub>----</sub> (GeV<sup>-1/2</sup>)

0.35


10 GeV

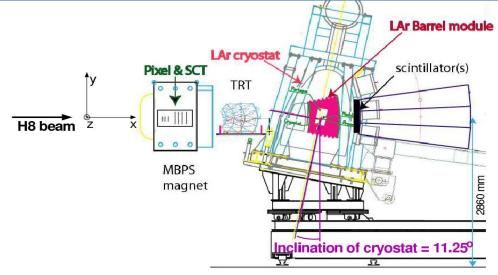
#### ATLAS COMBINED (LAR & TILE) CALORIMETER TEST BEAMS

2009-001



The Atlas combined testbeam



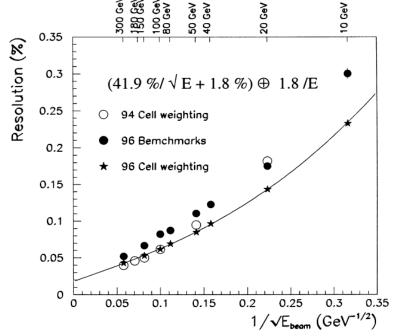


Schematic of the test beam setup 2004 1. Response and Shower Topology of 2 to 180 GeV Pions Measured with the ATLAS Barrel Calorimeter at the CERN Test–beam and Comparison to Monte Carlo Simulations, ATL-CAL-PUB-2010-001 2. Results from a new combined test of an electromagnetic liquid argon calorimeter with a hadronic scintillating-tile calorimeter, NIM A449 (2000) 461-477 3. Results from a combined test of an electro-magnetic liquid argon calorimeter with a hadronic scintillating tile calorimeter, NIM A387 (1997) 333-351 4. Study of the response of the ATLAS central calorimeter to pions of energies from 3 to 9 GeV, ATL-COM-GEN-

#### ATLAS COMBINED CALORIMETER TEST BEAMS

A combined tests of an electromagnetic liquid argon accordion calorimeter and a hadronic scintillating-tile calorimeter was carried out at the CERN SPS. These devices are prototypes of the barrel calorimeter of the future ATLAS experiment at the LHC. The energy resolution of pions in the energy range from 10 to 300 GeV at an incident angle of about 12° is well described by the expression  $\frac{\sigma}{E} = \left[\frac{41.9 \ \%}{\sqrt{E}} + 1.8\%\right] \oplus \frac{1.8\%}{E}$  and the angular resolution of hadronic showers were also studied.





M.Kuzmin, Y.Kulchitsky (Academy, Belarus) and S.Malyukov (JINR) in the test beam control room

Pion fractional energy resolution obtained with the cell weighting technique. The results are compared with those obtained by applying the benchmark method

# HADRONIC SHOWER DEVELOPMENT

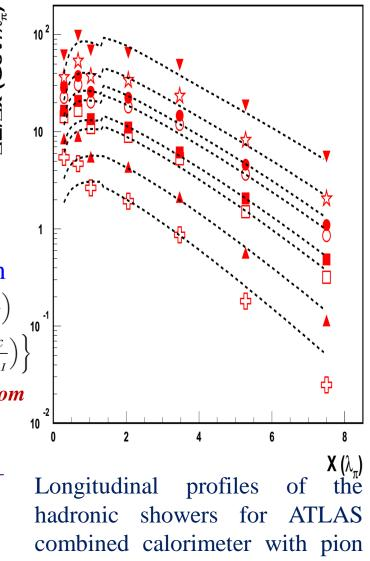
The lateral and longitudinal profiles of hadronic  $eV(\lambda_{\pi})$ showers detected by a prototype of the ATLAS Tile Ŭ Calorimeter and Combined calorimeter have been E/∆X investigated. Using a fine grained pion beam scan at 100 GeV, a detailed picture of transverse shower behavior is obtained. The underlying radial energy densities for four depth segments and for the entire calorimeter have been reconstructed. A threedimensional hadronic shower parametrization has been developed  $\frac{dE(x)}{dx} = N \left\{ \frac{wX_o}{a} \left( \frac{x}{X_o} \right)^a e^{-b\frac{x}{X_o}} {}_1F_1 \left( 1, a+1, \left( b - \frac{X_o}{\lambda_I} \right) \frac{x}{X_o} \right) \right\}$  $+\frac{(1-w)\lambda_I}{a}\left(\frac{x}{\lambda_I}\right)^a e^{-d\frac{x}{\lambda_I}} F_1\left(1,a+1,-(1-d)\frac{x}{\lambda_I}\right)$ 

#### The formula for description of hadronic shower development from the beginning of a calorimeter

1. Y.A.Kulchitsky, M.V.Kuzmin, V.B.Vinogradov, Longitudinal hadronic shower development in a combined calorimeter, JINR-E1-99-326, hep-ex/9912028

2. ATLAS TileCal Collaboration, Hadronic shower development in iron scintillator tile calorimetry, NIM A443 (2000) 51-70

3. Y.A.Kulchitsky, V.B.Vinogradov, | Analytical representation of the longitudinal hadronic shower development, NIM A413 (1998) 484-486, JINR-E1-98-47, hep-ex/9903019



energy from 20 GeV to 300 GeV

#### E/H METHOD OF COMBINED CALORIMETER ENERGY RECONSTRUCTION

The non-parametrical method (e/h method) of a combined calorimeter energy reconstruction utilizes only the known e/h ratios and the electron calibration constants and does not require the determination of any parameters by a minimization technique. Thus, this technique lends itself to an easy use in a first level trigger. The reconstructed mean values of the hadron energies are within  $\pm 1\%$  of the true values and the fractional energy resolution is  $[(58 \pm 3)\%/\sqrt{E} + (2.5 \pm 0.3)\%] \oplus (1.7 \pm 0.2)/E$ .

$$E = E_{LAr} + E_{dm} + E_{Tile} = \frac{1}{e_{LAr}} \left(\frac{e}{\pi}\right)_{LAr} R_{LAr} + E_{dm} + \frac{1}{e_{Tile}} \left(\frac{e}{\pi}\right)_{Tile} R_{Tile}$$

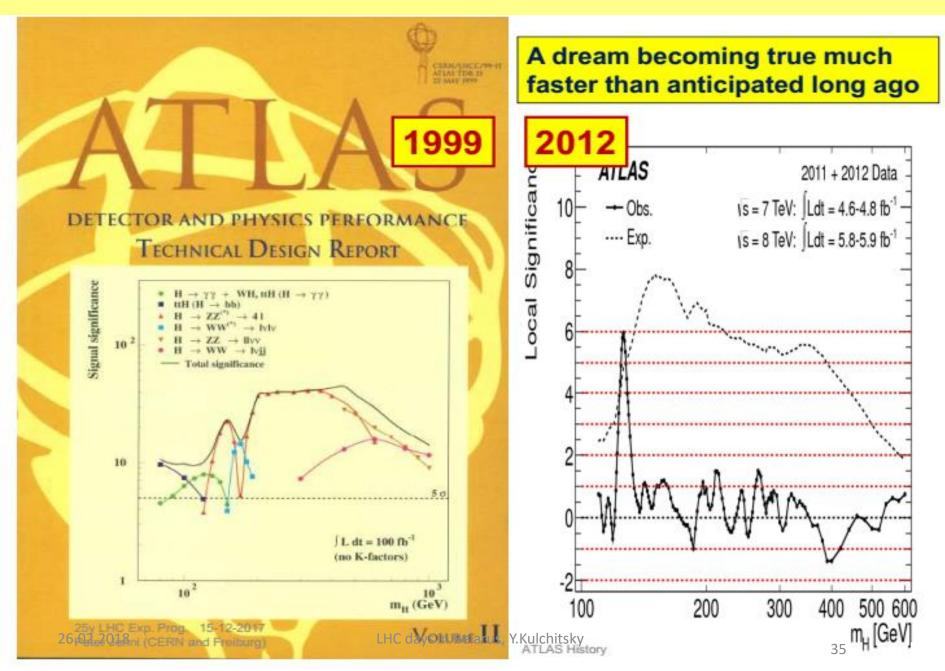
The value of the e/h ratio obtained for a thin electromagnetic compartment (Lar) of the ATLAS combined calorimeter is  $1.74\pm0.04$ .

$$\left(\frac{e}{\pi}\right)_{LAr} = \frac{E_{beam} - E_{dm} - E_{Tile}}{R_{LAr}/e_{LAr}}$$




 ATLAS Collaboration, Hadron energy reconstruction for the ATLAS calorimetry in the framework of the non-parametrical method, NIM A480 (2002) 508-523, hep-ex/0104002
 Y.A.Kulchitsky, M.V. Kuzmin, J.A.Budagov, V.B.Vinogradov, M. Nessi, Hadron energy reconstruction for the ATLAS barrel prototype combined calorimeter in the framework of the non-parametrical method, JINR-E1-2000-73, hep-ex/0004009

## **ATLAS DETECTOR AND PHYSICAL PERFORMANCE TDR**



## **ATLAS 2004 - 2007**



# TILE CALORIMETER INSTALLATION

TileCal Extended Barrel installation in the ATLAS cavern at February 2006

February 2006

ALT IN THE PART

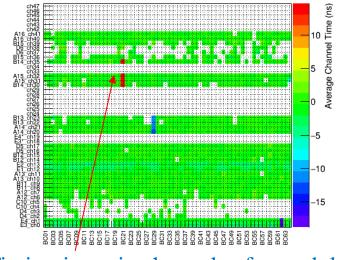
**TileCal** Extended Barrel

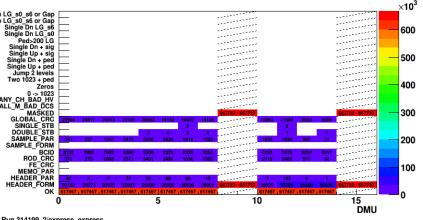
# **EXPERIMENTAL DATA PREPARATIONS**

 Participation in the ATLAS Control room shifts in period of Physics Runs for collecting experimental data with investigation of calorimeters Data Quality and TileCal calibrations
 Work as TileCal Data Quality Leader or Validator on shifts for analysis data quality of Tile Calorimeter information



Run 310468 Partition EBC: Average time with jets





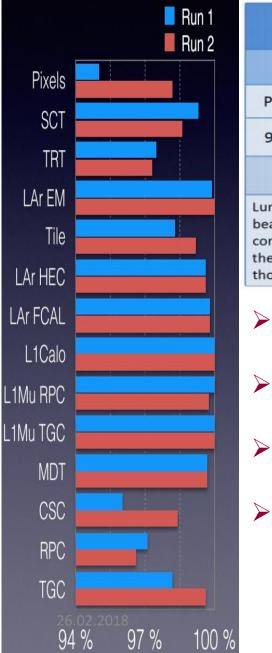
Run 314199, 2/express\_express /TileCal/Data\_Corruption/EBC/TileDigiErrorsEBC06

Run 314199: EBC06 DMU Header Errors

#### The module response for power trip

Timing jump in channels of a module 33

# **ATLAS DETECTOR PERFORMANCE**

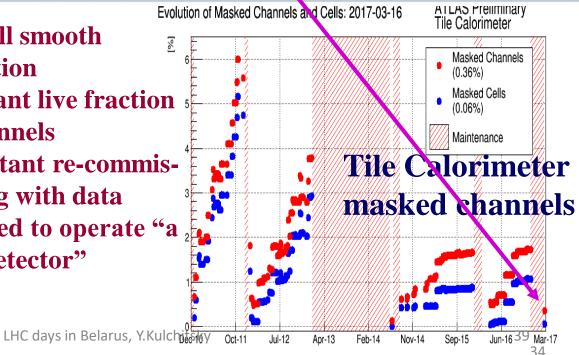


### ATLAS pp 25ns run: August-November 2015

Inner Tracker		Calorimeters		Muon Spectrometer			Magnets			
Pixel	SCT	TRT	LAr	Tile	MDT	RPC	CSC	TGC	Solenoid	Toroid
93.5	99.4	98.3	99.4	100	100	100	100	100	100	97.8
			All Goo	d for ph	ysics:	87.1%	(3.2 1	<sup>6</sup> b <sup>-1</sup> )		

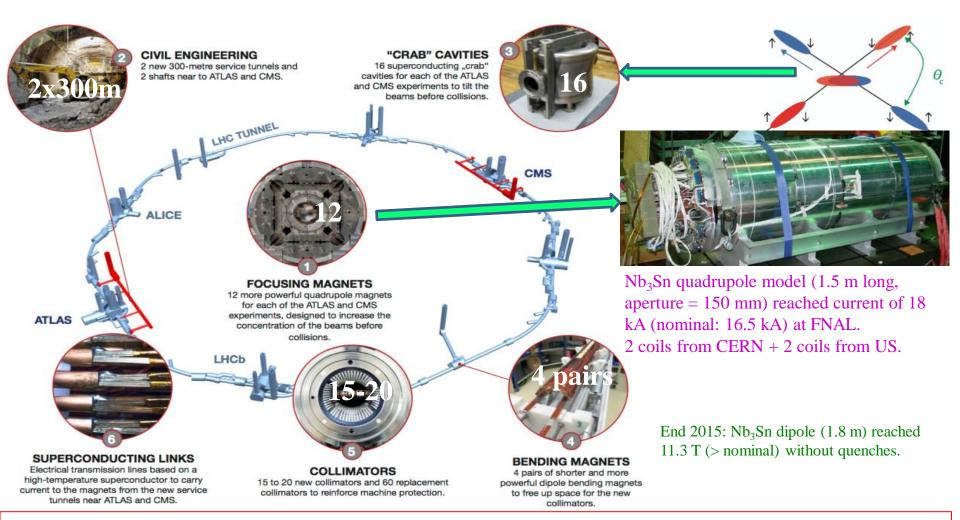
Luminosity weighted relative detector uptime and good data quality (DQ) efficiencies (in %) during stable beam in pp collisions with 25ns bunch spacing at  $\sqrt{s}$ =13 TeV between August-November 2015, corresponding to an integrated luminosity of 3.7 fb<sup>-1</sup>. The lower DQ efficiency in the Pixel detector is due to the IBL being turned off for two runs, corresponding to 0.2 ft.<sup>1</sup>. Analyses that don't rely on the IBL can use those runs and thus use 3.4 fb<sup>-1</sup> with a corresponding DQ efficiency of 93.1%.

- **Overall smooth** operation
- **Constant live fraction** >of channels
  - **Important re-commis**sioning with data
  - Learned to operate "a new detector"



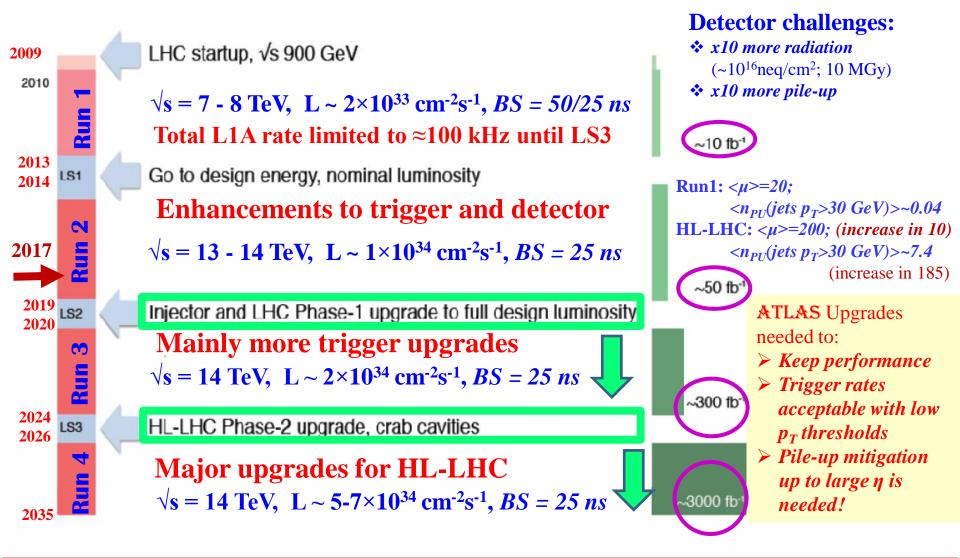
### **BONUS: HL-LHC MAIN UPGRADE COMPONENTS**

# Approval of the HL-LHC project by CERN



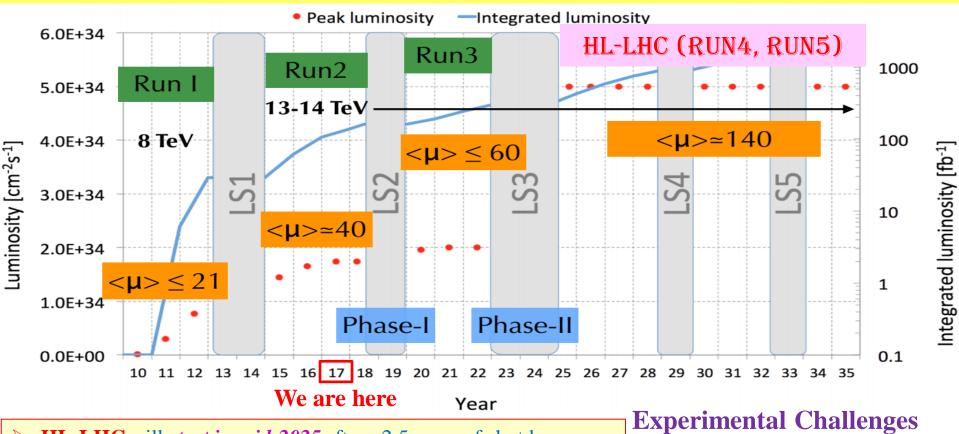
"Next 10 years dominated by construction of HL-LHC (950 MCHF), which will be realised within a constant CERN Budget" CERN Director General 23/06/2016 26.02.2018 40

# LHC & ATLAS TIMELINE



The LHC and its HL-LHC phase are CERN's flagship project for the next 20 years  $\rightarrow$  crucial for the future of the Organization and particle physics worldwide

# HIGH LUMINOSITY (HL) LHC PROJECT TIMELINE



- > HL-LHC will *start in mid-2025* after ~2.5 years of shutdown
- Levelled Luminosity of  $5 \cdot 10^{34}$  cm<sup>-2</sup> s<sup>-1</sup>. Max. Lumi  $7 \cdot 10^{34}$  cm<sup>-2</sup> s<sup>-1</sup>
- Average number of pile-up interactions per bunch crossing  $\langle \mu \rangle$  $\simeq 140$
- **Expect to collect** ~300 fb<sup>-1</sup> with LHC and ~3000 fb<sup>-1</sup> with the **HL-LHC**

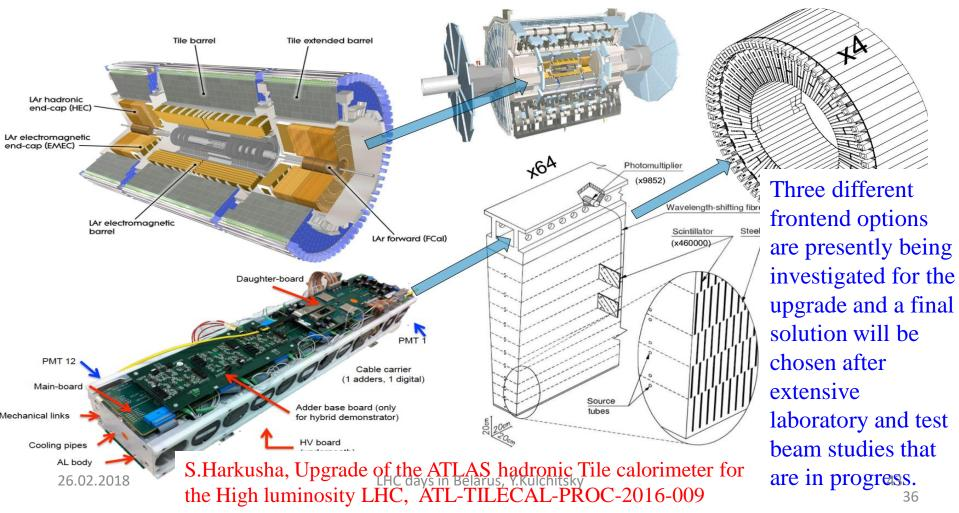
- High pile-up  $\Rightarrow$  *detector and trigger* improvements needed
- High radiation level  $\Rightarrow$  *detector* damage
- **Goal:** *keep detectors performance at* the same level as today

Run 1:20 collisions HL-LHC: 200 collisions

# UPGRADE OF THE TILECAL FOR THE HL LHC

In 2024 the TileCal will get a major replacement of its on- and off detector electronics

- All signals will be digitized and then transferred directly to the off-detector electronics, where the signals will be reconstructed, stored, and sent to the L1 of trigger at a rate of 40 MHz
- > This will provide better precision of the calorimeter signals used by the trigger system and will allow the development of more complex trigger algorithms



# TILE CALORIMETER TEST BEAM SETUP 2015/17

#### Test beam study of new Front-end and Back-end electronics for Tile calorimeter



#### **IP NASB tasks for TileCal:**

- Support existing and development of new tools and algorithms for reconstruction of collisions data.
- 2. Set up and support online and offline data quality monitoring.
  - . Set up and support online data quality monitoring at the Test beam during testing the new digital readout system of the TileCal developed for the HL-LHC.
- 4. Development and support of regression tests for optimal filtering algorithms used to reconstruct timing and energy information.
- 5. Development of software for simulation of the high granularity Tile calorimeter for HL-LHC.
- 6. Work in test beam shifts

The scratch is for the test beam set-up of TileCal modules on SPS (CERN) in 2016. Main task is to study of TileCal performance with new **Front-end and Back-end** electronics. S.Harkusha and Y.Kulchitskykfrom IP NASB took part in the test beams.

# SUMMARY

- ➢B.I.Stepanov IP NASB team participates since 1994 in the ATLAS experiment – largest HEP collider experiment
- Supported by Directorate of the Institute of Physics NASB, National Academy of Sciences of Belarus, State Committee of Science and Technology of Belarus
- Since 1994 we work in the close contact with JINR & CERN for the ATLAS Tile Calorimeter design, modules mass production, calorimeter construction & installation in cavern
- Complex systematic studies of ATLAS Tile Calorimeter and combined calorimeter performance in test beams at SPS
- The development and application of new precision methods for calorimeters performance study
- Development and implementation of software for TileCal collision data collection and upgrade for HL-LHC

# THANK YOU VERY MUCH FOR ATTENTION!



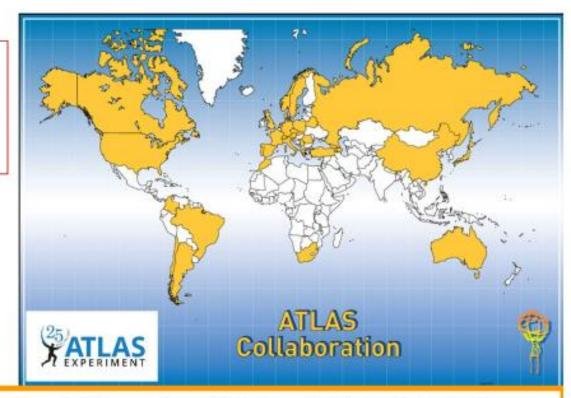
# **BACKUP SLIDES**

Thank you to CERN, the Funding Agencies, and all the other bodies which made this possible

ATLAS Collaboration

(Status October 2017)

38 Countries 183 Institutions 2900 Scientific authors total (1000 Students)

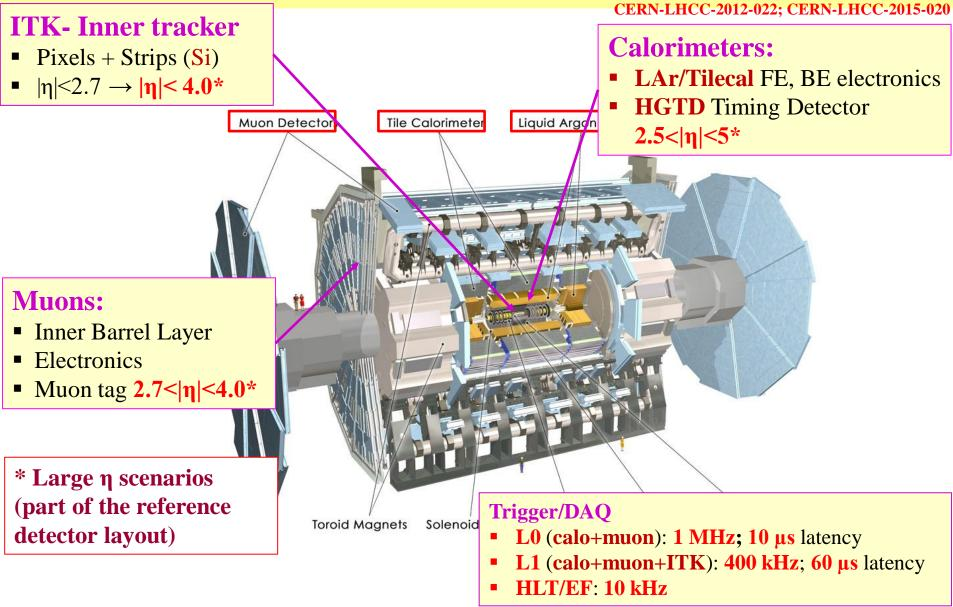


Adelaide, Albany, Alberta, NIKHEF Amsterdam, Ankara, LAPP Annecy, Argonne NL, Arizona, UT Arlington, UT Austin, Athens, NTU Athens, Baku, IFAE Barcelona, Belgrade, Bergen, Berkeley LBL and UC, HU Berlin, Bern, Birmingham, UAN Bogota, Bologna, Bonn, Boston, Brandeis, Brazil Cluster, Bratislava/SAS Kosice, Brookhaven NL, Buenos Aires, Bucharest, Cambridge, Carleton, CERN, China IHEP-NJU-THU, China USTC-SDU-SJTU, Chicago, Chile, Clermont-Ferrand, Columbia, NBI Copenhagen, Cosenza, AGH UST Cracow, IFJ PAN Cracow, SMU Dallas, UT Dallas, NCSR Demokritos, DESY, Dortmund, TU Dresden, JINR Dubna, Duke, Edinburgh, Frascati, Freiburg, Geneva, Genoa, Giessen, Glasgow, Göttingen, LPSC Grenoble, Technion Haifa, Harvard, Heidelberg, Hiroshima IT, Hong Kong, NTHU Hsinchu, Indiana, Innsbruck, Iowa SU, Iowa, UC Irvine, Istanbul Bogazici, KEK, Kobe, Kyoto, Kyoto UE, Kyushu, Lancaster, UN La Plata, Lecce, Lisbon LIP, Liverpool, Ljubljana, QMW London, RHBNC London, UC London, Louisiana Tech, Lund, UA Madrid, Mainz, Manchester, CPPM Marseille, Massachusetts, MIT, Melbourne, Michigan, Michigan SU, Milano, Minsk NAS, Minsk NCPHEP, Montreal, McGill Montreal, RUPHE Morocco, FIAN Moscow, ITEP Moscow, MEPhI Moscow, MSU Moscow, LMU Munich, MPI Munich, Nagasaki IAS, Nagoya, Naples, New Mexico, New York, Nijmegen, Northern Illinois, BINP Novosibirsk, Ohio SU, Okayama, Oklahoma, Oklahoma SU, Olomouc, Oregon, LAL Orsay, Osaka, Oslo, Oxford, LPNHE Paris VI and VII, Pavia, Pennsylvania, NPI Petersburg, Pisa, Pittsburgh, CAS Prague, CU Prague, TU Prague, IHEP Protvino, Rome I, Rome II, Rome III, Rutherford Appleton Laboratory, Irfu Saclay, Santa Cruz UC, Sheffield, Shinshu, Siegen, Simon Fraser Burnaby, SLAC, South Africa, Stockholm, KTH Stockholm, Stony Brook, Sydney, Sussex, AS Taipei, Tbilisi, Tel Aviv, Thessaloniki, Tokyo ICEPP, Tokyo MU, Tokyo Tech, Tomsk, Toronto, Trento, TRIUMF, Tsukuba, Tufts, Udine/ICTP, Uppsala, Ul Urbana, Valencia, UBCVancouver, Victoria, Warwick, Waseda, Washington, Weizmann Rehovot, FH Wiener Neustadt, Wisconsin, Wuppertal, Würzburg, Yale, Yerevan

#### **INAUGURATION OF THE ATLAS EXPERIMENT**

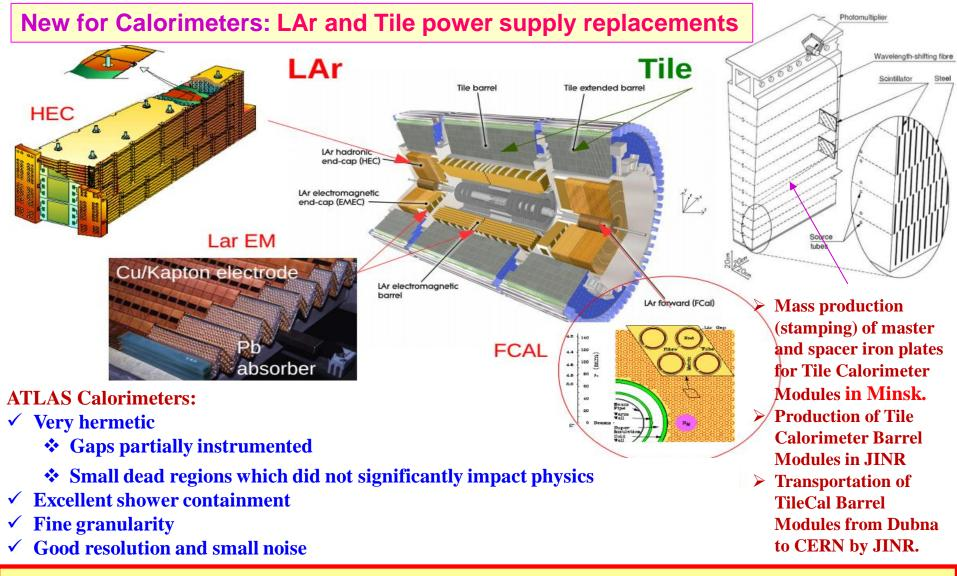


### ATLAS PHASE II UPGRADES FOR HL-LHC (2024-2026)



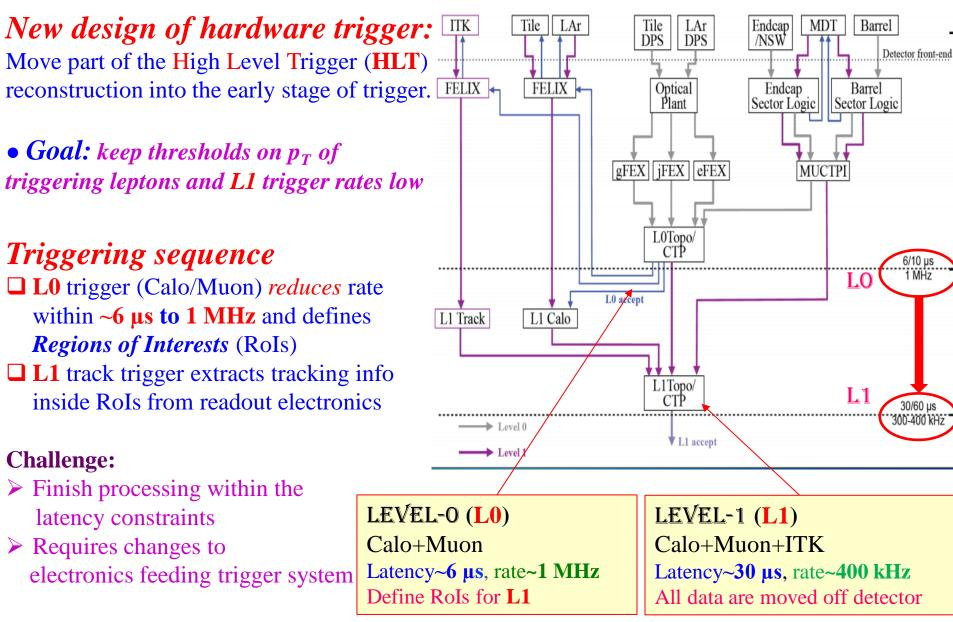
**Refs:** ATLAS Phase II LoI [CERN-LHCC-2012-022]: IDRs and preparation of design choices  $\rightarrow$ Tech. Design Reports-TDRs (end 2016-end 2017); Impact of different cost scenarios on physics/perf. [scoping doc. CERN-LHCC-2015-020] 69

## **UPGRADE OF ATLAS CALORIMETERS FOR HL LHC**



*Test beam study* of new FE and BE electronics for Tile and Lar calorimeters

### TRIGGER/DAQ AT HL-LHC



# METHOD OF LOCAL HADRONIC CALIBRATION

The pion energy reconstruction by the local hadronic calibration method on the basis of the combined test beam data with energy 10–350 GeV ( $\eta$ =0.25) is performed. In this method energies deposited in each cell are weighted. The weights are determined by the Monte Carlo simulation using Calibration Hits software. We have modified this method by applying cuts in weights. The obtained fractional energy resolution with the conventional method of determination of the energy deposit in the dead material between LAr and Tile calorimeters is  $\sigma/E = 67\%/\sqrt{E} \oplus 4\% \oplus 95\%/E$ .

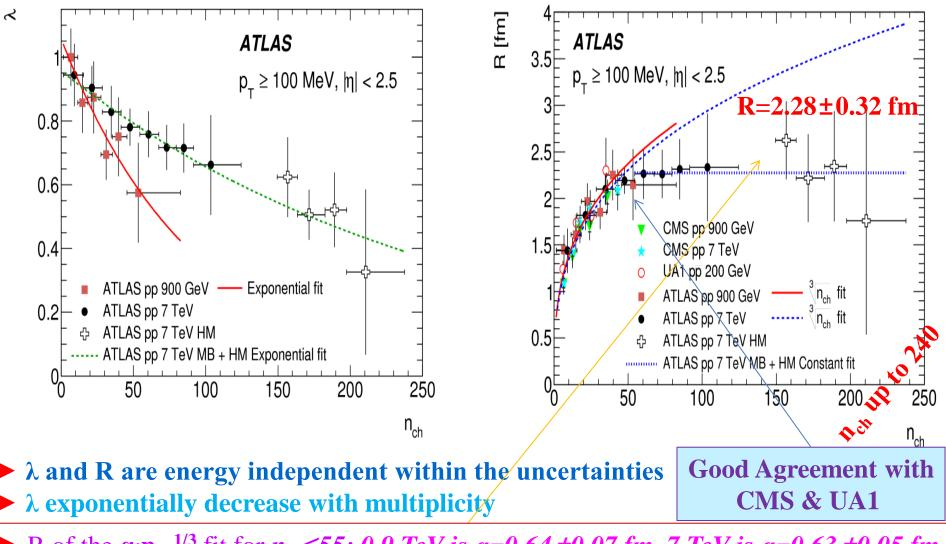
The energy linearity is within  $\pm 1\%$ . We have corrected the cesium mis-calibration of the *Tile*<sub>1</sub> and *Tile*<sub>2</sub> longitudinal samplings. The mean value of energy linearity has been increased by about 1% and becomes equal to  $1.002\pm0.002$ . The energy resolution did not change. We have performed weighting without knowing of the beam energies. In this case the energy resolution shows 9% degradation. Linearity are within  $\pm 1\%$ . We have applied the Neural Networks to the determination of the energy deposit between LAr and Tile calorimeters. The essential improvement of energy resolution is obtained. In this case we have reached the projected energy resolution for hadrons in the ATLAS detector  $\sigma/E = 50 \%/\sqrt{E \oplus 3\%}$ .

Y.Kulchitsky, P.Tsiareshka, J.Khubua, N.Russakovich, V.Shigaev, V.Vinogradov, Pion energy reconstruction by the local hadronic calibration method with ATLAS combined test beam 2004 data, ATL-TILECAL-PUB-2008-009

#### MOTIVATION FOR BOSE-EINSTEIN CORRELATIONS

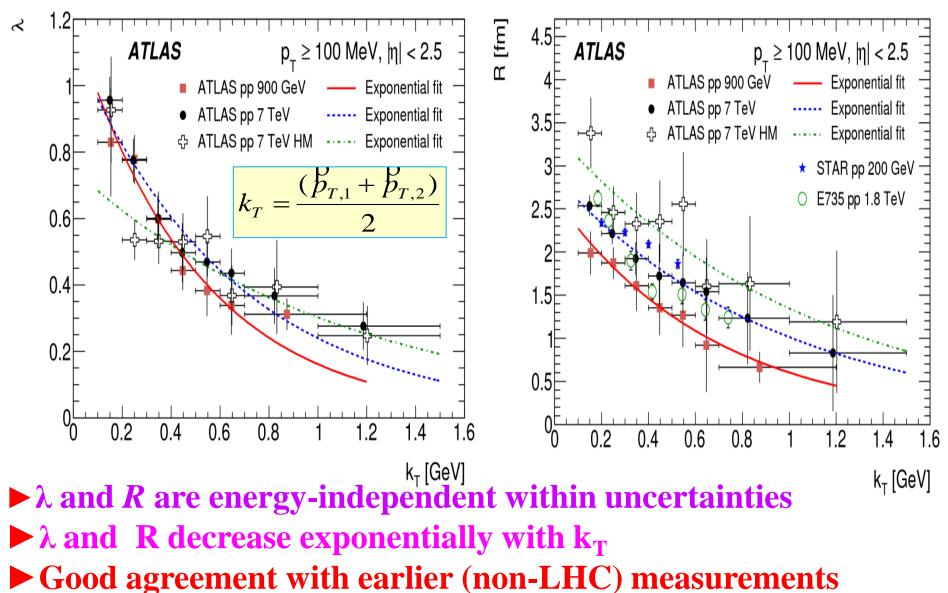
- Sose-Einstein correlations (BEC) represent a unique probe of the space-time geometry of the hadronization region and allow the determination the size and shape of the source from which particles are emitted.
- Studies of the dependence of BEC on particle multiplicity and transverse momentum are of special interest. They help in the understanding of multiparticle production mechanisms.
- High-multiplicity data in proton interactions can serve as a reference for studies in nucleus-nucleus collisions. The effect is reproduced in hydrodynamical and Pomeronbased approaches for hadronic interactions where high multiplicities play a crucial role.

#### MULTIPLICITY DEPENDENCE OF $\lambda$ AND R BEC PARAMETERS EPJC 75 (2015) 466



► R of the  $\alpha \cdot n_{ch}^{1/3}$  fit for  $n_{ch} \le 55$ : 0.9 TeV is  $\alpha = 0.64 \pm 0.07$  fm, 7 TeV is  $\alpha = 0.63 \pm 0.05$  fm ► R is a *Constant* for  $n_{ch} > 55$  at 7 TeV  $R = 2.28 \pm 0.32$  fm observed for the first time

#### BEC PARAMETERS K<sub>T</sub> DEPENDENCE OF $\lambda$ AND R PARAMETERS EPJC 75 (2015) 466

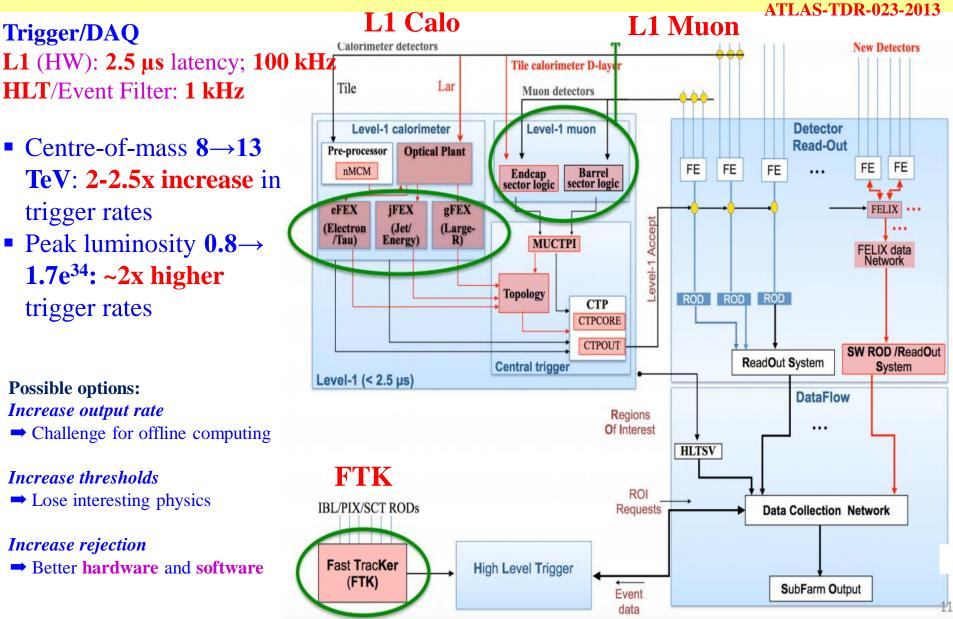


26.02.2018

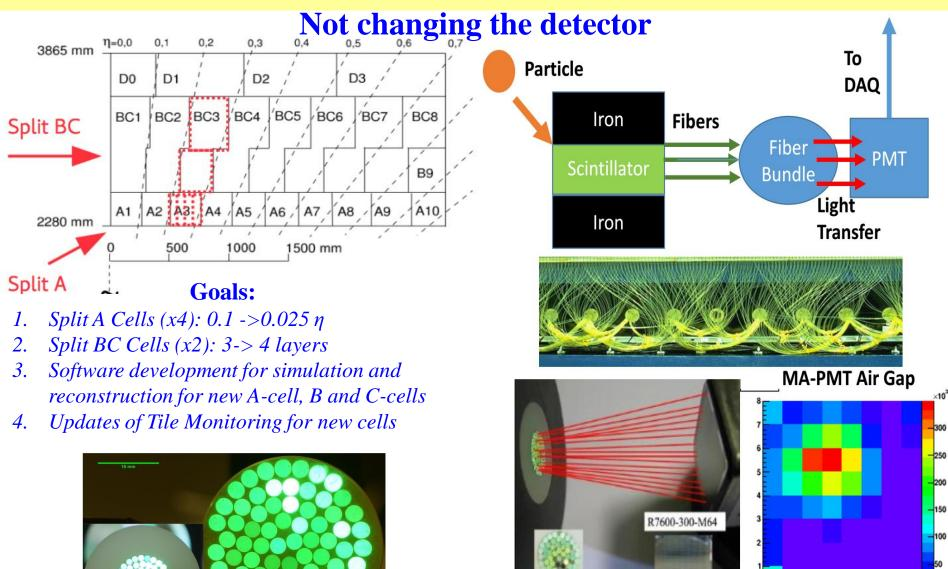
#### TILECAL UPGRADE TASKS FOR IP NASB

- **1. Support** existing and development of **new tools and algorithms** for reconstruction of collisions data in the ATLAS Tile calorimeter.
- **2. Optimization** memory consumption and CPU usage in software used for reconstruction of collisions data in the ATLAS Tile calorimeter.
- **3. Set up and support** online and offline data quality monitoring in the ATLAS Tile calorimeter.
- **4. Set up and support** online data quality monitoring at the Test beam during testing the new digital readout system of the ATLAS Tile calorimeter developed for the High Luminosity LHC.
- **5. Development and support** of regression tests for optimal filtering algorithms used to reconstruct timing and energy information in the ATLAS Tile calorimeter.
- **6. Development** of software for simulation of the high granularity ATLAS Tile calorimeter for HL LHC.
- **7. Coordination** of software development activity in the ATLAS Tile calorimeter.

# ATLAS TRIGGER/DAQ PHASE-I UPGRADE



# TILE CALORIMETER GRANULARITY IMPROVING



days in Belaru

**Current system of collected information** 59 from Tile calorimeter

×10<sup>2</sup>

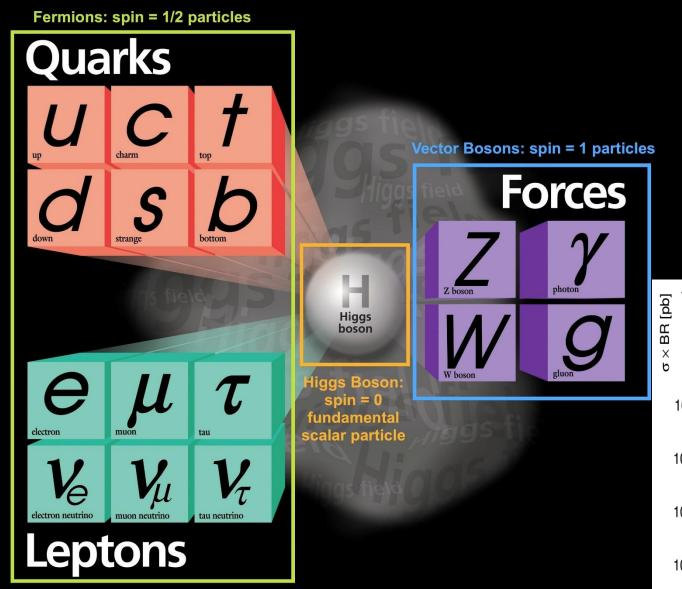
300

200

Fiber Bundle Left, Focon magnification on right

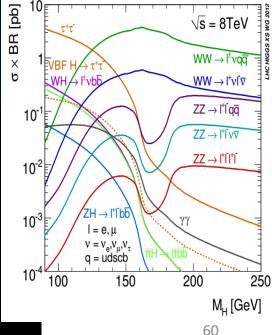
26.

#### STANDARD MODEL



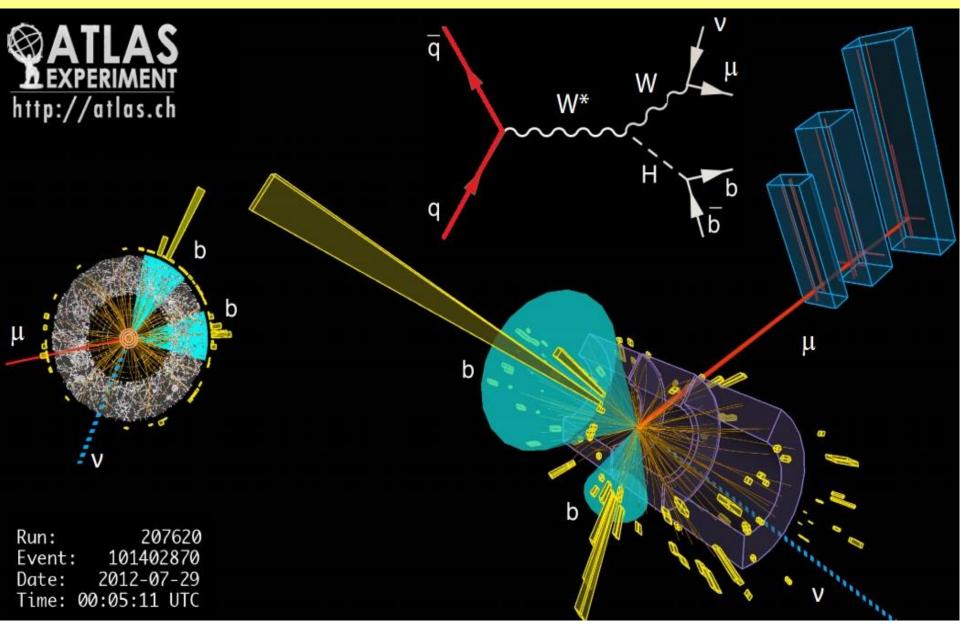
#### Mass of the **Higgs boson** was not predicted!

**Higgs Decay Channels** prediction for Higgs boson mass from 90 to 250 GeV

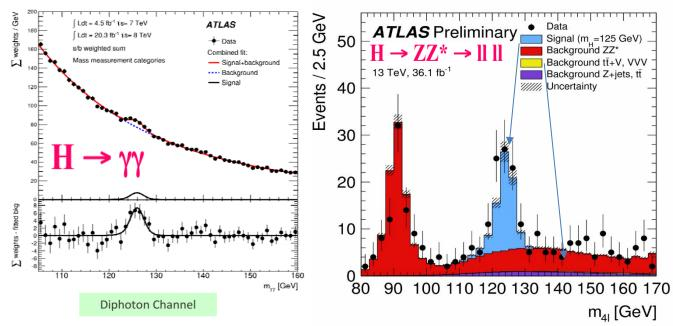


60

#### HIGGS BOSON PRODUCTION: $QQ \rightarrow W^* \rightarrow WH$ , $W \rightarrow \nu\mu$ , $H \rightarrow BB$



### DISCOVERY OF HIGGS BOSON PRD 90, 052004 (2014)



Chin. Phys. C. **38**, 090001 (2014) and 2015 update

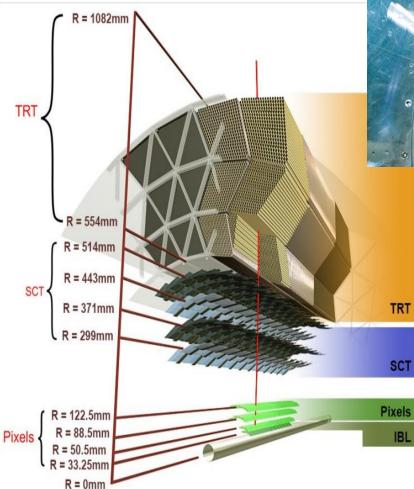
Distribution of the invariant mass of the four leptons selected in the ATLAS measurement of  $H \rightarrow ZZ$  $\rightarrow 41$  using the full 2015+ 2016 data set. The Higgs boson corresponds to the excess of events with respect to the non resonant ZZ\* background observed at 125 GeV.

The discovery of a **Higgs boson** in 2012 by the ATLAS and CMS experiments marked a milestone in the history of particle physics. It confirmed a long-standing prediction of the Standard Model, the theory that comprises our present understanding of elementary particles and their interactions. With the huge amount of proton–proton collisions delivered by the LHC in 2015 and 2016 at the increased collision energy of 13 TeV, ATLAS has entered a new era (Higgs boson property measurements. The new data allowed ATLAS perform measurements of inclusive and differential cross sections using the "golden" H->ZZ\*->41 decay.

H <sup>0</sup>	J = 0
	Mass $m = 125.09 \pm 0.24$ GeV
H <sup>0</sup>	Signal Strengths in Different Channels
	Listings for the latest unpublished results. Combined Final States = $1.17 \pm 0.17$ (S = 1.2) $WW^* = 0.81 \pm 0.16$ $ZZ^* = 1.15^{+0.27}_{-0.23}$ (S = 1.2) $\gamma\gamma = 1.17^{+0.19}_{-0.17}$ $b\overline{b} = 0.85 \pm 0.29$ $\mu^+\mu^- < 7.0$ , CL = 95% $\tau^+\tau^- = 0.79 \pm 0.26$ $Z\gamma < 9.5$ , CL = 95% $t\overline{t}H^0$ Production = $2.5^{+0.9}_{-0.8}$ 62

# INNER DETECTORS (ID)

#### ATLAS tracking detectors: Pixels, SCT & TRT



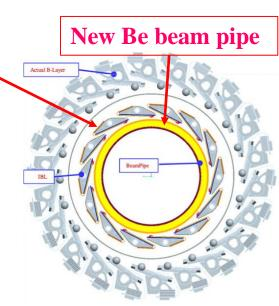


New innermost 4-th

 layer for the Pixel
 detector [IBL =
 Insertable B-Layer]

 Required complete
 removal of the ATLAS

 Pixel volume
 IBL fully operational



Two times better tracks impact parameters resolution at 13 TeV!

### VERY-HIGH-MULTIPLICITY CHARGED-PARTICLE EVENT IN ATLAS



High-multiplicity event with 319 reconstructed tracks. The shown tracks are from a single vertex and have  $p_T > 0.4$  GeV

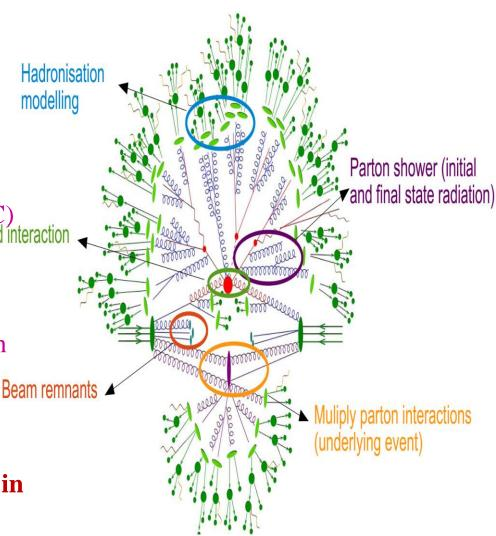
# 319 reconstructed charged-particles!



Run: 312837 Event: 135456971 2016-11-14 07:42:28 CEST

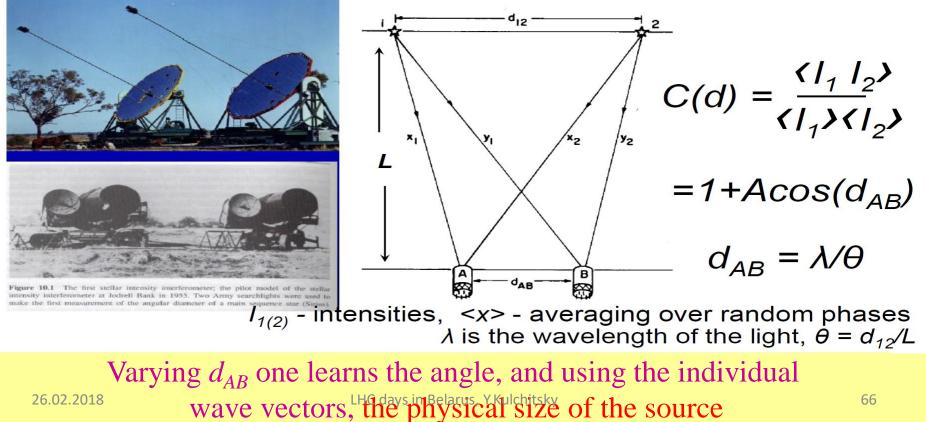
## STUDY OF MINIMUM-BIAS EVENTS WITH ATLAS

- **Understanding of soft-QCD interactions has direct impact on**
- 1. precision measurements,
- 2. searches for new physic
- Charged-particle distributions in pp interactions at 0.9 – 13 TeV
- Bose-Einstein correlations (BEC) Hard interaction represent a unique probe of the spacetime geometry of the hadronization region and allow the determination the size and shape of the source from which particles are emitted.
- Underlying events distributions in pp interactions
- **Provides insight into strong interactions in non-perturbative QCD regime:** 
  - Soft QCD results used in Monte-Carlo generators tuning,
  - Low energy QCD description essential for simulating multiple pp interactions



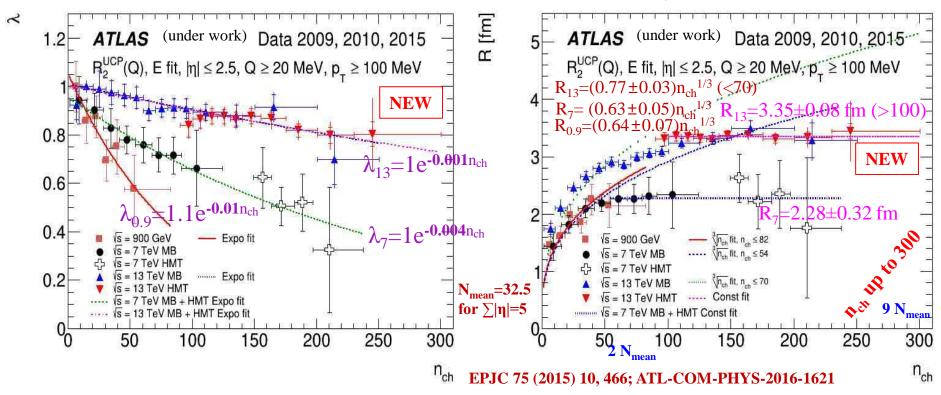
#### **BOSE-EINSTEIN CORRELATIONS AND** HANBURY BROWN - TWISS INTERFEROMETRY

Bose-Einstein correlations (BEC) are often considered to be the analogue of the Hanbury Brown and Twiss effect in astronomy, describing the interference of incoherently-emitted identical bosons. Intensity interferometry of photons in radio-astronomy: measures angular diameter of two stars, so the physical size of the source



#### BOSE-EINSTEIN CORRELATIONS AT 0.9 –13 TEV IN ATLAS

IP NASB (Minsk) & JINR (Dubna) & Comenius University (Bratislava)

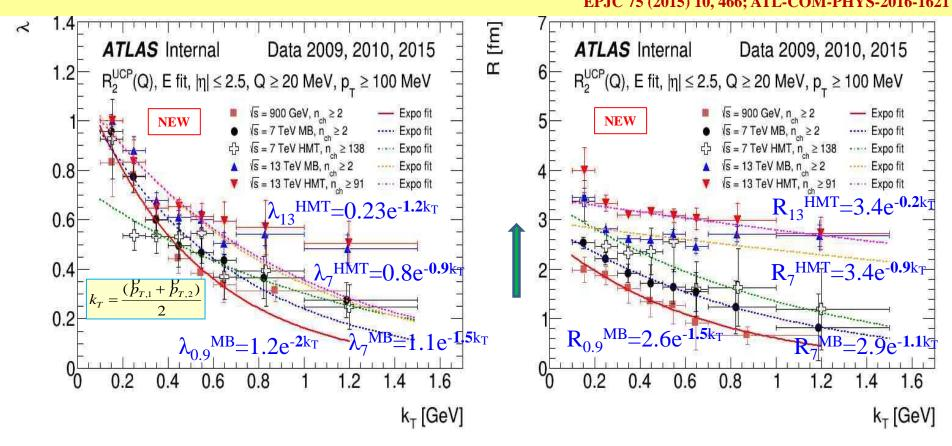


The results for Bose-Einstein Correlations for pairs of like-sign charged particles measured in the kinematic range  $p_T > 100$  MeV and  $|\eta| < 2.5$  in pp collisions at energy 0.9 - 13 TeV

The multiplicity dependence of the BEC parameters characterizing the *correlation strength* and the *correlation source size* are investigated for multiplicities of up to *very-high number of charged-particles*, n<sub>ch</sub> ≈ 300

A saturation effect in the multiplicity dependence of the correlation source-size parameter is for the first time observed using the minimum-bias and high-multiplicity tracks 7, 13 TeV data 26.02.2018
LHC days in Belarus, Y.Kulchitsky
67

#### K<sub>T</sub> DEPENDENCE OF BEC PARAMETERS AT 0.9 –13 TEV EPJC 75 (2015) 10, 466; ATL-COM-PHYS-2010

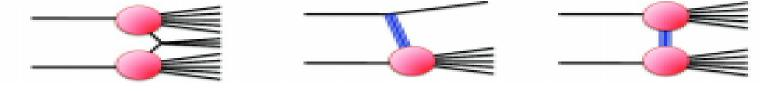


The λ values are (trigger) multiplicity-independent within uncertainties at 13 TeV

The R values increase with increasing (trigger) multiplicity region
 The λ values decrease exponentially with k<sub>T</sub>
 The R values decrease exponentially with k<sub>T</sub>
 LHC days in Belarus, Y.Kulchitsky

#### CHARGED-PARTICLE DISTRIBUTIONS AT 13 TEV PL B758 (2016) 67–88, Eur.Phys.J. C 76 (2016) 502

The composition of inelastic p-p collisions: Statistics: 9 million inelastic interactions



Non-diffractive





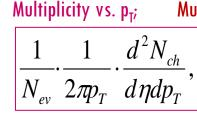
**Perturbative QCD** describes only the hard-scattered partons, all the rest is predicted with **phenomenological models**.

**ND:** QCD motivated models with many parameters; **Background** when >1 interactions per bunch crossing; **SD+DD** not well constrained by models. **Strange baryons** with  $30 < \tau < 300$  ps are excluded.

**<u>Task:</u>** measure spectra of primary charged particles corrected to hadron level.

Multiplicity vs.ŋ;

 $\frac{1}{N_{ch}}\cdot\frac{dN_{ch}}{d\eta},$ 

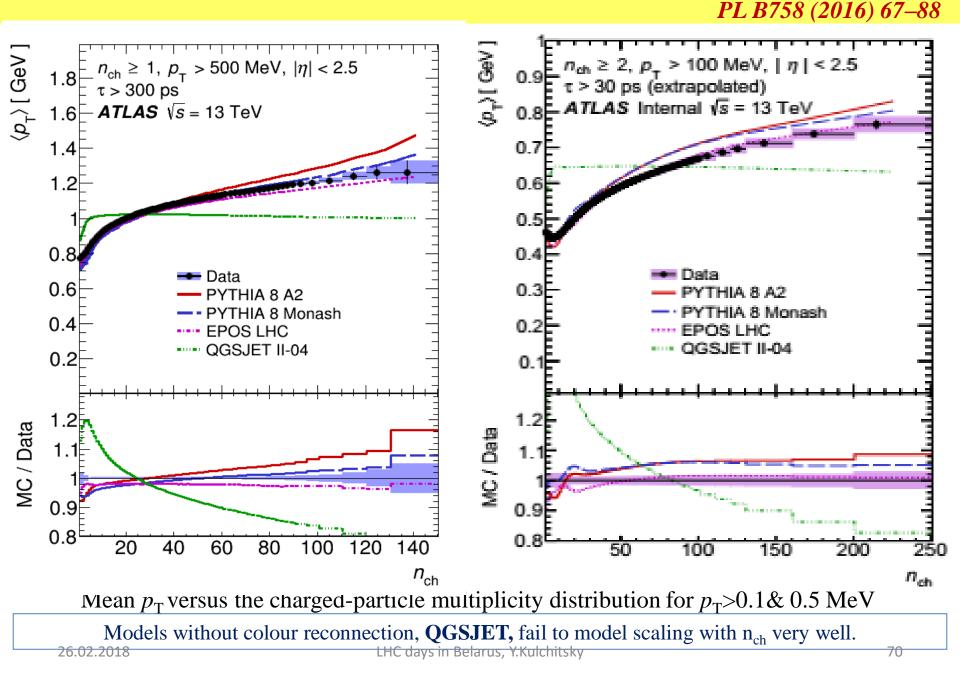


Multiplicity distributions

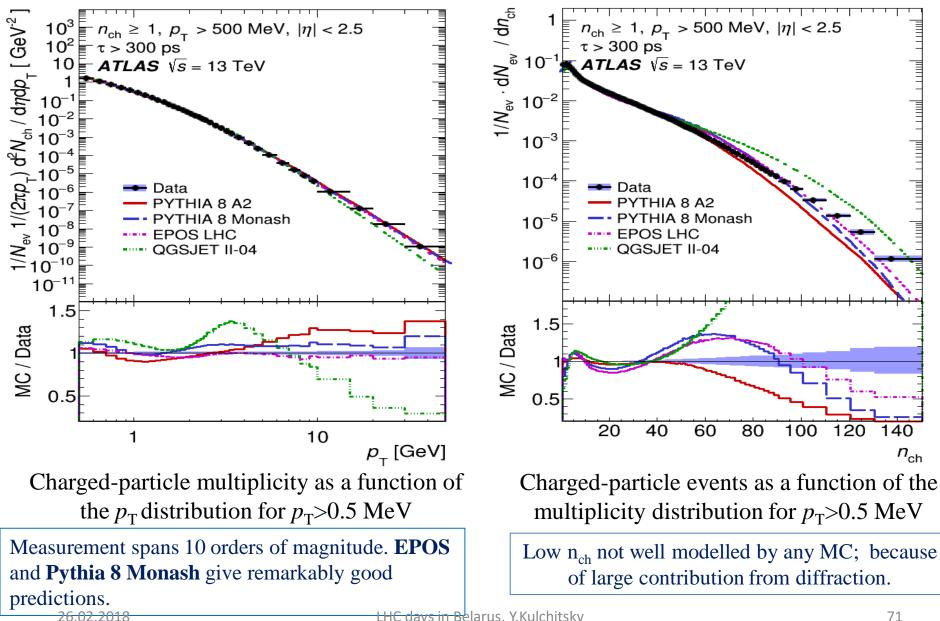
$$\frac{1}{N_{ev}} \cdot \frac{dN_{ev}}{dn_{ch}}, \quad \langle p_T \rangle \text{ vs. } n$$

Measurement – do not apply model dependent corrections and allow to tune models to data measured in well defined kinematic range.

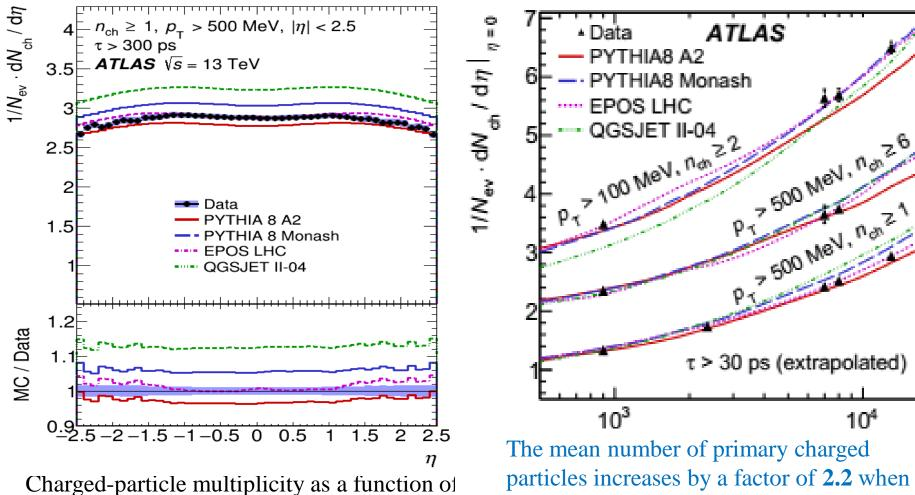
### AVERAGE TRANSVERSE MOMENTUM DISTRIBUTION



# CHARGED-PARTICLE MULTIPLICITIES VS P<sub>T</sub> AND MULTIPLICITY PL B758 (2016) 67-88



CHARGED-PARTICLE MULTIPLICITIES VS η AND ENERGY PL B758 (2016) 67–88, Eur.Phys.J. C 76 (2016) 502



the  $\eta$  distribution for  $p_T > 0.1 \& 0.5 \text{ MeV}$ 

The same shape in Models but different normalisation. **EPOS** and **Pythia8 Monash & A2**  $(p_T \ge 500 \text{ MeV})$  give remarkably good predictions. Be particles increases by a factor of **2.2** when  $\sqrt{s}$  increases by a factor of about **14** from **0.9** to **13 TeV**. EPOS and Pythia 8 A2 describe the dependence on  $\sqrt{s}$  very well, while Pythia 8 Monash and QGSJET-ii predict a steeper rise in multiplicity with  $\sqrt{s}$ .

### **ATLAS COLLABORATION PUBLICATIONS**

#### Citations Summary

Sitations Summary	Citeable papers	Published only
Number of papers analyzed:	722	650
Number of citations:	70926	66575
Citations per paper (average):	98.2	102.4
h <sub>HEP</sub> index [?]	123	122

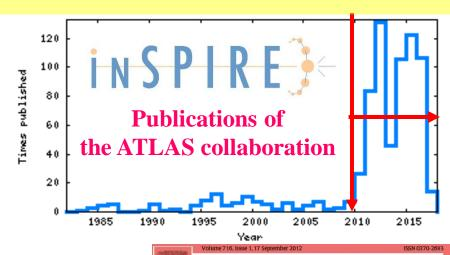
The h-index (or simply, 'h') is defined as the number of papers with citation number higher or equal to h.

Breakdown of papers by citations:	Citeable papers	Published only	
Renowned papers (500+)	17	13	
Famous papers (250-499)	25	25	
Very well-known papers (100-249)	122	121	
Well-known papers (50-99)	162	161	
Known papers (10-49)	263	258	
Less known papers (1-9)	91	60	
Unknown papers (0)	42	12	

1. ATLAS Collaboration, Observation of a new particle in the search for the Standard Model Higgs boson with the ATLAS detector at the LHC, Phys. Lett. B716 (2012) 1-29,

**Cited by 7218** 

- ATLAS Collaboration. The 2. ATLAS Experiment at the CERN Large Hadron Collider, 437 pp., JINST 3 (2008) S08003, Cited by 5467
- ATLAS Collaboration, The 3. ATLAS Simulation Infrastructure, 53 pp., Eur. Phys. J. C70 (2010) 823-874. Cited by 1565



CMS

130 140

A STATE OF A

PHYSICS LETTERS B

ATLAS

SciVerse ScienceDirect

2011-12

√s = 7-8 TeV

m. [GeV]

http://www.elsevier.com/locate/physic

# **BONUS: PHYSICS MOTIVATION AT HL-LHC**

### **Electroweak symmetry Breaking**

- Beyond the Standard Model Higgs precision measurements (coupling and min-CP 1. **Higgs sector** (search for deviations quantum numbers) from SM)
- **Higgs rare and invisible deeays** (H-> $\mu\mu$ , H->Z $\gamma$ ,...) 2. Precisi
- **Top Yukawa coupling** (SH) 3.
- **Higgs self coupling** 4.

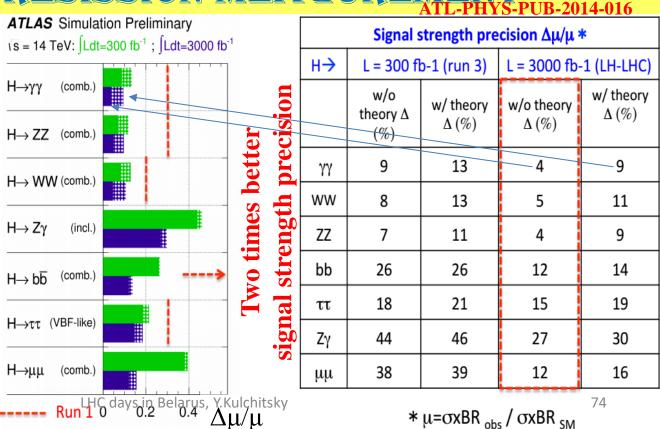
**D**ark matter SUSY

**Exotics** 

# HIGGS PRESISSION MEAGUREMEN

# At HL-LHC:

- **100 million** SM Higgs bosons
- ~4-5% precision for main channels
- ~10-20% precision for rare modes
- will be able to quantify small deviations from the SM
- **3-4 times** more sensitivity in direct searches for additional Higgs bosons than at LHC 26.02.2018



# **BONUS: EXOTIC & SUSY MOTIVATION AT HL-LHC**

Heavy Kaluza–Klein gluons, g<sub>KK</sub>, as produced in Randall– Sundrum (RS) models with a single warped extra dimension **ATL-PHYS-PU** 

ATL-PHYS-PUB-2013-003, ATL-PHYS-PUB-2014-007

### **ATLAS Mass reach for Exotic signatures**

ATLAS @14 TeV		g <sub>ĸĸ</sub> → t t RS 95% CL limit	Dark matter M* 5σ discovery
300 fb <sup>-1</sup>	6.5 TeV	4.3 TeV	2.2 TeV
3000 fb <sup>-1</sup>	7.8 TeV	6.7 TeV	2.6 TeV

ATL-PHYS-PUB-2013-011, ATL-PHYS-PUB-2014-010, ATL-PHYS-PUB-2015-032

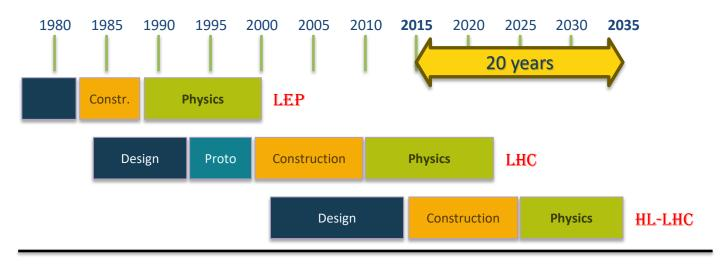
	ATLAS Mass reach for SUSY particles						
ATLAS projection	gluino mass	squark mass	stop mass	sbottom mass	χ <sub>1</sub> + mass WZ mode	χ <sub>1</sub> + mass WH mode	
300 fb <sup>-1</sup>	2.0 TeV	2.6 TeV	1.0 TeV	1.1 TeV	560 GeV	None	
3000 fb <sup>-1</sup>	2.4 TeV	3.1 TeV	1.2 TeV	1.3 TeV	820 GeV	650 GeV	

Significant increase in mass reach for Exotics and SUSY signatures at HL-LHC (3000 fb<sup>-1</sup>) 75

### **BONUS:** CERN CIRCULAR COLLIDERS + FUTURE CIRCULAR COLLIDER (FCC)

### Challenge against time...

*1.* Detector degradation and ageing  $\rightarrow$  **inject new technologies** 



### Challenge against time...

2. Developer community need to transfer knowledge to the next generation

3. Develop HL-LHC detectors not forgetting what will come NEXT

#### FUTURE CIRCULATED COLLIDER

Design	Proto	Construction	Physics
--------	-------	--------------	---------

"Preparation of CERN's future: design studies for future accelerators: CLIC, FCC (includes HE-LHC)"

LH CERN DG Fabiola Gianotti 23/06/2016<sup>51</sup>

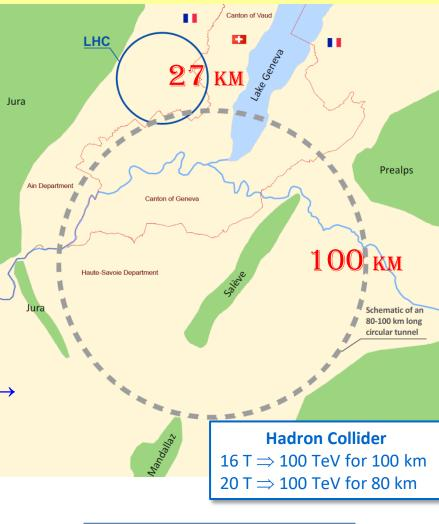
# **BONUS:** FCC INFRASTRUCTURE & OPERATION

### **Future Circulated Collider (FCC) performance**

- Center of mass energy: 100 TeV
- > Peak luminosity ultimate:  $\leq 30 \times 10^{34}$
- Bunch Crossing <5 ns</p>
- Integrated luminosity ultimate ~1000 fb<sup>-1</sup> (average per year)
- > 25 years operation, leading to  $\sim 20 \text{ ab}^{-1}$

# **Consequence on detectors**

- > Boosted objects  $\rightarrow$  up to  $|\eta|=6$  coverage
- ➢ High pileup and fast Bunch-Crossing (BC) → very fast and granular detectors
- > Momentum resolution  $\approx 15\%$  at  $p_T = 10$  TeV
- ~1 ns sharp Bunch-Crossing Identification (BCID)
- Particle flow capability for calorimeters with high granularity 25 mrad<sup>2</sup>
- $\succ Fine timing against pileup \rightarrow <_{LI} 100, sps_{Belarus, Y.Kulchitsky}$



Unit	Symbol	cm <sup>2</sup>	
femtobarn	fb	10 <sup>-39</sup>	
attobarn	ab	10 <sup>-42</sup>	77

# THANK YOU VERY MUCH FOR ATTENTION!

### WELCOME TO THE IP NASB TEAM (MINSK ACADEMY) AT THE ATLAS EXPERIMENT AT LHC



ATLAS : A Toroidal LHC Apparatus, Voilà qui résume trop brièvement la constitution de cette machine unique. Un squelette cylindrique géant, un cœur de pixels, des entrailles en calorimètres, une peau de chambres à muons, baignant ans un champ magnétique tense.

Un encastren systèmes, com russes, dont nécessité rinventivité

