

The ENUBET neutrino beam

ENUBET is

 a narrow band beam at the GeV scale with a superior control of the neutrino flux, flavor and energy of the neutrinos produced at source

It is designed for

• a new generation of short-baseline experiments and a 1% precision measurement of the v_e and v_μ neutrino cross sections

We present at ICHEP 2018

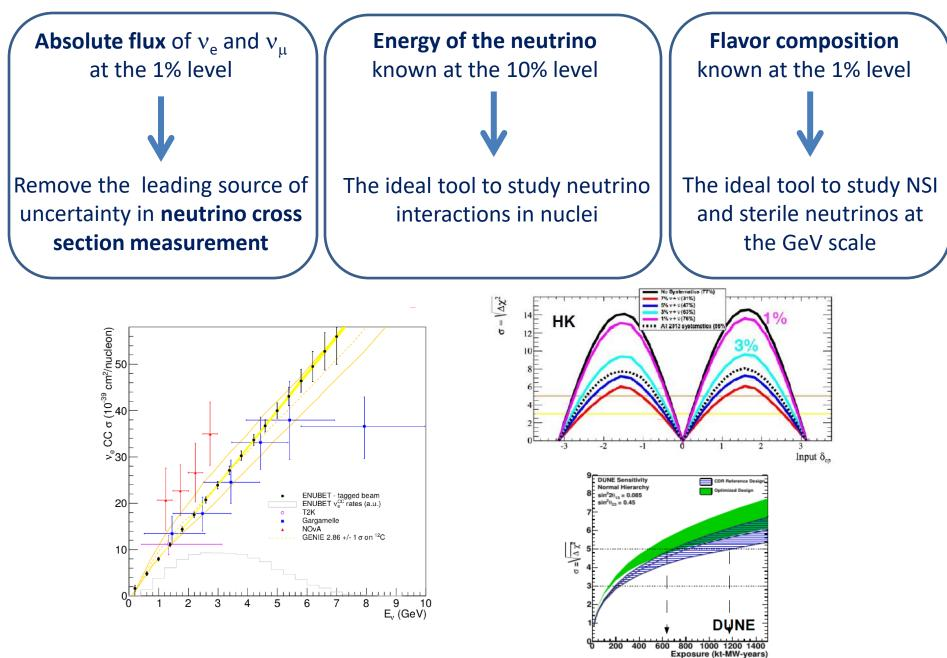
- the first end-to-end simulation of the ENUBET beamline
- the updated physics performance
- the latest results on the design and construction of the beamline instrumentation

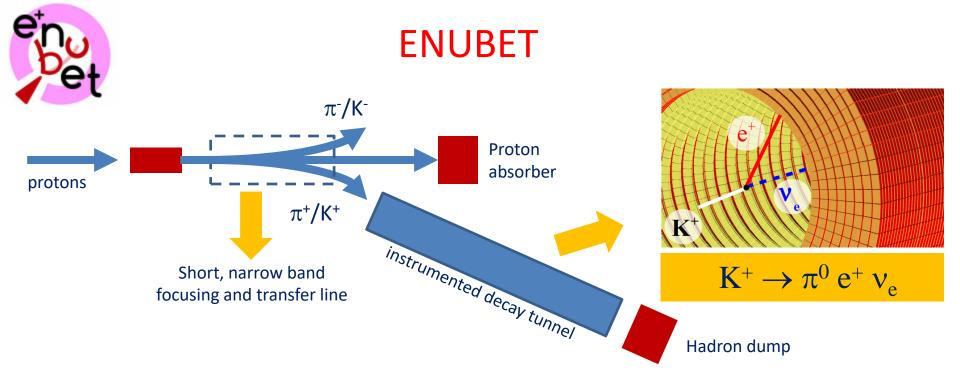
erc HORIZ ON 2020

F. Terranova (Univ. of Milano-Bicocca and INFN) on behalf of the ENUBET Collaboration

This project has received funding from the European Research Council (ERC) under the European Union's Horizon 2020 research and innovation programme (grant agreement No 681647).

A narrow-band beam for the precision era of $\boldsymbol{\nu}$ physics

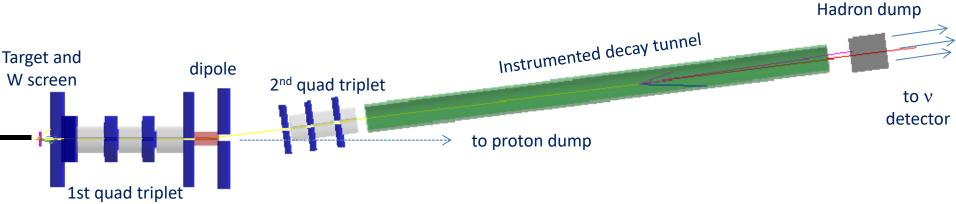




Goal: demonstrate the technical feasibility and physics performance of a neutrino beam where **lepton production at large angles is monitored at single particle level** \Rightarrow direct measurement of the flux



The ENUBET beamline



- <u>Proton driver</u>: CERN SPS (400 GeV), Fermilab Main Ring (120 GeV), JPARC (30 GeV)
- <u>Target</u>: 1 m Be, graphite target. FLUKA 2011 (+check with hadro-production data)
- <u>Focusing</u>
 - [Horn: 2 ms pulse, 180 kA, 10 Hz during the flat top] [not shown in figure]
 - Static focusing system: a quadrupole triplet before the bending magnet
- <u>Transfer line</u>:
 - Optics: optimized with TRANSPORT to a 10% momentum bite
 - Particle transport and interaction: full simulation with G4Beamline
 - All normal-conducting, numerical aperture <40 cm, Two quadrupole triplet, one bending dipole
- Decay tunnel
 - Radius: 1m. Length 40 m [re-optimized after beam envelope determination]
 - Low power hadron dump at the end of the decay tunnel
- <u>Proton dump</u>: position and size under optimization (in progress)

Yields (ref: CERN SPS, 400 GeV)

Focusing system	π/pot (10 ⁻³)	K/pot (10 ⁻³)	Extraction lenght	π/cycle (10 ¹⁰)	K/cycle (10 ¹⁰)	Proposal ^(c)
Horn	97	7.9	2ms ^(a)	438	36	x2
No horn	19	1.4	2 s ^(b)	85	6.2	x5

(a) 2 ms at 10 Hz during the flat top (2 s) to empty the accelerator after a super-cycle: this extraction scheme is currently under test at CERN

(b) Slow extraction. Detailed performance and losses currently under evaluation at CERN (c) A. Longhin, L. Ludovici, F. Terranova, EPJ C75 (2015) 155

Advantages of the static extraction:


- No need for fast-cycling horn
- Strong reduction of the rate in the instrumented decay tunnel
- Possibility to monitor the muon rate after the dump at 1% level (flux of ν_{μ} from pion decay) [NEW: under evaluation]
- Pave the way to a «tagged neutrino beam», namely a beam where the neutrino interaction at the detector is associated in time with the observation of the lepton from the parent hadron in the decay tunnel

Instrumentation of the decay tunnel

e⁺/π⁺/μ separation Longitudinally segmented calorimeters

- 5-layer shashlik option (Proposal)
- 3-layer with lateral readout of light

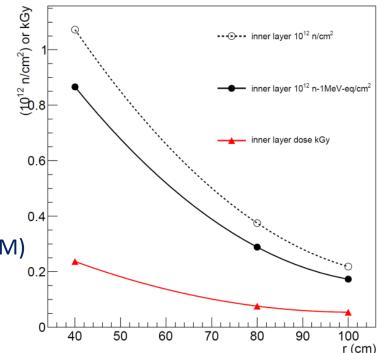
e⁺/γ separation Rings of 3 x 3 cm^2 pads of plastic scintillator located in the innermost part of the calorimeter **(photon veto)**



Full evaluation of doses performed in 2017 Design optimized for these doses Granularity: 3x3x10 cm³ «Ultra Compact Modules» (UCM)

G. Ballerini et al., JINST 13 (2018) P01028A. Coffani et al., arXiv:1801.06167





Particles in the decay tunnel

ate (Hz/cm²)

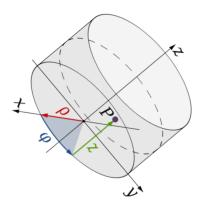
10⁶

Static focusing system, 4.5 10¹³ pot in 2 s (400 GeV)

Calorimeter 1 m from the axis of the tunnel (ρ_{inner} =1.00 m) Three radial layers of UCM (ρ_{outer} =1.09 m)

10 104 15000 Rate on the tagger surface - primary particles rate (Hz/cm²) All particles 10 10 104 20000 z (mm) Rate on the tagger surface - secondary particles All particles rate (Hz/cm² 10 15000 rodoc z (mm) All events 104 10^{3} 10² 120 180 200 20 40 60 80 100 140 160

Rate as a function of the azimuthal angle ϕ in the tunnel

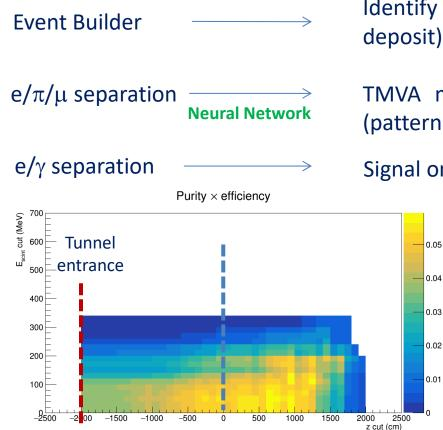


 ϕ (deg)

Positron identification from K decay

Full GEANT4 simulation of the detector, validated by prototype tests at CERN in 2016-2018. The simulation include particle propagation and decay, from the transfer line to the detector, hit-level detector response, pile-up effects.

Analysis chain



Identify the seed of the event (UCM with large energy deposit) and link neighboring modules

TMVA multivariate analysis based on 5(+6) variables (pattern of the energy deposition in the calorimeter)

Signal on the tiles of the photon veto

after E an	_	
8 _{geom}	0.36	
8 _{sel}	0.55	
8 _{tot}	0.20	
purity	0.26	
S/N	0.36	p-cut 0.46

Instrumenting half of the decay tunnel we identify positrons from K decay at single particle level with a S/N = 0.46

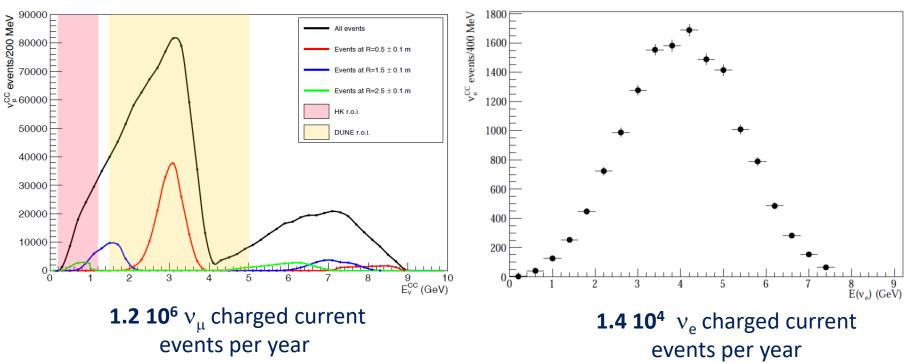
0.03

0.02

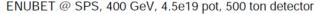
0.01

Neutrino events per year at the detector

Detector mass: 500 tons (e.g. Protodune-SP or DP @ CERN, ICARUS @ Fermilab) **Baseline** (i.e. distance between the detector and the beam dump) : 50 m **Integrated pot**: 4.5 10¹⁹ at SPS (6 months in dedicated mode, ~1 year in shared mode) or, equivalently, 1.5 10²⁰ pot at the Fermilab Main Ring. Warning: detector response not simulated!

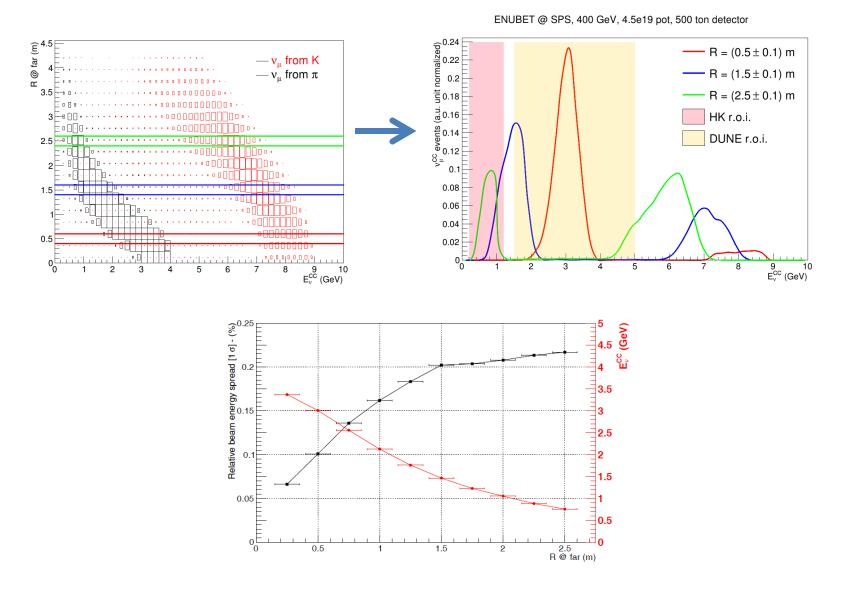


ENUBET @ SPS, 400 GeV, 4.5e19 pot, 500 ton detector



ν_{μ} CC events at the ENUBET narrow band beam

The neutrino energy is a function of the distance of the neutrino vertex from the beam axis (R). The beam width at fixed R (\equiv neutrino energy resolution at source) is 8-22%



Conclusions

- ENUBET is a narrow band beam with a high precision monitoring of the flux at source (1%), neutrino energy (20% at 1 GeV → 8% at 4 GeV) and flavor composition (1%)
- In the last year, we
 - provided the first **end-to-end simulation** of the beamline
 - proved the feasibility of a purely static focusing system (10⁶ v_{μ} CC per year, 10⁴ v_{e} CC per year with a 500 ton detector)
 - identified the best options for the instrumentation of the decay tunnel (shashlik and lateral readout: final decision in 2019)
 - completed the **full simulation of the positron reconstruction**: the results confirm that monitoring at the single particle level can be performed with S/N = 0.5
- We are proceeding toward the Conceptual Design (2021) that will include the full assessment of the systematics, the monitoring of the other decay modes of K and of pions, the outline of the physics performance for cross-section measurement and cost estimates

The ENUBET technique is very promising and the results we got in the last twelve months exceeded our expectations.

We look forward to seeing ENUBET up and running in the DUNE/HyperK era!