

Lepton Photon 2019

Status Report

William Trischuk August 7, 2019























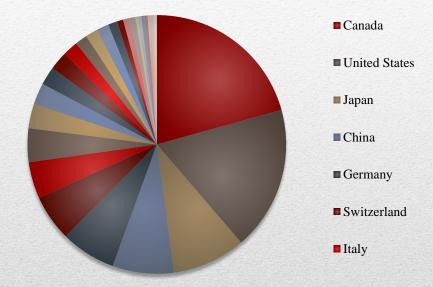




Attendance by country

Delegates
54
47
24
20
18
15
12
11
8
7
6
6
5
4
4
4
3
2
2
2
1
1
1
1
1
1
1

<u>LP2*I9</u>



Total: ~265

cf: LP2017: 235

LP2015: 236

LP2013: 224

LP2011: ~190?

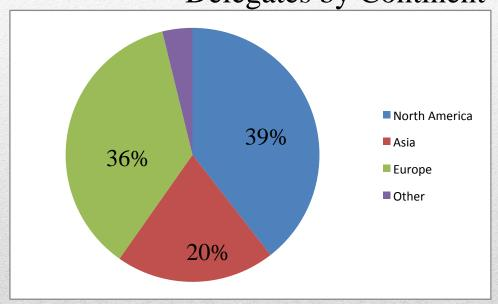
LP2009 (DESY) -- big



Plenary Speakers

- 22 Americas
- 15 Europe
- 9 Asia

Delegates by Continent

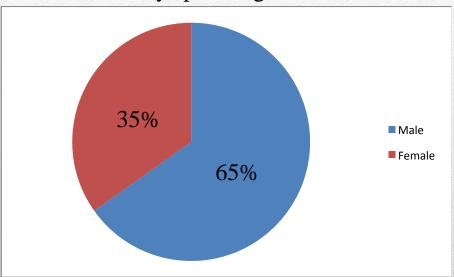


Regional representation

<u>LP2*I9</u>

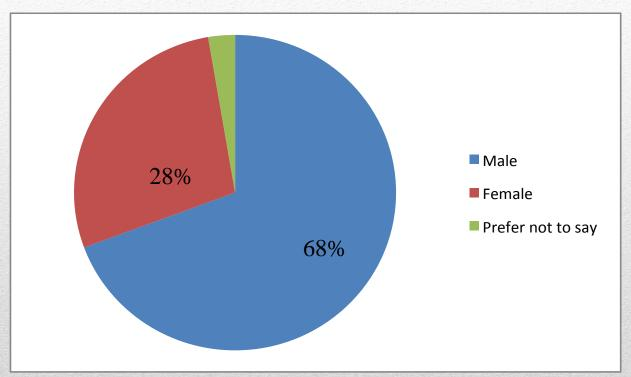
Plenary speaker genders

- 46 Plenaries (cf. 60 previously)
- 78 Parallels
- 76 +/- 2 Posters



Plenaries/Parallels/Posters

<u>LP2*19</u>

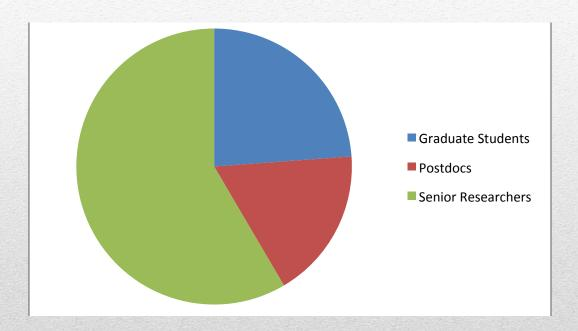


Delegate gender

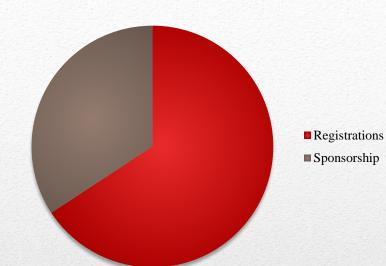
<u>LP2*I9</u>

Junior delegates given lower registration fees:

\$700CAD for full delegates \$450CAD for student/postdocs



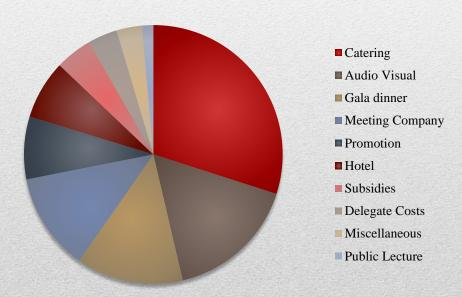
Delegate generation



\$222k CAD

<u>LP2*19</u>

\$217k CAD



Budget