

1

# **PMD** Software Status

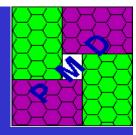
## Zubayer Ahammed (For PMD) VECC, Kolkata

October,2007

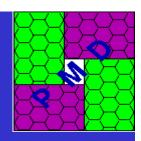


## **Outline**:

Geometry
Raw data
Reconstruction
ESD/QA
AOD
Calibration
Alignment
Event Display
Documentation

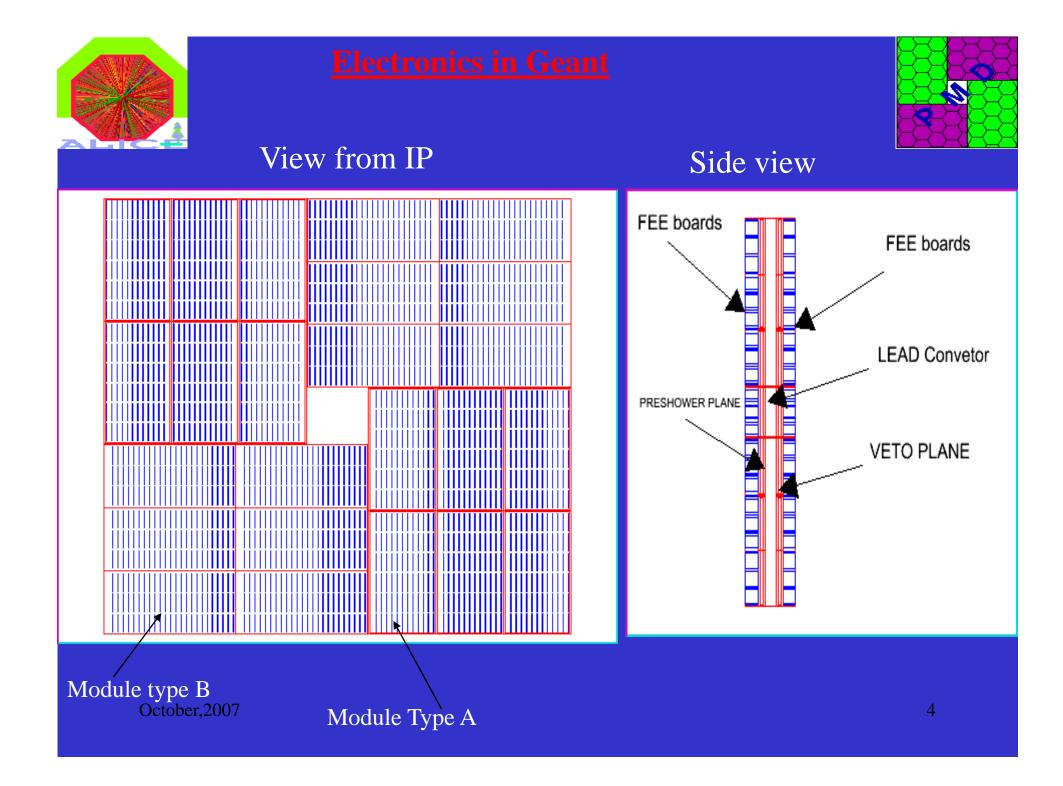






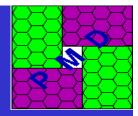
## Geometry

October,2007





Code Status:



Code for Geometry with FEE boards exists.

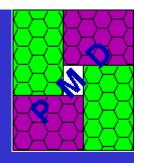
#### Ongoing work:

Cables will not be in front of the detector. Thick cables are always on the sides. We will have Cables included in geometry. Work already started and in progress. PMD Support structure will also be included.

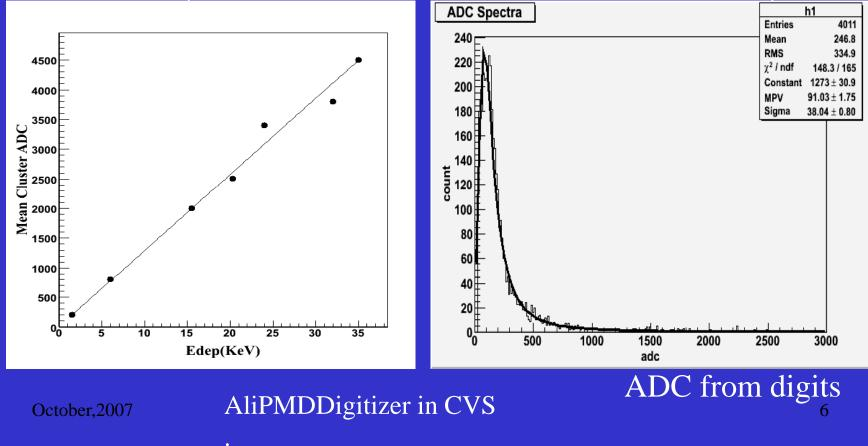
Time : will be finished after installation(20 days).



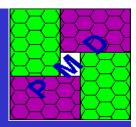
## **SDigit and Digit**



- Taken care of by AliPMDDigitizer.
- Geant Energy deposition is converted into a 12 bit ADC (Information from 2003 and 2006 Test Beam ).







# **RAW DATA**

October,2007

7



#### **Number of DDL**

Geant simulation with  $dN/d\eta = 4K$ 

Considering 250 words per patch bus (*read out time and the bus length*)

#### •Preshower plane:

12 FEE boards per chain, 6 chains per Module, 36 chains -1 crocus Total number of DDL = 4

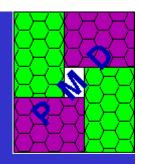
#### •CPV plane

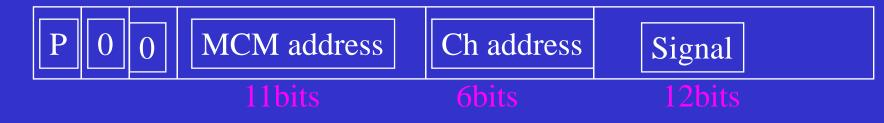
For module type A(12 in total):
24 FEE boards per chain, 3 chains per module
For module type B(12 in total):
24 FEE boards for 2 chain,
12 FEE boards for 2 chain
42 chains - 1 CROCUS, Total number of DDL=2



### DDL Data

Two blocks of data Each block of data contains 8 Block Header words 10 DSP Header words 4 PatchBus Header Words Loop over data words





If the number words are odd, one word is added in the end



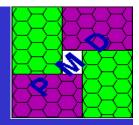
## **Reconstruction**

- PMD data is not pedestal subtracted
- Needs pedestal subtraction before reconstruction
- There will be a separate pedestal data file
- Extract the mean and rms and put it in OCDB
- Extract the numbers from OCDB and keep it in the memory
- Subtract it channel-wise in every event

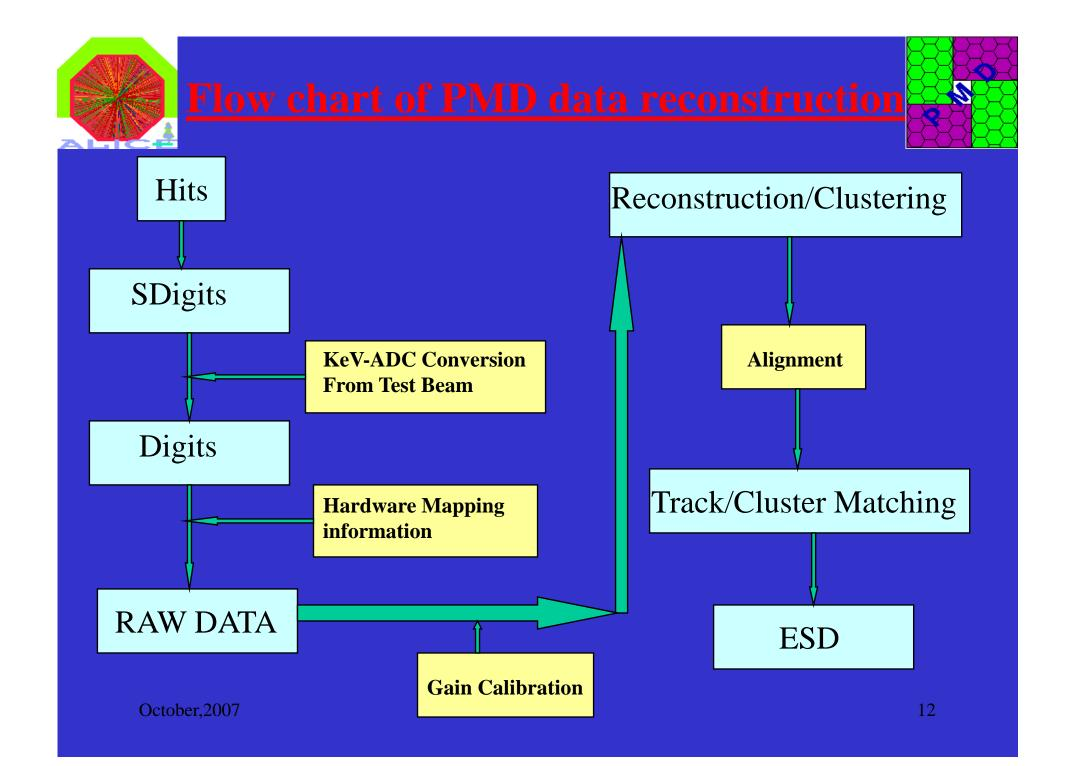
We have implemented the pedestal information in AliRoot Framework. AliPMDPedestal.cxx and AliPMDPedestal.h in cvs.

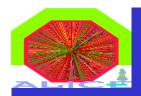


#### **Reconstruction**

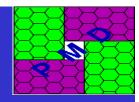


- For PMD, reconstruction is simply doing the clustering on both planes
- Matching the CPV-PRE shower plane information, clusters are identified as hadrons or photons based on edep and number of cells hit.

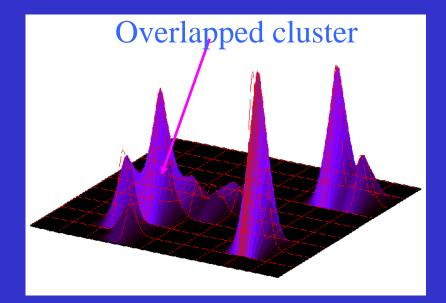




## **Reconstruction/Clustering**

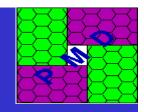


- Clustering done module by module
- First all connected cells are grouped
- Gaussian unfolding is used to find out the Edep and No. of cells for overlapping clusters



AliPMDClustering : base class
AliPMDClusteringV1 All codes in CVS.
AliPMDClusteringV2
Recently we found that the clustering code is crashing for hijing central events. We have fixed the bug .

## **Discrimination/Cluster Matching**



- Clusters of CPV plane and PRE shower plane are matched
- PID is assigned depending on this and a threshold on energy deposition.
- After assigning the PID, variables are stored in the ESD for physics analysis
- Out of these clusters, a set of clusters are identified as Gamma-like clusters
- For these samples efficiency and purity to be determined

AliPMDDiscrimination : base class AliPMDEmpDiscrimination : takes care of the cluster matching Codes in CVS



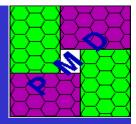
#### ESD/QA

October,2007

15







- Following variables are being stored for Physics Analysis
  - Detector plane (PRE:0, CPV:1)
  - Cluster X
  - Cluster Y
  - Cluster Z (without vertex correction)
  - Cluster ADC
  - Number of cells in a cluster
  - Cluster PID

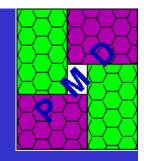
#### **AliESDPMDTrack : code in CVS**

AOD information will be added soon.



**ESD/Quality Assurance** 

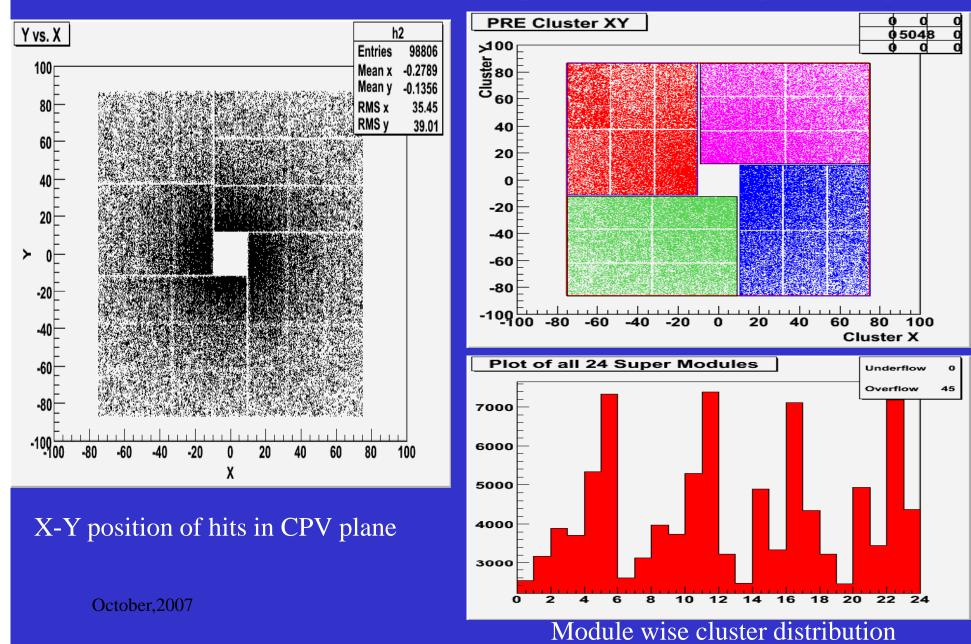
PMD QA codes are in CVS.




Further work: Comparing the produced histograms with the standard histograms. Write into a log file. Hope to finish by November, 2007

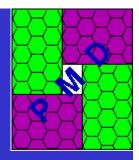
#### Digits

#### ESD X-Y position of clusters in pre-shower plane





## **Calibration**



Variables needed for calibration:

MEAN, MPV of isolated cell spectra

Each cell will have a gain factor

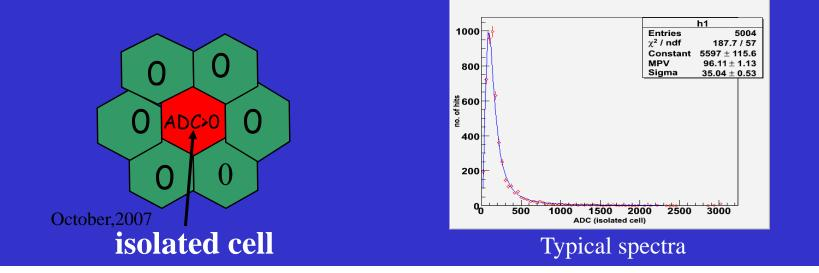
These gain factors would be for a period of runs depending upon statistics

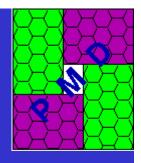


Response of each cell be uniform through out the detector.

From test beam result we know that charged hadrons typically hit single cell while photons hit more than one cell.

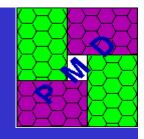
We look for hit cell whose surrounding six neighbors are not hit. These isolated cells are assumed to be hadrons.







## **Calibration Status(Offline):**



Calibration Class: AliPMDCalibrator Calibration Object: AliPMDCalibData Data member: GainFact[Int\_t][Int\_t][Int\_t][Int\_t] All codes are committed in CVS.

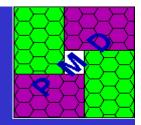
De-calibration and calibration tests with dummy gain factors done - Also tested with simulated data.

Calibration algorithm includes isolated cell search method.

- Cell-to-cell normalisation factors exits(in CVS)
- Module-module nomalisation factors included
- Cleanup for hot cell included in calib. algorithm



## **Status (online):**



#### **PreProcessor for SHUTTLE**

AliPMDPreprocessor.cxx and AliPMDPreprocessor.h

Pedestal information included.

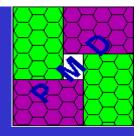
Codes are written, Checked using dummy gain files(in CVS)

**Codes are in CVS** 

DA: 1<sup>st</sup> version in CVS. Further work in progress (October End)

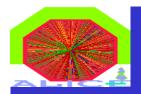


#### Alignment Database

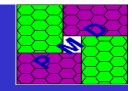


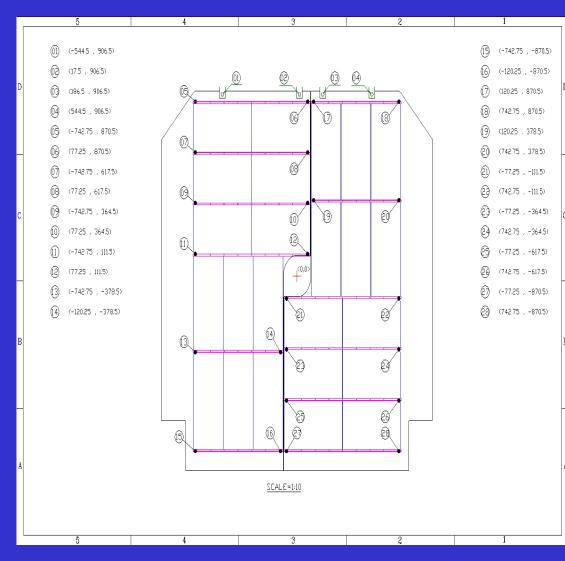
 Each plane has 24 modules which will be mounted separately on steel plates. The precision of distances between modules mounted on the steel plates is well controlled.

Align-able parts of the PMD are
(i) steel plates
(ii) distance between the two planes
(iii) Cells of two planes



## **Alignment targets**





Possible survey points for PMD co-ordinates and alignment

Some alignment possible by adjusting the align-able screws

Planarity problems and shift in steel frame in one direction possible.

October,2007

### Alignment :(Chitrasen Jena)

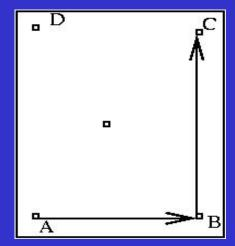
> To regenerate the whole geometry after some misalignment we need to calculate six delta transformations [ three orthogonal shifts (dx, dy & dz) and three Euler angles ( $\theta$ ,  $\phi$  &  $\psi$ )].

 $\succ$ Some fiducial marks on the detector to be surveyed only after the final installation. That will give us coordinates of misaligned positions in global reference system.

**Transformation Matrix** 

$$L = \begin{vmatrix} r 11 & r 12 & r 13 & tx \\ r 21 & r 22 & r 23 & ty \\ r 31 & r 32 & r 33 & tz \\ 0 & 0 & 0 & 1 \end{vmatrix}$$

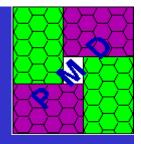
$$L = \begin{vmatrix} AB(0) & BC(0) & N(0) & O(0) \\ AB(1) & BC(1) & N(1) & O(1) \\ AB(2) & BC(2) & N(2) & O(2) \\ 0 & 0 & 0 & 1 \end{vmatrix}$$



In the Transformation matrix, the elements of rotational part are the components of the normalized vectors AB, BC and N. where vector N is the normal to the plane containing AB and BC.



#### Alignment .....



Reconstruction is independent of alignment Clustering is done locally (row and col independent of alignment)

Need the alignment object at the time of calculating global x,y,z

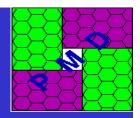
Need to be applied before writing the cluster in ESD. Macro to generate the Alignment object exists Macro to generate the misalignment from the survey data is developed. Some work ongoing for inclusion in AliRoot framework.


Time line to complete – End of October.

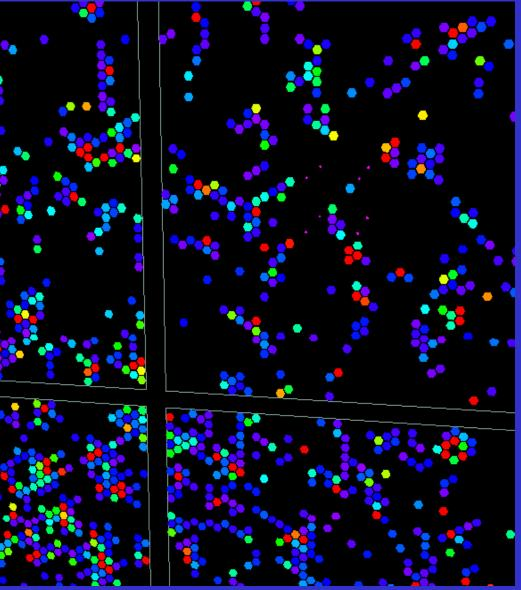


#### <u>Visualization</u>

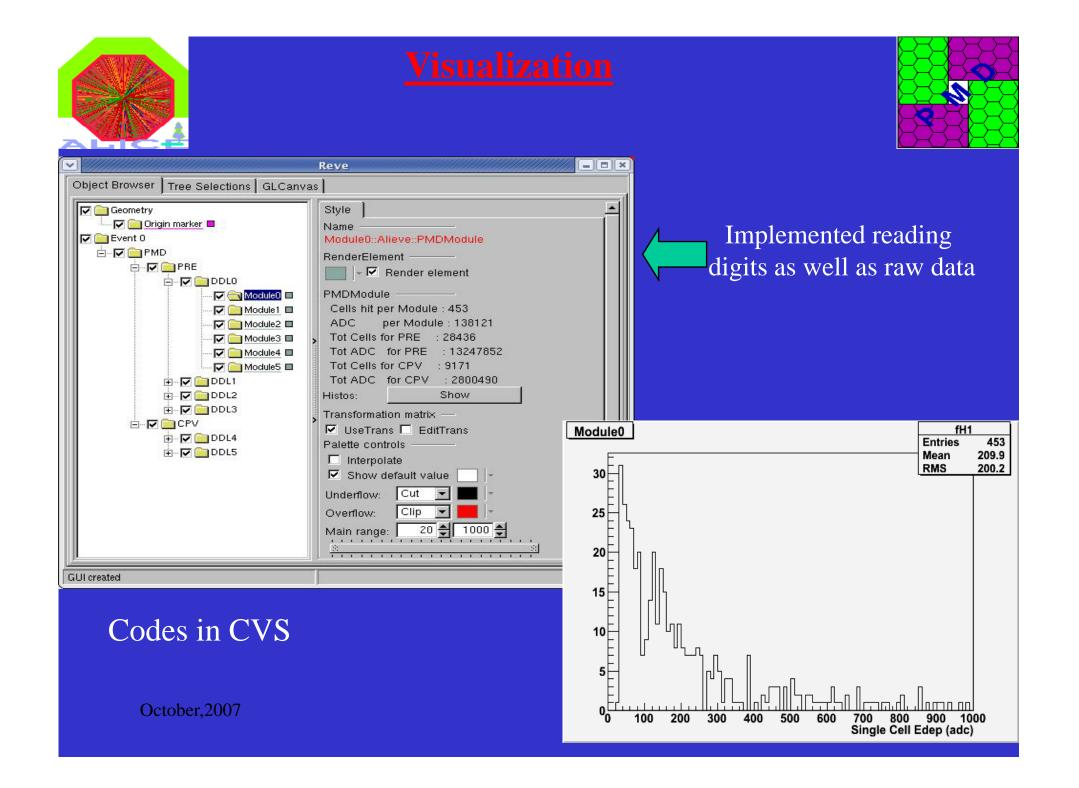
#### Event Display





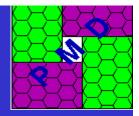


October,2007






#### **Documentation**



Present documentation available at:

http://www.veccal.ernet.in/~pmd/ALICE/software.html

The page is updated regularly.



#### <u>Summary</u>

- We have added electronics to the Geant.
- Geometry code is written in CVS. Cables and Support structure would be added.
- We have estimated the no. of DDL required.
- Clustering/Reconstruction codes in CVS.
- Variables to be stored in ESD is finalised (Code in CVS).
- Coding for Calibration Database (Offline) is done
  - tested with dummy gain factors
  - tested with simulated data
  - code (in CVS).
- Preprocessor ready and tested (in CVS)
- DAQ DA in CVS. I
- Macro for Alignment Database in CVS. Another macro to convert survey data points into alignment object is complete and under testing.
- Event display codes in CVS
- Documentation page exists.

