Disentangling Pseudo-Scalar DM from Vector DM

Bohdan GRZADKOWSKI University of Warsaw

Motivations

- There exists a simple model of Abelian vector dark matter (VDM), that implies an existence of two scalar degrees of freedom, h_1 (SM-like) and h_2 (non-SM-like), that mix through their mass matrix, with an angle α .
- The VDM is similar to a model of scalar dark matter (SDM), in which a DM candidate is an imaginary component (odd under stabilizing symmetry) of an extra complex scalar field added to the SM. The real component (even under stabilizing symmetry) develops a vacuum expectation value and mixes with the SM Higgs doublet, so there are also two scalar degrees of freedom, h_1 (SM-like) and h_2 (non-SM-like), that mix through their mass matrix, with an angle α .
- This project was an attempt to investigate if it is possible to distinguish the two models. In other words we are seeking measurements that could be performed in near future that could disentangle the two models.

Disentangling Pseudo-Scalar from Vector Dark Matter

Bohdan GRZADKOWSKI University of Warsaw

- Motivations
- Vector dark matter (VDM) model
- Pseudo-Goldstone dark matter (SDM) model
- Direct detection
- Scans over parameter space
- ILC signals
- Summary
- ♦ D. Azevedo, M. Duch, BG, D. Huang, M. Iglicki, R. Santos, "One-loop contribution to dark matter-nucleon scattering in the pseudoscalar dark matter model", JHEP 1901 (2019) 138, e-Print: arXiv:1810.06105,
- ♦ D. Azevedo, M. Duch, BG, D. Huang, M. Iglicki, R. Santos, "Testing scalar versus vector dark matter", Phys.Rev. D99 (2019) no.1, 015017, arXiv:1808.01598,
- ♦ M. Duch, BG, M. McGarrie, "A stable Higgs portal with vector dark matter", JHEP 1509 (2015) 162

The Vector Dark Matter (VDM) model

- T. Hambye, "Hidden vector dark matter", JHEP 0901 (2009) 028,
- O. Lebedev, H. M. Lee, and Y. Mambrini, "Vector Higgs-portal dark matter and the invisible Higgs", Phys.Lett. B707 (2012) 570,
- Y. Farzan and A. R. Akbarieh, "VDM: A model for Vector Dark Matter", JCAP 1210 (2012) 026,
- S. Baek, P. Ko, W.-I. Park, and E. Senaha, "Higgs Portal Vector Dark Matter: Revisited", JHEP 1305 (2013) 036,
- Ch. Gross, O. Lebedev, Y. Mambrini, "Non-Abelian gauge fields as dark matter", arXiv:1505.07480,

• . . .

The model:

- extra $U(1)_X$ gauge symmetry (A_X^{μ}) ,
- a complex scalar field S, whose vev generates a mass for the U(1)'s vector field, $S = (0, \mathbf{1}, \mathbf{1}, 1)$ under $U(1)_Y \times SU(2)_L \times SU(3)_c \times U(1)_X$.
- SM fields neutral under $U(1)_X$,
- in order to ensure stability of the new vector boson a \mathbb{Z}_2 symmetry is assumed to forbid U(1)-kinetic mixing between $U(1)_X$ and $U(1)_Y$. The extra gauge boson A_μ and the scalar S transform under \mathbb{Z}_2 (dark charge conjugation) as follows

$$A_X^{\mu} \xrightarrow{C} -A_X^{\mu} , S \xrightarrow{C} S^*$$

The scalar potential

$$V = -\mu_H^2 |H|^2 + \lambda_H |H|^4 - \mu_S^2 |S|^2 + \lambda_S |S|^4 + \kappa |S|^2 |H|^2.$$

The vector bosons masses:

$$m_W = \frac{1}{2}gv, \quad m_Z = \frac{1}{2}\sqrt{g^2 + g'^2}v \quad \text{and} \quad m_X = g_X v_S,$$

where

$$\langle H \rangle = \begin{pmatrix} 0 \\ \frac{v}{\sqrt{2}} \end{pmatrix} \text{ and } \langle S \rangle = \frac{v_S}{\sqrt{2}}$$

Positivity of the potential implies

$$\lambda_H > 0, \quad \lambda_S > 0, \quad \kappa > -2\sqrt{\lambda_H \lambda_S}.$$

The minimization conditions for scalar fields

$$(2\lambda_H v^2 + \kappa v_S^2 - 2\mu_H^2)v = 0$$
 and $(\kappa v^2 + 2\lambda_S v_S^2 - 2\mu_S^2)v_S = 0$

For $\kappa^2 < 4\lambda_H \lambda_S$ the global minimum is

$$v^2 = \frac{4\lambda_S \mu_H^2 - 2\kappa \mu_S^2}{4\lambda_H \lambda_S - \kappa^2} \quad \text{and} \quad v_S^2 = \frac{4\lambda_H \mu_S^2 - 2\kappa \mu_H^2}{4\lambda_H \lambda_S - \kappa^2}$$

Both scalar fields can be expanded around corresponding vev's as follows

$$S = \frac{1}{\sqrt{2}}(v_S + \phi_S + i\sigma_S)$$
 , $H^0 = \frac{1}{\sqrt{2}}(v + \phi_H + i\sigma_H)$ where $H = \begin{pmatrix} H^+ \\ H^0 \end{pmatrix}$.

The mass squared matrix \mathcal{M}^2 for the fluctuations (ϕ_H,ϕ_S) and their eigenvalues read

$$\mathcal{M}^2 = \begin{pmatrix} 2\lambda_H v^2 & \kappa v v_S \\ \kappa v v_S & 2\lambda_S v_S^2 \end{pmatrix}$$

$$m_{\pm}^2 = \lambda_H v^2 + \lambda_S v_S^2 \pm \sqrt{\lambda_S^2 v_S^4 - 2\lambda_H \lambda_S v^2 v_S^2 + \lambda_H^2 v^4 + \kappa^2 v^2 v_S^4}$$

$$\mathcal{M}_{\mathsf{diag}}^2 = \left(\begin{array}{cc} m_1^2 & 0 \\ 0 & m_2^2 \end{array} \right), \quad R = \left(\begin{array}{cc} \cos \alpha & -\sin \alpha \\ \sin \alpha & \cos \alpha \end{array} \right), \quad \left(\begin{array}{c} h_1 \\ h_2 \end{array} \right) = R^{-1} \left(\begin{array}{c} \phi_H \\ \phi_S \end{array} \right),$$

Spin 0 DM:

Pseudo-Godstone dark matter (SDM) model

- V. Silveira, A. Zee, "Scalar Phantoms", Phys. Lett. B 161, 136 (1985),
- J. McDonald, "Gauge singlet scalars as cold dark matter", Phys. Rev. D50 (1994) 3637

Pseudo-Goldstone DM:

- D. Karamitros, "Pseudo Nambu-Goldstone Dark Matter: Examples of Vanishing Direct Detection Cross Section",
- ullet K. Kannike, M. Raidal, "Phase Transitions and Gravitational Wave Tests of Pseudo-Goldstone Dark Matter in the Softly Broken U(1) Scalar Singlet Model",
- T. Alanne, M. Heikinheimo, V. Keus, N. Koivunen, K. Tuominen, "Direct and indirect probes of Goldstone dark matter",
- K Huitu, N. Koivunen, O. Lebedev, S. Mondal, T. Toma, "Probing pseudo-Goldstone dark matter at the LHC", arXiv:1812.05952,
- K. Ghorbani, P. Hossein Ghorbani, "Leading Loop Effects in Pseudoscalar-Higgs Portal Dark Matter", arXiv:1812.04092,
- K. Ishiwata, T. Toma, "Probing pseudo Nambu-Goldstone boson dark matter at loop level", JHEP 1812 (2018) 089,
- D. Azevedo, M. Duch, BG, D. Huang, M. Iglicki, R. Santos, "One-loop contribution to dark matter-nucleon scattering in the pseudoscalar dark matter model", JHEP 1901 (2019) 138,
- D. Azevedo, M. Duch, BG, D. Huang, M. Iglicki, R. Santos, "Testing scalar versus vector dark matter", Phys.Rev. D99 (2019) no.1, 015017,
- C. Gross, O. Lebedev, and T. Toma, "Cancellation Mechanism for Dark-Matter-Nucleon Interaction", Phys. Rev. Lett. 119 (2017), no. 19 191801.

$$V = -\mu_H^2 |H|^2 + \lambda_H |H|^4 - \mu_S^2 |S|^2 + \lambda_S |S|^4 + \kappa |S|^2 |H|^2 + \mu^2 (S^2 + S^{*2})$$

Positivity: $\lambda_H > 0$, $\lambda_S > 0$, $\kappa > -2\sqrt{\lambda_H \lambda_S}$

Symmetries:

- $S = \frac{1}{\sqrt{2}}(v_S + \phi_S + iA)$, with $\langle S \rangle = \frac{v_S}{\sqrt{2}}$, so we choose a basis such $\langle S \rangle$ is real, then in this basis we impose the following symmetry:
- $S \stackrel{C}{\to} S^*$, $(\phi_S \to \phi_S \text{ and } A \to -A)$, to stabilize the imaginary part of S,
- U(1) softly broken by $\mu^2(S^2 + S^{*\,2})$ \Longrightarrow pseudo-Goldstone boson (A),
- ullet we also impose S o -S invariance to forbid odd powers of S.

The global minimum:

$$v^{2} = \frac{4\lambda_{S}\mu_{H}^{2} - 2\kappa(\mu_{S}^{2} - 2\mu^{2})}{4\lambda_{H}\lambda_{S} - \kappa^{2}}, \quad v_{S}^{2} = \frac{4\lambda_{H}(\mu_{S}^{2} - 2\mu^{2}) - 2\kappa\mu_{H}^{2}}{4\lambda_{H}\lambda_{S} - \kappa^{2}}, \quad v_{A}^{2} = 0$$

$$V_1 = \frac{-1}{4\lambda_H \lambda_S - \kappa^2} \left\{ \lambda_H (\mu_S^2 - 2\mu^2)^2 + \mu_H^2 \left[\lambda_S \mu_H^2 - \kappa (\mu_S^2 - 2\mu^2) \right] \right\}$$

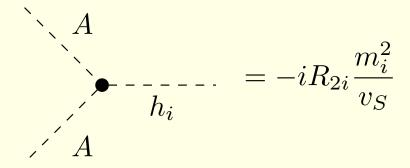
$$\mathcal{M}^2 = \begin{pmatrix} 2\lambda_H v^2 & \kappa v v_S & 0\\ \kappa v v_S & 2\lambda_S v_S^2 & 0\\ 0 & 0 & -4\mu^2 \end{pmatrix}$$

$$2\lambda_S \mu_H^2 > \kappa(\mu_S^2 - 2\mu^2)$$
 and $2\lambda_H(\mu_S^2 - 2\mu^2) > \kappa \mu_H^2$ and $\mu^2 < 0$

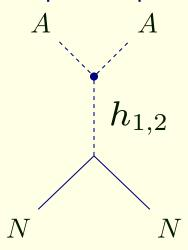
Direct detection

The DM direct detection signals are naturally suppressed in the SDM model.

$$V \supset \frac{A^2}{2} (2\lambda_S v_S \phi_S + \kappa v \phi_H) = \frac{A^2}{2v_S} (\sin \alpha \, m_1^2 h_1 + \cos \alpha \, m_2^2 h_2) \,,$$



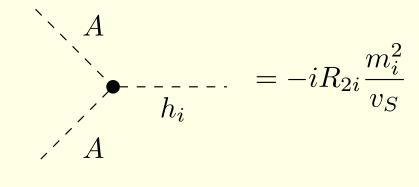
The corresponding amplitude for the spin-independent DM nuclear recoils reads:



Direct detection

The DM direct detection signals are naturally suppressed in the SDM model.

$$V \supset \frac{A^2}{2} (2\lambda_S v_S \phi_S + \kappa v \phi_H) = \frac{A^2}{2v_S} (\sin \alpha \, m_1^2 h_1 + \cos \alpha \, m_2^2 h_2) \,,$$



The corresponding amplitude for the spin-independent DM nuclear recoils reads:

$$i\mathcal{M} = -i\frac{\sin 2\alpha f_N m_N}{2vv_S} \left(\frac{m_1^2}{q^2 - m_1^2} - \frac{m_2^2}{q^2 - m_2^2}\right) \bar{u}_N(p_4) u_N(p_2)$$

$$\approx -i\frac{\sin 2\alpha f_N m_N}{2vv_S} \left(\frac{m_1^2 - m_2^2}{m_1^2 m_2^2}\right) q^2 \bar{u}_N(p_4) u_N(p_2).$$

$$S = \frac{1}{\sqrt{2}}(v_s + \phi_S)e^{iA/v_s},$$

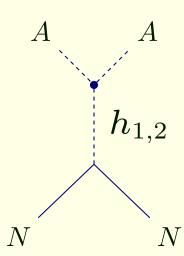
- A is odd under the Z_2 symmetry transformation $S \leftrightarrow S^*$, it is DM candidate.
- ullet The only terms that contain A are the kinetic and the U(1) symmetry softly-breaking terms:

$$\mathcal{L}_A = \partial^\mu S^* \partial_\mu S - \frac{M^3}{\sqrt{2}} (S + S^*) - \mu^2 (S^2 + S^{*2})$$

$$\supset \frac{1}{2} \partial^\mu A \partial_\mu A + \frac{1}{2} \left(4\mu^2 + \frac{M^3}{v_s} \right) A^2 + \frac{\phi_S}{v_s} \partial^\mu A \partial_\mu A + \left(4\mu^2 + \frac{M^3}{2v_s} \right) \frac{\phi_S}{v_s} A^2 \,,$$
 so $m_A^2 = -4\mu^2 - M^3/v_s$.

ullet Repeatedly integrating by parts and adopting free equations of motion for A and h_i , one finds the pseudo-Goldstone-Higgs vertices as follows

$$\mathcal{L}_A \supset \frac{1}{2} (\partial^{\mu} A \partial_{\mu} A - m_A^2 A^2) - \frac{R_{2i}}{2v_s} \left(\frac{m_i^2 + \frac{M^3}{v_S}}{v_S} \right) h_i A^2$$



The total cross section σ_{AN} :

$$\sigma_{AN}^{(\mathrm tree)} \approx \frac{\sin^2 2\alpha \, f_N^2}{3\pi} \frac{m_N^2}{m_A^2} \frac{\mu_{AN}^6}{v^2 v_S^2} \frac{(m_1^2 - m_2^2)^2}{m_1^4 m_2^4} v_A^4 \,,$$

where v_A is the A velocity in the lab frame. Since $v_A \sim 200 \text{ km/s}$, the total DM nuclear recoil cross section σ_{AN} is greatly suppressed by the factor $v_A^4 \sim 10^{-13}$:

$$\sigma_{AN}^{({\rm tree})} \sim 10^{-70} \ {\rm cm}^2 \ll \sigma_{AN}^{({\rm X}ENON1T)} \sim 10^{-46} \ {\rm cm}^2$$

C. Gross, O. Lebedev, and T. Toma, Phys. Rev. Lett. 119 (2017), no. 19 191801,

$$\sigma_{AN} \approx \frac{\sin^2 \alpha}{64\pi^5} \frac{m_N^4 f_N^2}{m_1^4 v^2} \frac{m_2^4 m_A^2}{v_S^6} \left\{ \begin{array}{c} \left(\frac{m_2}{m_A}\right)^4 \\ 1, & m_A < m_2 \end{array} \right.$$

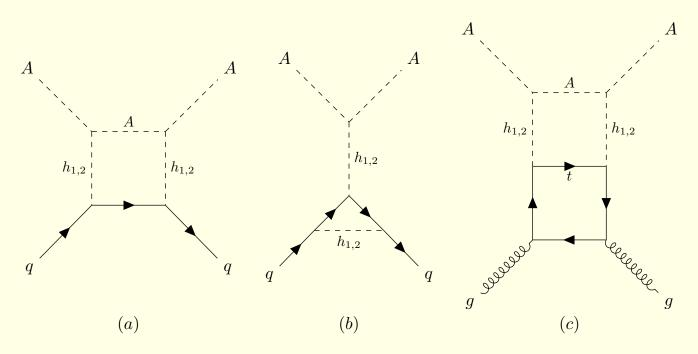


Figure 1: Examples of diagrams contributing to DM-nucleon scattering, which are discarded in our computation. Diagrams (a) and (b) represent the one-loop box and light-quark-h1;2 vertex corrected diagrams which are ignored due to the multiple Yukawa coupling suppression, while the diagram (c) is an example of DM-gluon scattering with two Higgs lines inserted into the top-quark loop, which is assumed to be subdominant.

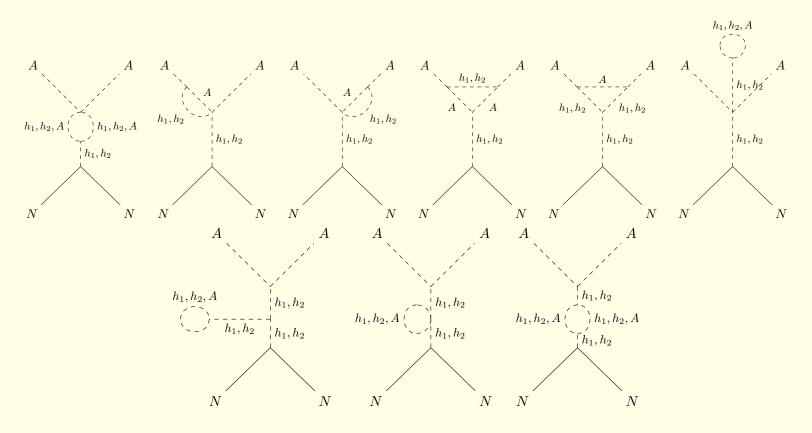


Figure 2: 1-loop diagrams contributing to A-nucleon scattering.

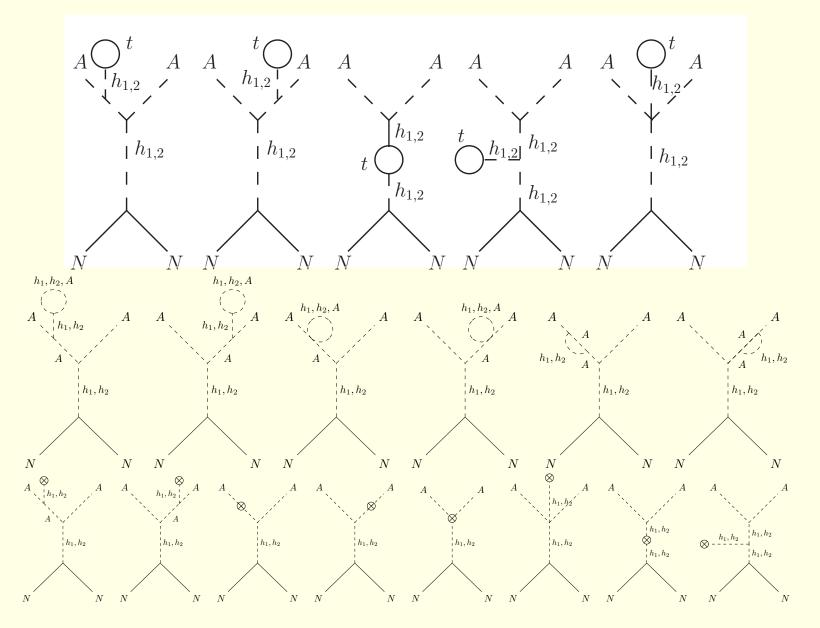


Figure 3: 1-loop diagrams that do not contribute to A-nucleon scattering.

$$\sigma_{AN}^{(1)} = \frac{f_N^2}{\pi v_H^2} \frac{m_N^2 \mu_{AN}^2}{m_A^2} \mathcal{F}^2 \,,$$

where the one-loop function ${\mathcal F}$ is defined as

$$\mathcal{F} = \frac{V_{AA1}^{(1)} c_{\alpha}}{m_1^2} - \frac{V_{AA2}^{(1)} s_{\alpha}}{m_2^2}$$

with $V_{AA1\,,AA2}^{(1)}$ as the aforementioned one-loop corrections to the vertices h_1A^2 and h_2A^2 .

$$\mathcal{F} = -\frac{s_{2\alpha}(m_1^2 - m_2^2)m_A^2}{128\pi^2 v_H v_S^3 m_1^2 m_2^2} [\mathcal{A}_1 C_2(0, m_A^2, m_A^2, m_A^2, m_1^2, m_2^2, m_A^2)$$

$$+ \mathcal{A}_2 D_3(0, 0, m_A^2, m_A^2, 0, m_A^2, m_1^2, m_1^2, m_2^2, m_A^2)$$

$$+ \mathcal{A}_3 D_3(0, 0, m_A^2, m_A^2, 0, m_A^2, m_1^2, m_2^2, m_2^2, m_A^2)],$$

Comments:

- ullet The one loop amplitude ${\mathcal F}$ is finite in the limit of zero momentum transfer $q^2 o 0$,
- $\mathcal{F} \to 0$ for $m_A \to 0$.

Scans over parameter space

Independent parameters: $v_S, \sin \alpha, m_2$ and m_{DM} (m_A or m_X).

Parameter	Range
Second Higgs - m_2	[1,1000] GeV
Dark Matter - $m_{\rm DM}$	[1,1000] GeV
Singlet VEV - v_s	[1,10 ⁷] GeV
Mixing angle - α	$\left[-\frac{\pi}{4},\frac{\pi}{4}\right]$

Table 1: Scan regions for independent parameter's for both models.

Collider constraints:

- The points are generated by the code ScannerS [R. Coimbra, M. O. P. Sampaio, and R. Santos, "ScannerS: Constraining the phase diagram of a complex scalar singlet at the LHC", Eur. Phys. J. C73 (2013) 2428]:
 - the potential has to be bounded from below,
 - the vacuum is chosen so that the minimum is the global one,
 - perturbative unitarity holds.
- The bound on the LHC signal strength μ for the SM Higgs is used to constraint $\cos \alpha$,
- $BR(h_1 \rightarrow \text{inv}) < 24\%$,
- \bullet S, T and U,
- The collider bounds from LEP, Tevatron and the LHC are imposed via HiggsBounds [P. Bechtle, O. Brein, S. Heinemeyer, G. Weiglein, and K. E. Williams, "HiggsBounds: Confronting Arbitrary Higgs Sectors with Exclusion Bounds from LEP and the Tevatron", Comput. Phys. Commun. 181 (2010) 138].

Cosmological constraints:

- DM abundance: $(\Omega h^2)_{\rm DM}^{\rm obs}=0.1186\pm0.002$ from Planck Collaboration, here we require that $(\Omega\,h^2)_{A,X}<0.1186$ or we adopt 5σ allowed region,
- Direct detection: we apply the latest XENON1T upper bounds for the DM mass greater than 6 GeV, while for lighter DM particles, the combined limits from CRESST-II and CDMSlite are utilized for $\sigma^{\rm eff}_{AN,XN} \equiv f_{A,X}\sigma_{AN,XN}$, with

$$f_{A,X} = \frac{(\Omega h^2)_{A,X}}{(\Omega h^2)_{\rm DM}^{\rm obs}},$$

where $(\Omega h^2)_{A,X}$ is the calculated DM relic abundance for the SDM (A) or the VDM (X).

• Indirect detection: for the DM mass range of interest, the Fermi-LAT upper bound on the DM annihilations from dwarfs is the most stringent. We use the Fermi-LAT bound on $b\bar{b}$ when $m_{A,X} \geqslant m_b$, and that on light quarks for $m_{A,X} < m_b$.

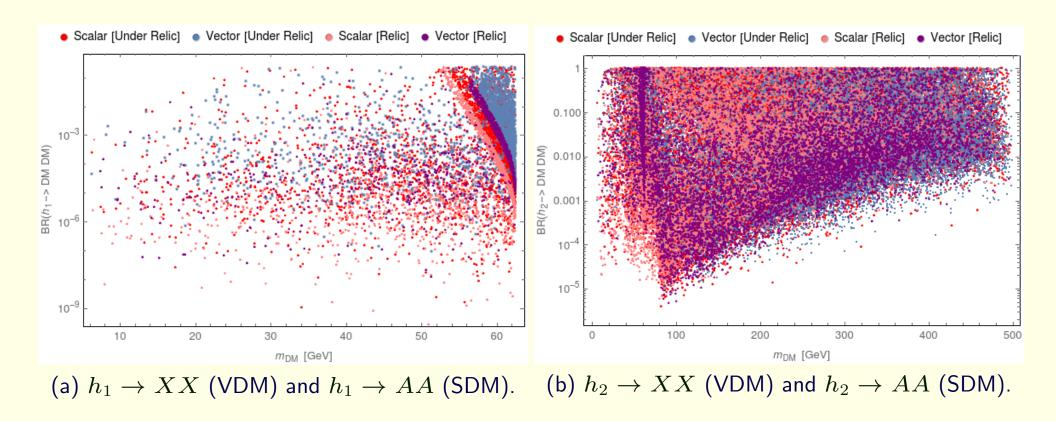


Figure 4: Branching ratios of the SM-like Higgs (a) and of the second Higgs (b) into DM particles versus the dark matter mass m_{DM} . The colours are superimposed in the following order: red, blue, pink and then purple (so for instance a red dot may be hidden behind a blue dot).

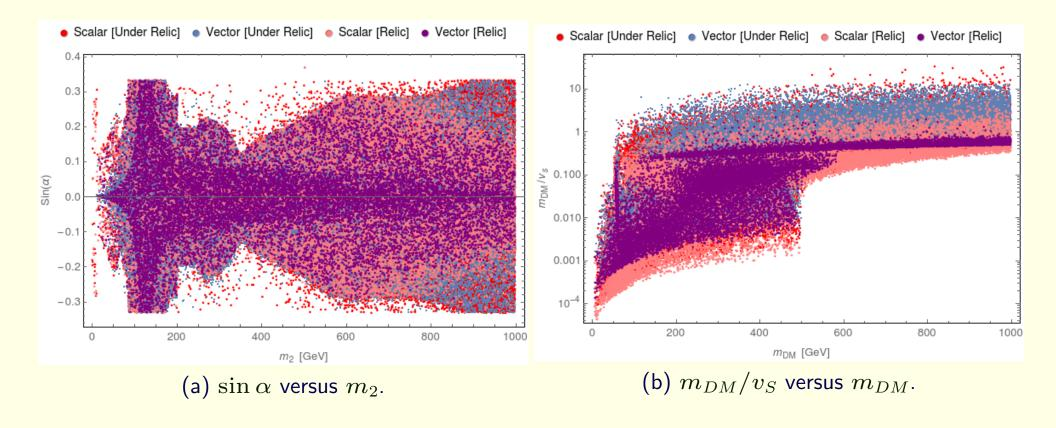


Figure 5: $\sin \alpha$ (a) and m_{DM}/v_S (b) versus the dark matter mass m_{DM} .

$$\frac{m_{DM}}{v_s} = \left\{ \begin{array}{ll} g_X & \text{for VDM} \\ \\ \frac{m_A}{v_S} & \text{for SDM} \end{array} \right.$$

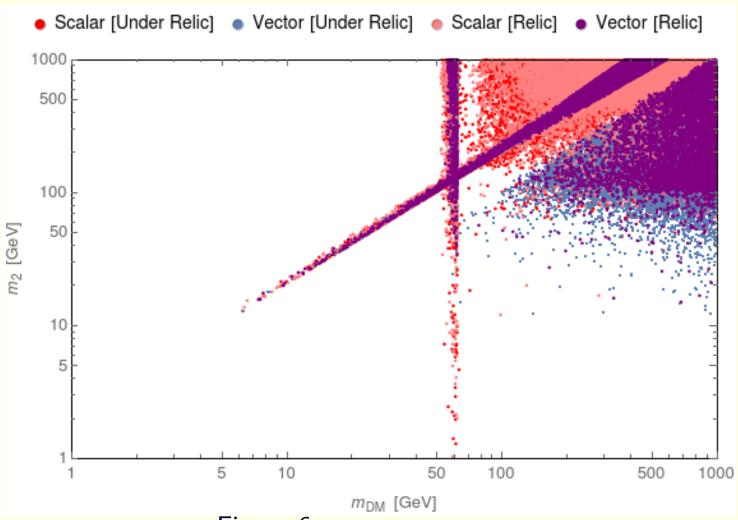


Figure 6: m_2 versus m_{DM} .

Where the models coexist:

- $m_2 \simeq 2m_{DM}$ (DM annihilation through the non-SM-like resonance h_2),
- $m_{DM} \simeq m_1/2$ (DM annihilation through the SM-like resonance h_1),

SDM and VDM could be disentangled by a measurement of m_{DM} and m_2 .

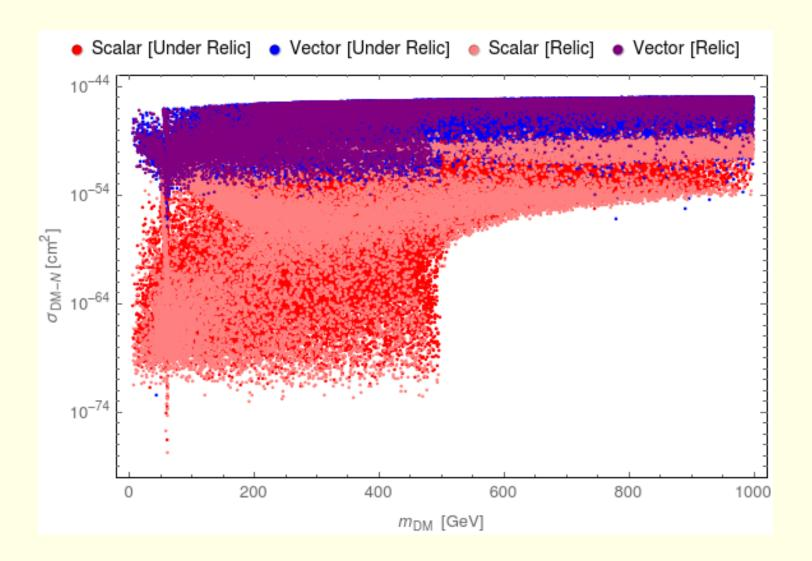


Figure 7: Dark matter-nucleon cross section versus m_{DM} .

- ullet Suppression of σ_{DM-N} for the SDM model,
- ullet h_1 and h_2 resonance effects for both the SDM and the VDM models, $m_1 \simeq 2 m_{DM}$ and $m_2 \simeq 2 m_{DM}$, respectively.

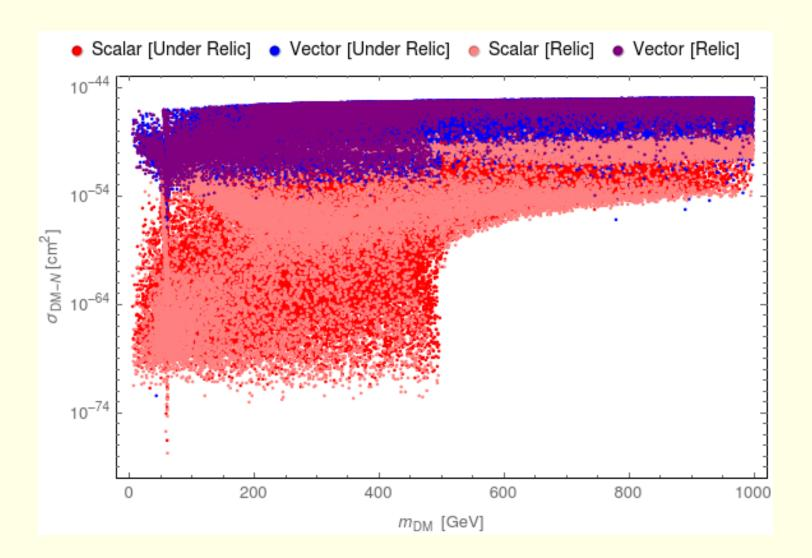


Figure 8: DM-nucleon cross-section as a function of the DM mass. Scalar DM-nucleon nucleon cross-section is computed at one-loop level. The latest results from Xenon1T are shown as the solid line that makes the upper edge of the plot.

ILC signals

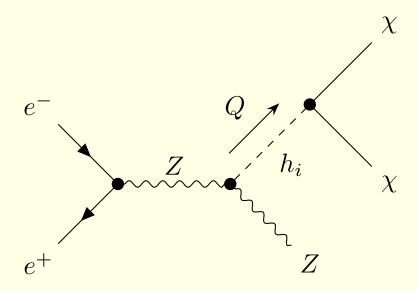


Figure 9: Feynman diagram for $e^+e^- \to Z\chi\bar{\chi}$, χ denotes the dark particle ($\chi=A,X$).

- P. Ko, H. Yokoya, "Search for Higgs portal DM at the ILC", JHEP 1608 (2016) 109,
- T. Kamon, P. Ko, J. Li "Characterizing Higgs portal dark matter models at the ILC", Eur.Phys.J. C77 (2017) no.9, 652

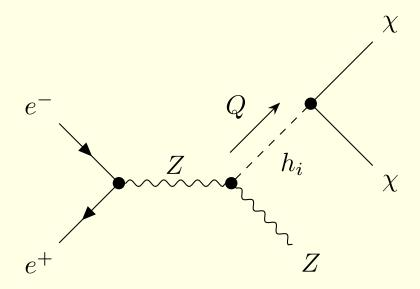


Figure 10: Feynman diagram for $e^+e^- \to Z\chi\bar{\chi}$, χ denotes the dark particle ($\chi=A,X$).

$$\begin{split} \frac{d\sigma}{dE_Z}(E_Z) = & f(s, E_Z) \cdot \frac{\left(\frac{\sin 2\alpha}{v_S}\right)^2 \cdot \sqrt{1 - 4\frac{m_{DM}^2}{Q^2}} \cdot (m_1^2 - m_2^2)^2 \cdot Q^4}{\left[(Q^2 - m_1^2)^2 + (m_1\Gamma_1)^2\right] \left[(Q^2 - m_2^2)^2 + (m_2\Gamma_2)^2\right]} \times \\ \times \begin{cases} 1 & (\text{SDM}) \\ 1 - 4\frac{m_X^2}{Q^2} + 12\left(\frac{m_X^2}{Q^2}\right)^2 & (\text{VDM}) \end{cases}, \end{split}$$

$$\frac{2}{3} \leq 1 - 4\frac{m_X^2}{Q^2} + 12\left(\frac{m_X^2}{Q^2}\right)^2 \leq 1$$

$$Q^2 = s - 2E_Z\sqrt{s} + m_Z^2 \end{split}$$

$$f(s, E_Z) \equiv \frac{(1 - P_+ P_-)(g_v^2 + g_a^2) + 2g_v g_a (P_+ - P_-)}{12 \cdot (2\pi)^3} \sqrt{E_Z^2 - m_Z^2} \left(2m_Z^2 + E_Z^2\right) \times \left(\frac{g^2}{\cos \theta_W^2} \frac{1}{s - m_Z^2}\right)^2$$
(1)

$$Q^{2} = Q^{2}(s, E_{Z}) \equiv s - 2E_{Z}\sqrt{s} + m_{Z}^{2}$$

$$E_{Z}(Q^{2} = m_{i}^{2}) = E_{i} \equiv \frac{s - m_{i}^{2} + m_{Z}^{2}}{2\sqrt{s}}.$$

$$E_{\text{max}} = \frac{s - 4m_{DM}^{2} + m_{Z}^{2}}{2\sqrt{s}},$$

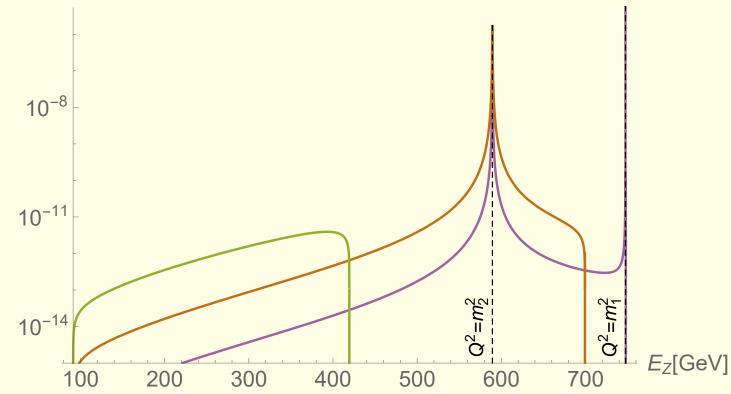


Figure 11: $\frac{d\sigma}{dE_Z}$ for the SDM model.

$$E_Z(Q^2 = m_i^2) = E_i \equiv \frac{s - m_i^2 + m_Z^2}{2\sqrt{s}}, \quad E_{\text{max}} = \frac{s - 4m_{DM}^2 + m_Z^2}{2\sqrt{s}}$$

The strategy:

1. From the endpoint $E_{\rm max}$ one can determine m_{DM} :

$$E_{\text{max}} = \frac{s - 4m_{DM}^2 + m_Z^2}{2\sqrt{s}},$$

2. In the presence of two poles, m_2 could be determined:

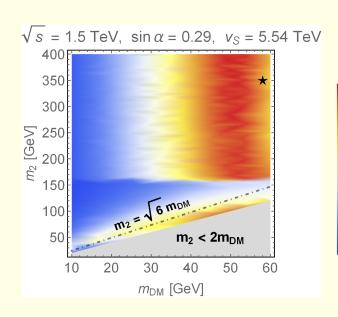
$$E_Z(Q^2 = m_2^2) = E_2 \equiv \frac{s - m_2^2 + m_Z^2}{2\sqrt{s}}.$$

3. Then ratio

$$1 \quad \lesssim \quad \frac{\frac{d\sigma_{\text{SDM}}}{dE_Z}}{\frac{d\sigma_{\text{VDM}}}{dE_Z}} \quad \lesssim \quad \frac{3}{2}$$

It is typically greater than 1.

4. If $m_i^2 \simeq 6m_X^2$ the maximal deviation (50%) appears exactly at the *i*-th pole.



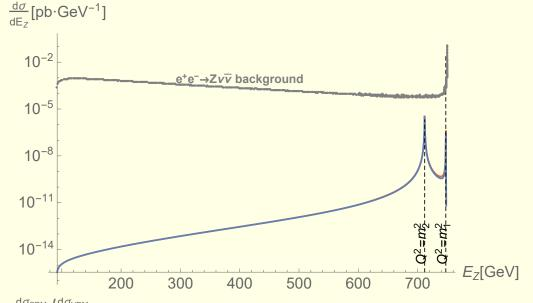
 $\frac{\sigma_{\text{SDM}}}{\sigma_{\text{VDM}}}$

1.4

1.3

1.2

1.1



values in \star $m_2 = 350 \text{ GeV}, \quad m_{\text{DM}} = 58 \text{ GeV}$ scalar DM model: $\sigma_{\text{tot}} = 3.1 \times 10^1 \text{ ab}$ $\Gamma_1 = 3.6 \times 10^{-3} \text{ GeV}, \quad BR_{h_1 \to \text{DM}} = 0.6 \%$ $\Gamma_2 = 1.8 \text{ GeV}, \quad BR_{h_2 \to \text{DM}} = 0.7 \%$ vector DM model: $\sigma_{\text{tot}} = 2.2 \times 10^1 \text{ ab}$ $\Gamma_1 = 3.6 \times 10^{-3} \text{ GeV}, \quad BR_{h_1 \to \text{DM}} = 0.4 \%$ $\Gamma_2 = 1.8 \text{ GeV}, \quad BR_{h_2 \to \text{DM}} = 0.6 \%$

$$\frac{d\sigma_{\text{SDM}}}{dE_{Z}} / \frac{d\sigma_{\text{VDM}}}{dE_{Z}}$$
1.5

1.4

1.2

1.1

200 300 400 500 600 700 $E_{Z}[\text{GeV}]$

$$\frac{d\sigma}{dE_Z} \propto \frac{\sqrt{1 - 4\frac{m_{DM}^2}{Q^2} \cdot Q^4}}{\left[(Q^2 - m_1^2)^2 + (m_1\Gamma_1)^2 \right] \left[(Q^2 - m_2^2)^2 + (m_2\Gamma_1)^2 \right]} \begin{cases} 1 & \text{(SDM)} \\ 1 - 4\frac{m_X^2}{Q^2} + 12\left(\frac{m_X^2}{Q^2}\right)^2 \text{(VDM)} \end{cases}$$

Background

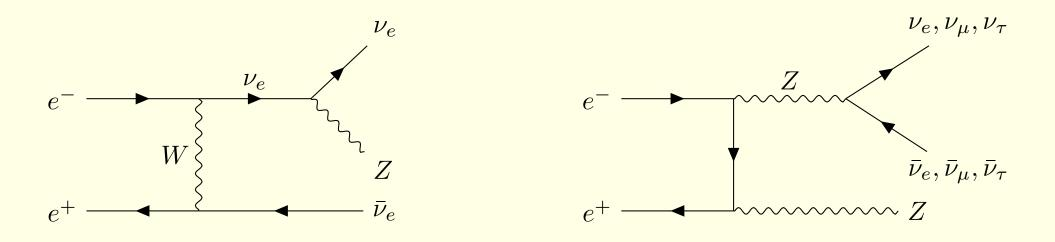


Figure 12: Exemplary diagrams of the Standard Model background processes. Neutrinos contribute to missing energy and can therefore mimic dark particles. The background cross-section could be reduced by polarizing the initial e^+ and e^- beams.

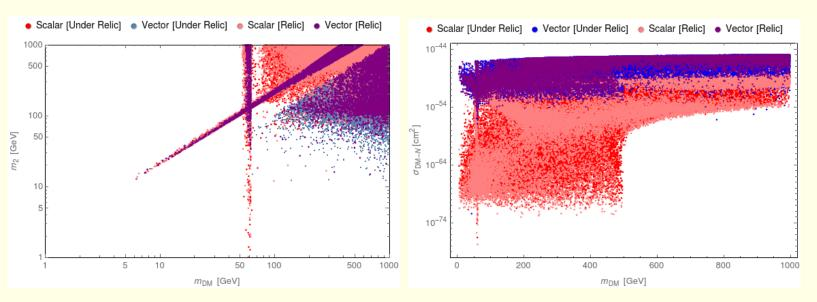
Comments

- Only a vicinity of a pole for one of the Higgs bosons, i.e. only events with Z boson energy within a certain bin around $E_Z=E_i(\sqrt{s})\equiv (s-m_i^2+m_Z^2)/(2\sqrt{s})$ could be useful.
- For $\sqrt{s}=1.5$ TeV, $m_{DM}=44.5$ GeV, $m_2=102$ GeV, $v_S=5$ TeV and $\sin\alpha=0.31$ the separation between the cross-sections for SDM and VDM at the level of 1σ could be obtained for a bin around $E_Z=E_1(1.5$ TeV) with the width ~ 4.5 GeV.
- Jet energy can be measured in calorimeters with resolution $\sim 3\%$. Hence, the minimal size expected for the resolution of the Z energy near the h_1 pole at,
 - CLIC with $\sqrt{s}=1.5$ TeV is $\sim 3\% \times E_Z|_{E_Z=E_1(1.5)} = 22.4$ GeV,
 - CEPC with $\sqrt{s}=240$ GeV and the same parameters, for the minimal bin size $\sim 3\% \times E_Z|_{E_Z=E_1(240 \text{ GeV})}=3.1$ GeV the separation between the two cross-sections is at the level of 12σ .

Therefore it is fair to conclude that there exist regions of parameters, where the two scenarios might be disentangled at future e^+e^- colliders in resonance regions.

Summary

- 1. The Abelian VDM model is challenged by a similar SDM model with DM candidate A that is a pseudo-Goldstone boson related to softly broken U(1), by $\mu^2(S^2+S^{*\,2})$,
- 2. Direct detection efficiently suppressed in the SDM model, $\sigma_{DM-N} \propto v_A^4$, as a consequence of A being a pseudo-Goldstone boson, 1-loop results adopted,
- 3. In some regions of (m_i, m_X) space $(m_i^2 \simeq 6m_X^2)$ the ILC might be useful to disentangle the models,
- 4. There exist regions in the parameter space of the models where only VDM could be realized.



Backup slides

Vacuum stability

$$V = -\mu_H^2 |H|^2 + \lambda_H |H|^4 - \mu_S^2 |S|^2 + \lambda_S |S|^4 + \kappa |S|^2 |H|^2$$

2-loop running of parameters adopted

$$\lambda_H(Q) > 0, \quad \lambda_S(Q) > 0, \quad \kappa(Q) + 2\sqrt{\lambda_H(Q)\lambda_S(Q)} > 0$$

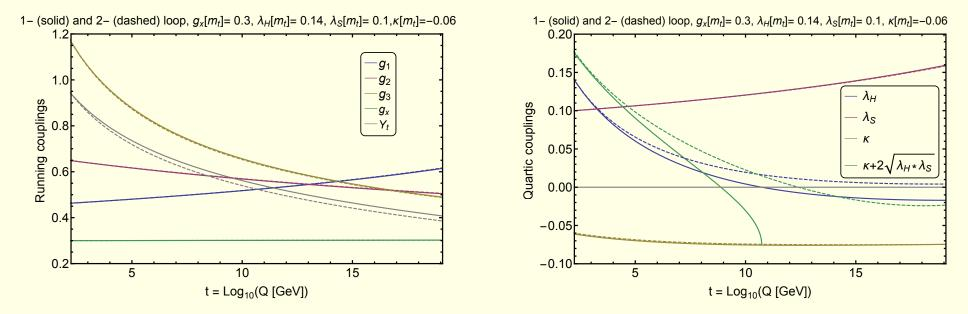


Figure 13: Running of various parameters at 1- and 2-loop, in solid and dashed lines respectively. For this choice of parameters $\lambda_H(Q)>0$ at 2-loop (right panel blue) but not at 1-loop. $\lambda_S(Q)$ is always positive (right panel red), running of $\kappa(Q)$ is very limited, however the third positivity condition $\kappa(Q)+2\sqrt{\lambda_H(Q)\lambda_S(Q)}>0$ is violated at higher scales even at 2-loops (right panel green).

The mass of the Higgs boson is known experimentally therefore within $the\ SM$ the initial condition for running of $\lambda_H(Q)$ is fixed

$$\lambda_H(m_t) = M_{h_1}^2/(2v^2) = \lambda_{SM} = 0.13$$

For VDM this is not necessarily the case:

$$M_{h_1}^2 = \lambda_H v^2 + \lambda_S v_S^2 \pm \sqrt{\lambda_S^2 v_S^4 - 2\lambda_H \lambda_S v^2 v_S^2 + \lambda_H^2 v^4 + \kappa^2 v^2 v_S^4}.$$

VDM:

- Larger initial values of λ_H such that $\lambda_H(m_t) > \lambda_{SM}$ are allowed delaying the instability (by shifting up the scale at which $\lambda_H(Q) < 0$).
- Even if the initial λ_H is smaller than its SM value, $\lambda_H(m_t) < \lambda_{SM}$, still there is a chance to lift the instability scale if appropriate initial value of the portal coupling $\kappa(m_t)$ is chosen.

$$\beta_{\lambda_H}^{(1)} = \beta_{\lambda_H}^{SM (1)} + \kappa^2$$

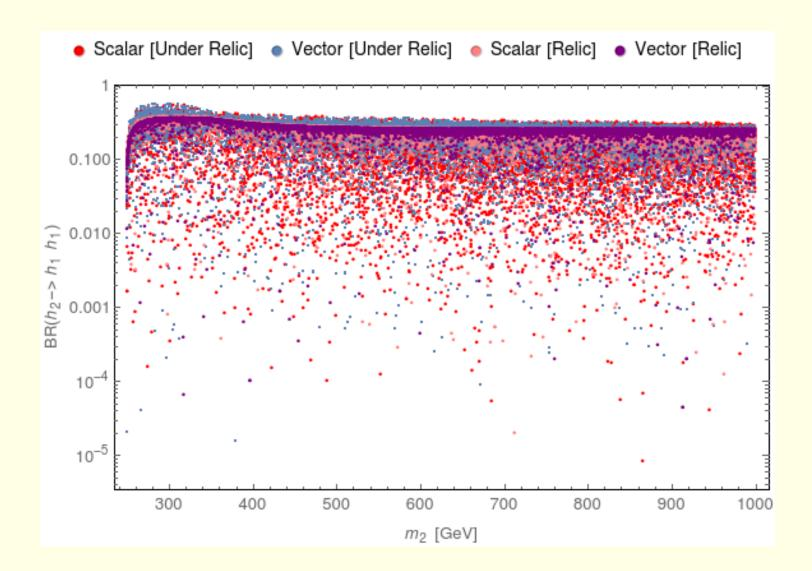


Figure 14: Branching ratio of second Higgs vs. mass of second Higgs. Scalar model in red, vector model in blue.

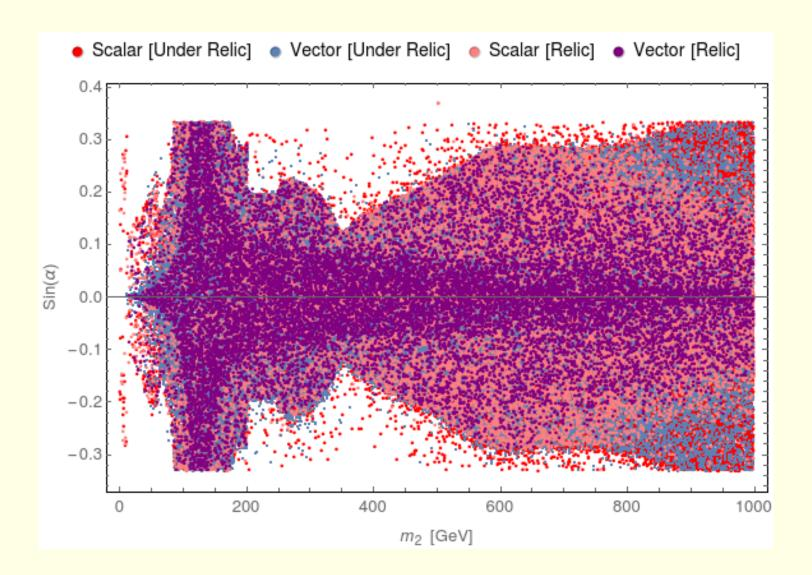


Figure 15: $\sin \alpha$ versus m_2 .

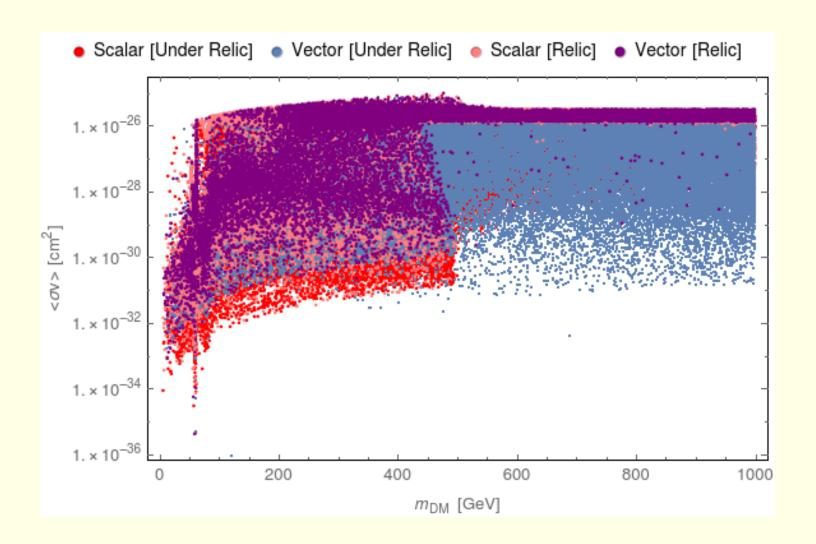


Figure 16: Dark matter-nucleon cross section versus m_{DM} .