

Experience with CVMFS and Ceph/S3

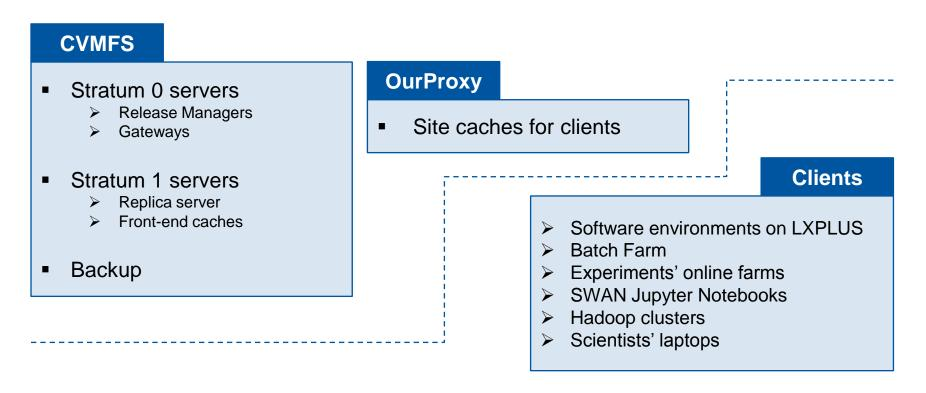
Status Update

Enrico Bocchi CERN IT – Storage

CernVM Virtual Workshop 2021 1-2 February 2021, NIKHEF (remote)



CVMFS at **CERN**





Outline

Migration of Stratum 0 storage to S3

- S3 service at CERN
- S3 tuning for CVMFS
- Benefits of S3 Storage

Content distribution to Clients

- Stratum 1 Replica Server
- Dedicated sets of caches for major repositories
- "Pass-through" repositories
- Conclusions and Future Outlook



Migration to S3

- ➢ S3 service at CERN
- S3 tuning for CVMFS
- Benefits of S3 Storage



S3 Storage at CERN

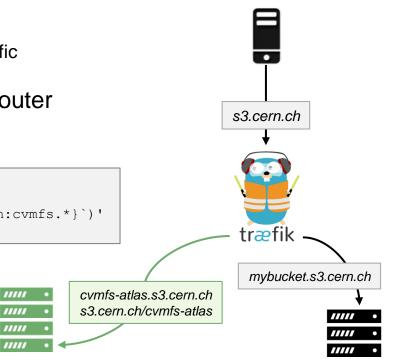
- Production service since 2018: s3.cern.ch
 - Started in 2016 as ATLAS event service
 - Default storage for new repositories since Q4 2018
- Single-region radosgw cluster
 - > 5.8 PB raw capacity, 810 TB raw used, 358.04 M objects
 - > 4+2 erasure coding for data, 3x replication for bucket indexes
 - > Available from OpenStack as object storage for projects
- 2nd S3 cluster in Prévessin network hub: s3-fr-prevessin-1.cern.ch
 - > This is not a second region
 - Used for backups and disaster recovery



S3 Storage at CERN

- s3.cern.ch is
 - 10 load-balanced IPs with Traefik
 - > 16 active radosgws, 4 dedicated for CVMFS traffic
- Traefik as frontend and application-level router
 - > TLS termination, radosgw health-check
 - > Dynamic routing based on path and virtual host

```
routers:
s3_cvmfs:
rule: 'PathPrefix(`/cvmfs`) || HostRegexp(`{pattern:cvmfs.*}`)'
service: cvmfs
```





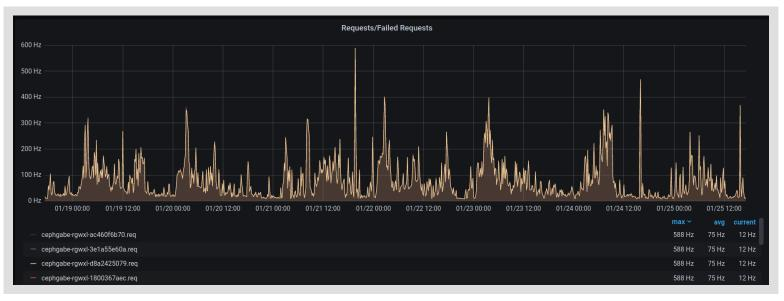
Migration of existing repositories

- In 2020, 34 repositories migrated to S3
 - > 740 M objects (64% of total objects), 37.99 TB (54% of total bytes) at the time of migration
 - > One S3 user per repository, one bucket per repository
 - > Many critical repositories from major LHC experiments (atlas.cern.ch, lhcb.cern.ch, ...)
- Migration via `cvmfs_server snapshot <repo>`
 - Get rid of unreferenced objects Implicit garbage collection
- Reduce impact of migration
 - > Transactions are not allowed during intervention
 - Initial replication to S3 prepared days before the actual migration
 - Intervention for final replication and minor re-configuration
 - Where needed, upgrade release manager to CC7



S3 Storage for CVMFS

- CVMFS is the top S3 user for number of IOPS
 - Average number IOPS is moderate (~300 Hz)
 - Can be very spiky Observed peaks over 4KHz





S3 Tuning for CVMFS

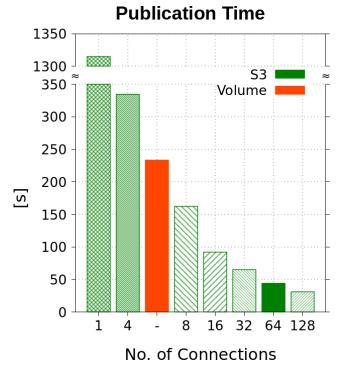
- IOPS: Request throttling not really successful
 - Traefik can return '429 Too Many requests'
 - radosgws (and AWS' S3) can limit with '503 Slow Down'
- Result: 4 dedicated radosgws for CVMFS traffic
- No. of Objects: Bucket indexes sharding
 - radosgws maintain an index with metadata
 - Index is typically sharded (default 32 shards)
 - Need to find a good balance between number of indexes and index size
- CVMFS implications
 - Ever-growing repos require offline re-sharding
 - Auto-resharding not (yet) enabled

Repository	Volume [GB]	Objects [M]
cvmfs-cms	7904.41	29.38
cvmfs-lhcb	1108.25	18.92
cvmfs-sft	1959.69	15.06
cvmfs-atlas	1891.48	11.64
cvmfs-na62	30.74	9.17
cvmfs-cms-ib	383.5	5.77
cvmfs-atlas-nightlies	1792.64	5.32
cvmfs-ams	2657.75	5.05



Benefits of S3 Storage

- Improvement in performance
 - Publication time benchmarking
 - ✓ Sample workload: 250k files, 4 kB each
 - Files are organized in 250 folders
 - Each folder has a dedicated CVMFS catalog
 - Time is full publication chain through cvmfs_server
 - > Default number of parallel connections: 64
 - S3 with parallel uploads outperforms volume storage
 - Publication on S3 is 5x faster





Benefits of S3 Storage

Improvement in service operations

	SLC6 + Volume	CC7 + S3
Authoritative Storage	Volume with ZFS (zfs-kmod required)	S3 HTTP endpoint
CVMFS Union FS	AUFS-enabled custom kernel	OverlayFS
Quota Management	Intervention required (detach, expand, zfs magic)	Online (one line cmd on radosgw-admin)
Release Manager Failover	Detach storage volume and sanity check	Spawn new VM in minutes
HTTP Access	Single VM with httpd	Redundant S3 cluster 4 RGWs for CVMFS traffic



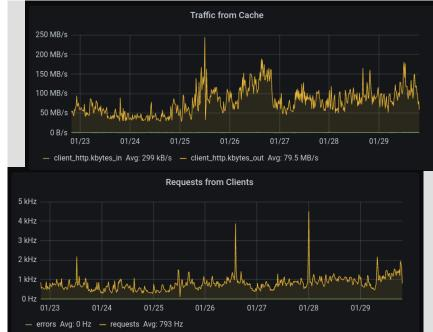
Content Distribution to Clients

- Stratum 1 Replica Server
- Dedicated caches for major repositories
- "Pass-through" repositories



Stratum 1 at CERN

- Replicate from S3 to Stratum 1
 - cvmfs_server snapshot
- Backend
 - Physical server with 24x6 TB disks
 - Single large ZFS volume of 130 TB
 - Serving frontend:
 - ~20 MB/s, ~100 Hz
- Frontend cvmfs-stratum-one.cern.ch
 - > 4 VMs with ~2.2 TB cache on SSD
 - frontier-squid as reverse proxy
 - Serving site caches + clients:
 - ~80 MB/s, ~800 Hz





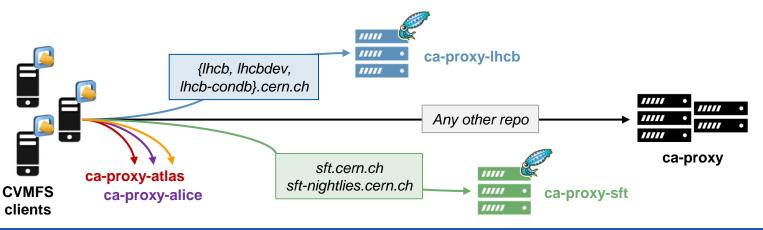
Dedicated Site Caches for Major Repositories

- Starting point: One pool (ca-proxy.cern.ch) of 10 caches serving all repos
 - > VMs with 160GB cache (on SSD), 10Gbps network
 - Squid caching software as forward proxy
- Problem 1: Caches get inefficient (requests/traffic hit rates decrease)
 - > Cache do not coordinate / peer. They all tend to cache the same items
 - > Size of the repositories constantly increases, size of caches does not
- Problem 2: Cross-repositories interference
 - > One repository "abusing" caches degrades the access to all the other repositories (similar to DDoS)
 - Difficult to apply effective countermeasures when detected (traffic shaping?)
 - > Several incidents in the past caused by atypical reconstruction jobs fetching dormant files



Dedicated Site Caches for Major Repositories

- Goal: Reduce interference across repositories and improve cache efficiency
- Result: Dedicated caches for groups of repositories
 - > 5 sub-pools of caches for main LHC experiments (ca-proxy-alice, ca-proxy-atlas, ...) + 1 for SFT
 - > Several CNAMEs (e.g., ca-proxy-compass, ca-proxy-ams, ...) to steer traffic in case they cause overloads
 - > 1 pool of general caches remains for all other repos (ca-proxy.cern.ch)
 - > All caches updated to frontier-squid 4 series





Traffic Served by Dedicated Caches

- One year of dedicated caches
 - > 5 sub-pools 3 VMs per pool
 - Different AZs, ToR switches, routes, …
 - > ~380 GB cache space per pool
- No cache trashing // overloads
- Cache efficiency is very high
 >90% both request- and byte-wise

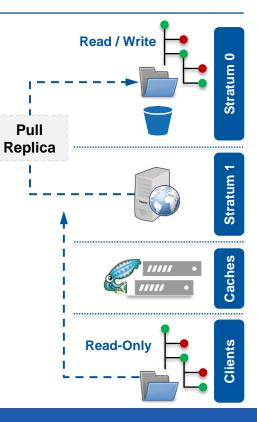






Pass-Through Repositories

- Typically, clients read from Stratum 1 (through caches)
 - A (very small) replication delay exists between Stratum 0 and 1
 - Stratum 1 might lag behind when garbage collecting





Pass-Through Repositories

Read / Write Typically, clients read from Stratum 1 (through caches) A (very small) replication delay exists between Stratum 0 and 1 Stratum Stratum 1 might lag behind when garbage collecting S3 enables to read directly from Stratum 0 storage Stratum No replication delay Garbage collection is not blocking for reads Relevant for lhcbdev.cern.ch **Read directly from** Caches Stratum 0 Nightly releases repository - High churn rate storage Regularly (and heavily) garbage collected GC on the Stratum 1 might inhibit replication for too long Read-Only Clients



 \geq

 \triangleright

Conclusions and Future Outlook



CVMFS Workshop 2021

Conclusions

- CVMFS at CERN evolved with new infrastructure and components
 - Stratum 0 storage fully based on S3
 - > Dedicated caches for major repositories
 - CVMFS Gateway entered production for high-performance use case

- Improved service for repository owners
 - Simplified management of the infrastructure
 - Faster publication with parallel transactions and Gateway
 - > More resilient content distribution to clients



Future Outlook

- 1. Replication and Garbage Collection on Stratum 1
 - > Stratum 1 might be unable to snapshot (for too long) when garbage collecting
 - > Pass-through or avoid GC and regularly make new snapshots from scratch
- 2. Distribution of container images
 - > Could generate a relevant amount of traffic on the infrastructure
 - > Deployment of dedicated caches is an option
 - > User uptake unclear at the moment
- 3. Bucket index sharding on S3
 - Improvements coming from upstream with new releases
 - > Manual interventions (and downtime) are very infrequent





Thank you!

Questions? || Comments?

Enrico Bocchi enrico.bocchi@cern.ch





Backup



CVMFS Workshop 2021

CVMFS Main Content Types

1. Production Software

- Most mature use case
- E.g., /cvmfs/atlas.cern.ch
- 2. Auxiliary Datasets
 - Benefits from internal versioning
 - E.g., /cvmfs/alice-condb.cern.ch

3. Integration Builds

- > High churn, requires regular garbage collection
- E.g., /cvmfs/lhcbdev.cern.ch
- 4. Container Layers Ingestion
 - Benefit from de-duplication and on-demand caching
 - unpacked.cern.ch



CVMFS for Container Layers Distribution

- Server: Ingestion via DUCC
 - > Publishes container images in their extracted form on CVMFS
 - > Generates and uploads the *Thin Image* on Docker registries



- Client: Container Runtime Integration
 - > No need to download and extract images locally
 - > Native support for Singularity and runc (flat runtime)
 - *Graph Driver* for Docker, containerd/k8s, Podman (layered runtime)





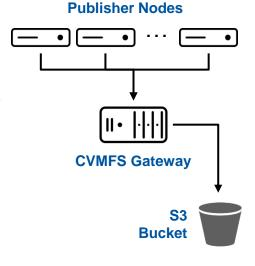
CVMFS Gateway



CVMFS Workshop 2021

CVMFS Gateway

- Stateful component allowing for concurrent publications
 - Issues time-limited leases for specific sub-paths
 - Provides API to coordinate across publishers
- Exclusive write access to S3 storage
 - Publishers ship object packs to Gateway
 - Gateway commits changes to storage and updates repo manifest
- Operational limitations
 - GC from Gateway only
 - → Progress reporting implemented
 - Warnings on catalog sizes trigger publication errors
 - → Enable autocatalogs





CVMFS Gateway

- Running in production since January 2019
 - Traditional repository for software publication
 - Multi-tenant repository with RW access to different subpaths
- Q4 2020 deployed for high-performance use case
 - Publication of nightly builds
 - Reduced time to publish all builds (and/or publish more builds)
- To what extent Gateway allows linear scalability?
 - Production deployment with few publishers looks very promising
 - Large scale tests not performed (yet)



