Measurement of Beam Polarization with Tau Polarimetry for a Potential SuperKEKB Upgrade

With preliminary results from BaBar

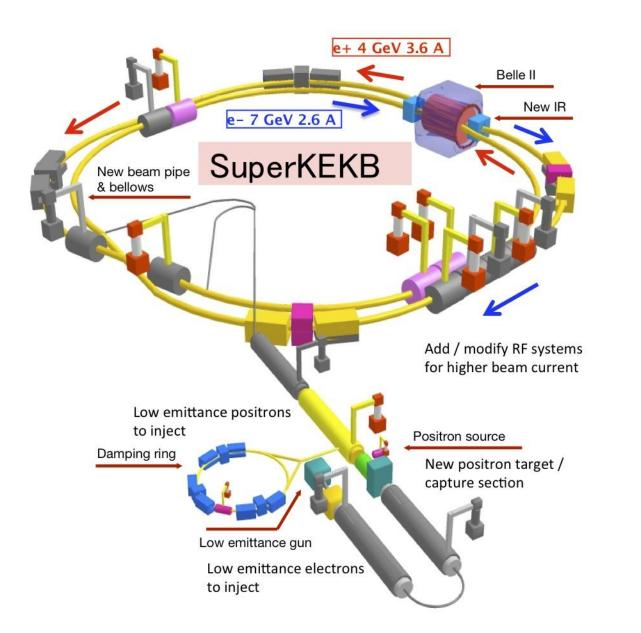
Caleb Miller CAP 2021

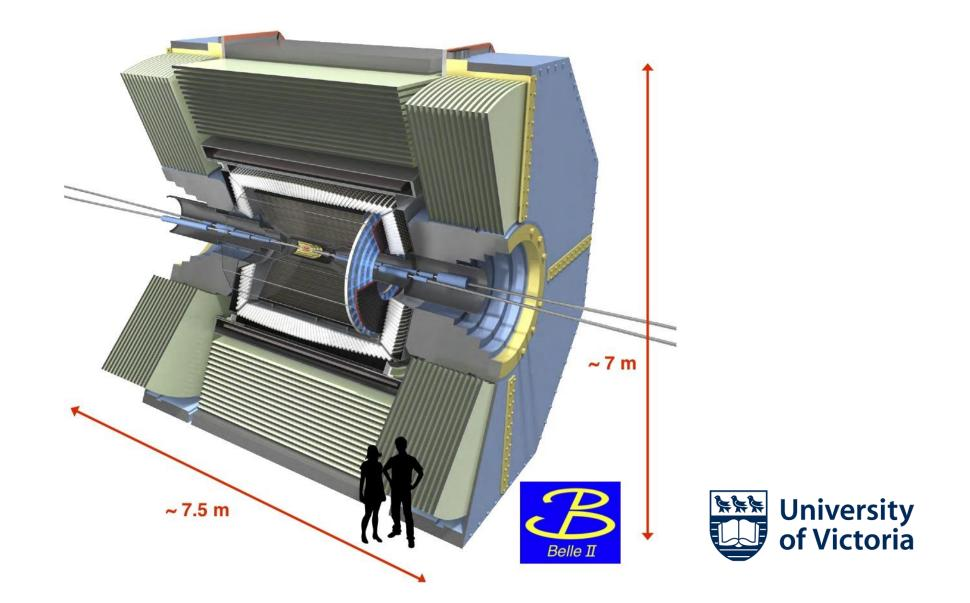
June 7, 2021



SuperKEKB and Belle II

- SuperKEKB and Belle II operate as a B-Factory, e⁺e⁻ collisions at 10.577 GeV
- SuperKEKB is designed to deliver a record luminosity of 8x10³⁵ cm⁻²s⁻¹
- Belle II physics results will be presented on Wednesday(W1-10) by Dr. Ewan Hill





at 10.577 GeV ³⁵ cm⁻²s⁻¹ 0) by Dr. Ewan Hill

Beam Polarization Motivation

- Beam polarization is being considered as a future upgrade to SuperKEKB
- A polarized electron beam would allow Belle II to make many precise measurements of electroweak parameters. Including A_{LR} for e,μ,τ,c,b

$$A_{LR} = \frac{\sigma_L - \sigma_R}{\sigma_L + \sigma_R} = \frac{4}{\sqrt{2}} \left(\frac{G_f S}{4\pi\alpha Q_f} \right) g_A^e g_V^f (P) \propto T$$

SuperKEKB precise measurements of electro-

 $\Gamma_3^f - 2Q_f \sin^2 \theta_W$

bars show expected sensitivity of future experiments

Belle expects: $\sigma(\sin_2\theta_W) \approx 0.0002$ (40 ab⁻¹)



Beam Polarization Requirements

- Multiple hardware projects underway in preparation for polarization
- Circularly polarized laser source for produce polarized electrons
 - Being worked on by our Japanese collaborators
- A Compton polarimeter for instantaneous beam polarization measurements
 - Collaborators in Manitoba and France
 - Complimentary to this measurement technique
- Beam rotators to preserve the beam during transport
 - Collaborators in Novosibirsk, USA, UVic, TRIUMF
 - See Yuhao Peng's talk in 20 min

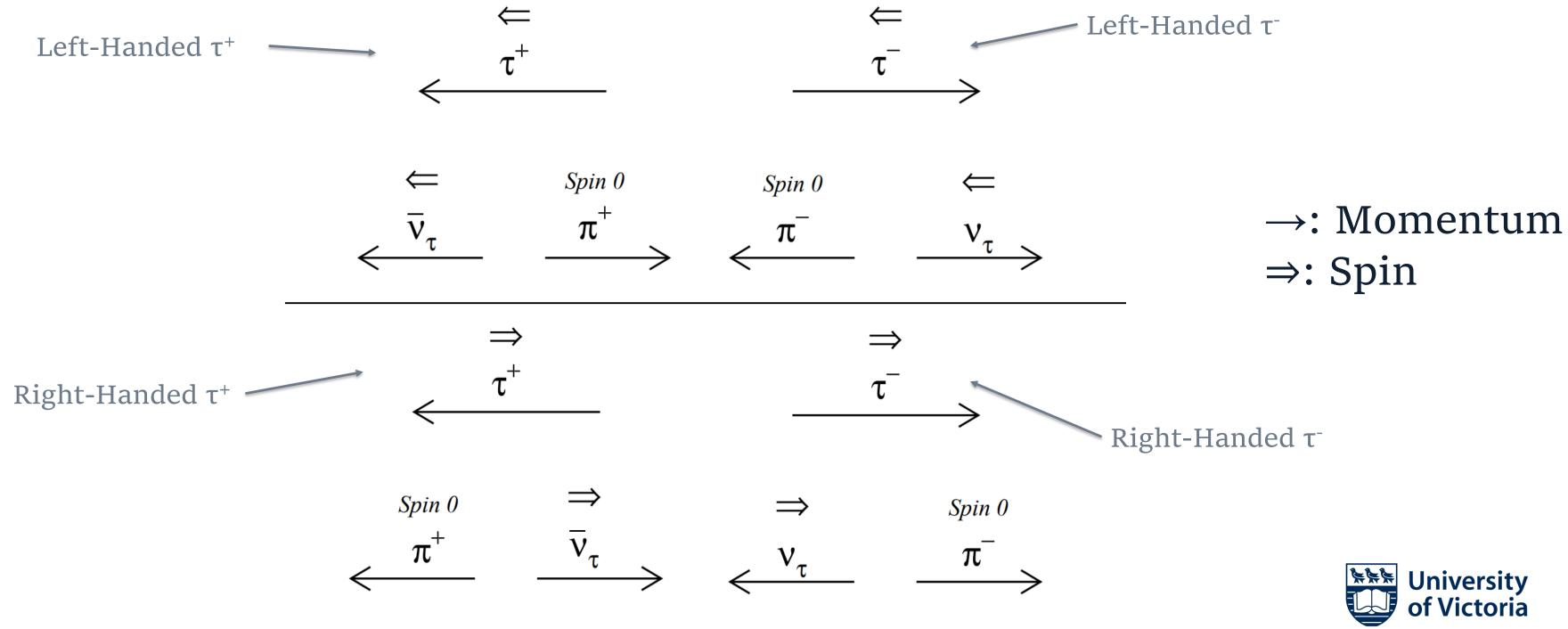
In order to make the precision physics measurements the average polarization in the data must be known

We use Tau Polarimetry to measure the polarization from the data



Polarization Sensitivity in Tau Decays

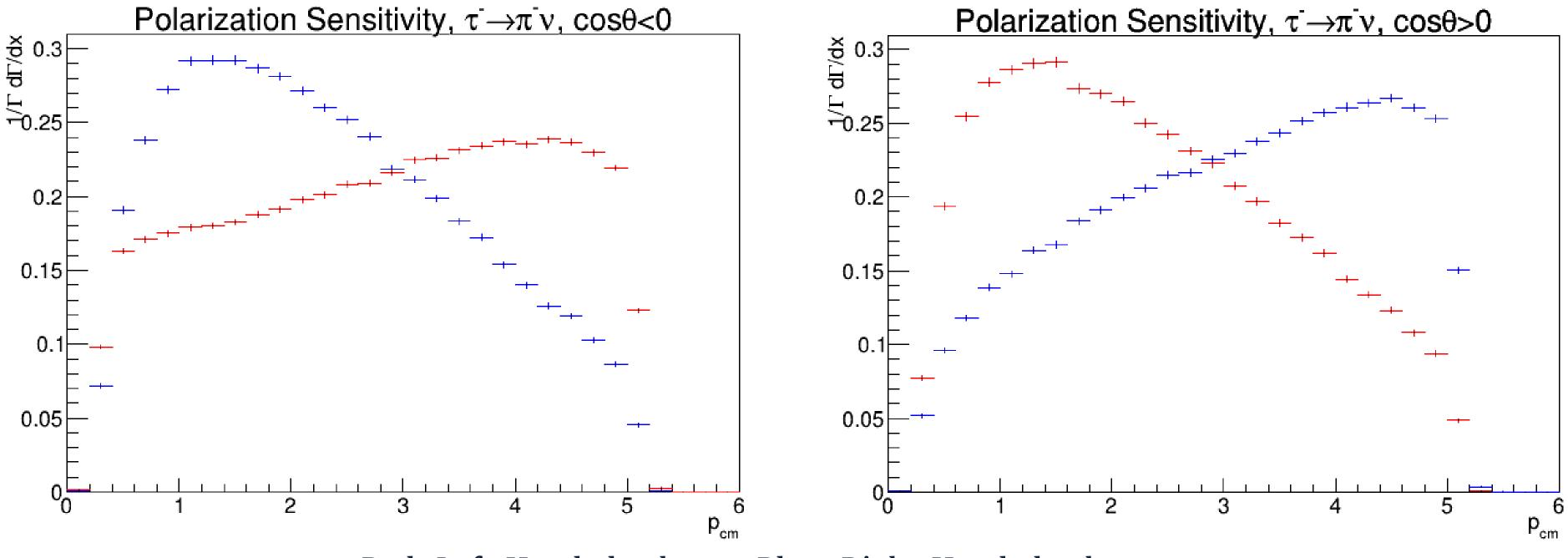
The kinematics of the $\tau \rightarrow \pi v$ provide a powerful insight into the polarization





Pion Momentum, Polarization Sensitivity

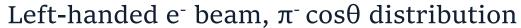
- Polarization sensitivity is mirrored between the forward and backward region of the detector
- Theta is defined as the angle between the pion and the electron beam direction

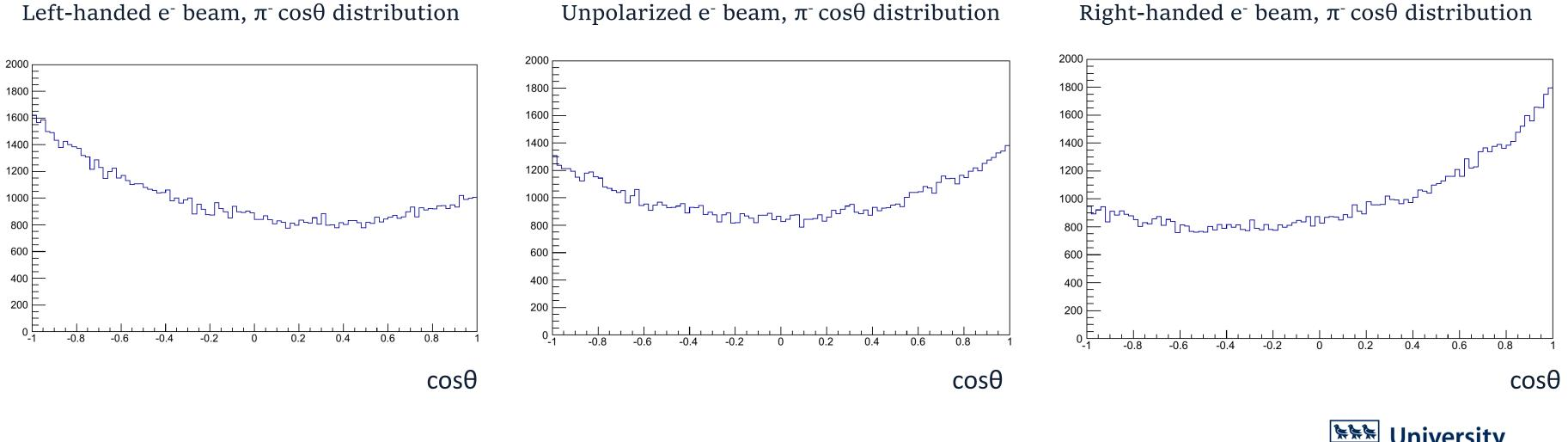


Red: Left-Handed e⁻ beam, Blue: Right-Handed e⁻ beam

Pion Angular Distribution, Polarization Sensitivity

Using momentum and $\cos\theta$ gives together improves sensitivity



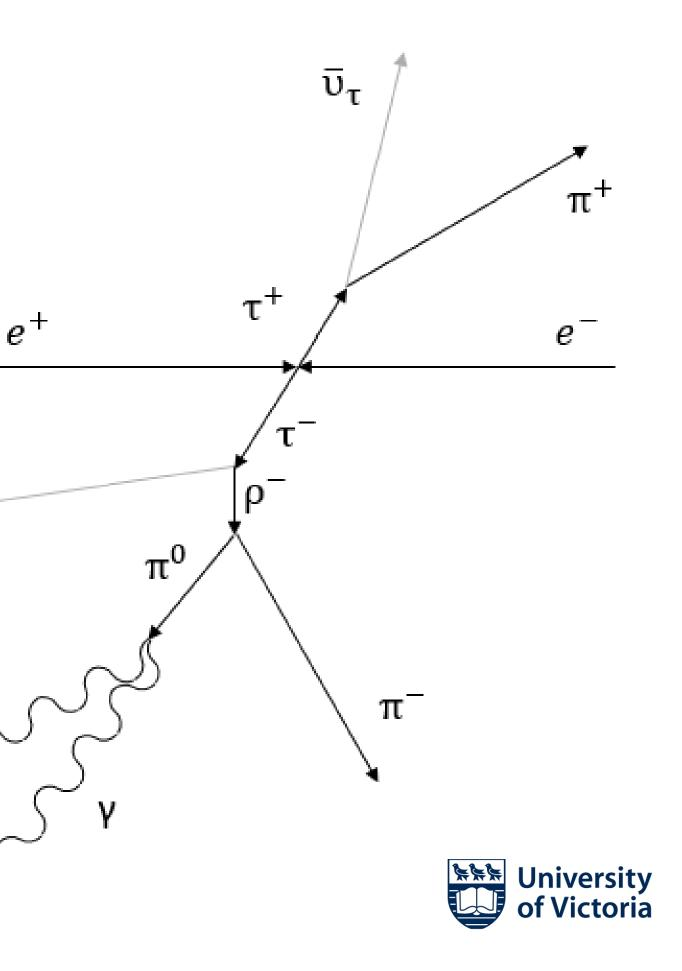


Unpolarized e⁻ beam, $\pi^- \cos\theta$ distribution



Event Selection

- As Belle II is just now collecting significant data, We used the well understood BaBar data to develop this technique
 - BaBar is a predecessor to Belle II
 - Similar detector design
 - Full BaBar dataset is 513.7 fb⁻¹
 - Using a 32.28 fb⁻¹ subset as a study sample
- We tag tau events by $\tau^{\pm} \rightarrow \pi^{\pm} \pi^{o} \nu$
- Our signal is $\tau^{\pm} \rightarrow \pi^{\pm} v$ events
- We are able to achieve a 98% pure tau sample
- 60% are the desired $\tau^{\pm} \rightarrow \pi^{\pm} \nu$ decays
- All tau decays have some polarization sensitivity
- We fit all tau modes in our selection simultaneously



υτ

Polarization Fit

- We employ the Barlow&Beeston¹ template fit methodology
- MC and data is binned in 2D histograms of momentum vs $\cos\theta$
- Polarized tau MC was generated to be able to measure the polarization
- The unpolarized MC is split into 3 statistically independent sets to make 3 data-like samples
- The data (or data-like MC) is fit as a linear combination of the templates

$$D = a_{l}L + a_{r}R + a_{b}B + a_{m}M + a_{u}U$$
$$\sum_{l} a_{l} \equiv 1$$
$$\langle P \rangle \equiv a_{l} - a_{r}$$

L=Left Polarized Tau MC, R=Right Polarized Tau MC, B=Bhabha(e⁺e⁻),M=µµ, U=uds, C=cc

¹R. Barlow, C. Beeston; Computer Physics Communications, Volume 77, Issue 2, 1993, Pages 219-228, https://doi.org/10.1016/0010-4655(93)90005-W

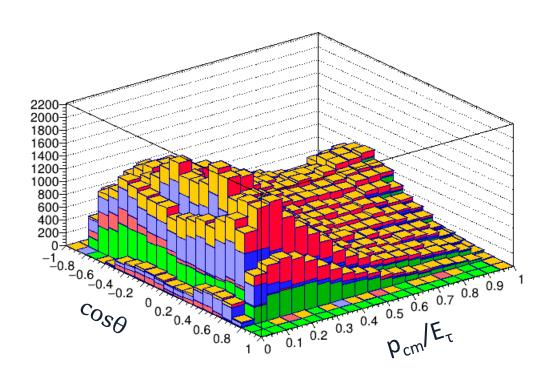
 $+a_{c}C$



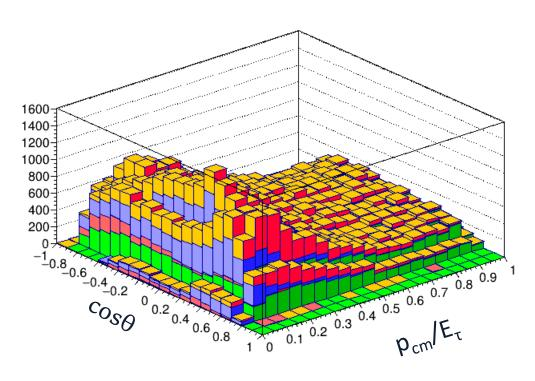
Template Example

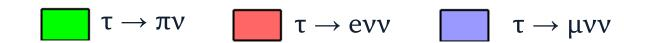
• Templates for the tau MC

Left-handed e⁻ beam, π^- distribution

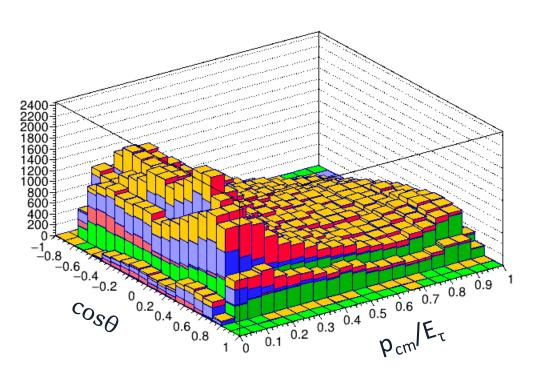


Unpolarized e⁻ beam, π^- distribution





Right-handed e^{-} beam, π^{-} distribution



 $\tau \to else$



Fit Results and Systematic Uncertainties

		Positive Charge	Negative C	harge	Com	
	MC 1	-0.0064 ± 0.0156	0.0093±0	.0158	0	
	MC 2	-0.0018 ± 0.0156	-0.0369±0	.0158	-0	
	MC 3	$-0.0038 {\pm} 0.0155$	0.0036 ± 0	.0157	-0	
	Data	$0.0258{\pm}0.0164$	-0.0027±0	.0167	0	
BaBar beam polarization fit, 32.28 fb ⁻¹ stu					udy sar	
		Study		Systematic		
		Muon PID	Muon PID		0.0030	
		Neutral Clus	Neutral Clusters		0.0024	
		Momentum	Momentum Resolution		0.0015	
		Electron PID		0.0012		
		BGFTau		0.0009		
		Other	Other		0.0007	
		Total	Total		0.0045	
				1		

Summary of dominant systematic uncertainties

nbined Average 0.0013 ± 0.0111 0.0191 ± 0.0111 0.0002 ± 0.0110 0.0118 ± 0.0117

mple





Conclusions

- Identified dominant systematic uncertainties for this measurement technique
- Measured the beam polarization in the BaBar study data to be:

 $\langle P \rangle = 0.012 \pm 0.012_{\text{stat}} \pm 0.0045_{\text{sys}}$

- With full BaBar dataset we expect the statistical uncertainty to drop to 0.0029
- Currently working through the BaBar approval process to analyze the full dataset
- We have begun implementing this measurement technique at Belle II
- Carrying out feasibility studies for Tau Polarimetry at the ILC



Backup Slides





Absolute Polarization Sensitivity

By mixing the polarized tau MC together, data-like samples with any beam polarization can be created and measured

